Technical sheet:

220 TJ ST5



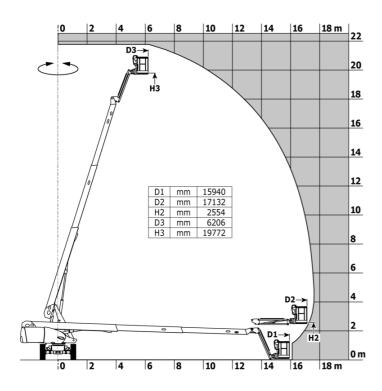


22013 ST5 Created on September 13		l on September 13, 2025 at 11:40 AM U
Capacities		Metric
Working height	h21	21.77 m
Platform height	h7	19.77 m
Maximum outreach		17.63 m
Pendular arm rotation (top / bottom)		+69 ° / -66 °
Platform capacity	0	230 kg
Furret rotation	,	360 °
Platform rotation (right / left)		90 ° / 90 °
Number of people (indoor / outdoor)		2/2
Weight and dimensions		2,2
Platform weight*		12000 kg
Platform dimensions (length x width)	lp / ep	2.10 m x 0.76 m
Floor height (access)	h20	0.39 m
Overall length	I1	9.81 m
Overall width	b1	2.48 m
Overall height	h17	2.46 m
•	19	7.29 m
Overall length (stowed)		
Overall height (stowed)	h18 ***	2.72 m
lib length	113	2 m
Counterweight offset (turret at 90Ű)	a7	1.35 m
external turning radius	Wa3	6.19 m
Ground clearance at centre of wheelbase	m2	0.44 m
Wheelbase	у	2.80 m
Performances		
Drive speed - stowed		4.40 km/h
Orive speed - raised		1 km/h
Gradeability		40 %
Permissible leveling		4 °
Mheels Control of the		
Fires type		Solid Tires Cured-On
Standard tires		40 x 14 in / 1025 x 365 mm
rive wheels (front / rear)		2/2
Steering wheels (front / rear)		2 / 0
Braking wheels (front / rear)		0 / 2
Engine/Battery		
Engine brand / model		Yanmar - 3TNV88C
Engine norm		Stage V
.C. Engine power rating / Power		37 Hp / 27.50 kW
Miscellaneous		
Ground Pressure		18.20 dan/cm2
lydraulic Pressure		340 bar
lydraulic tank capacity		94 I
uel tank		76 I
Sound pressure level (platform work station) (LpA)		82 dB
Daily consumption **		5.48 I
Standards compliance		
This machine is in compliance with:		European directives: 2006/42/EC- Machinery (revised EN280-1:2022) - 2004/108/EC (EMC) - EN according to EN 12895 / 2015 +A1 / 2019

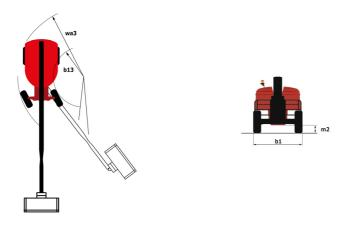
^{*}Varies according to options and standards of the country to which the machine is delivered

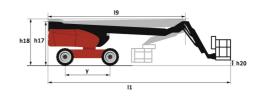
220 TJ ST5 - Load chart

Load Chart for MEWP Metric



220 TJ ST5 - Dimensional drawing





Equipment

Standard

230V Predisposition

4 simultaneous movements

4 wheel drive

Audible alarm and illuminated indicator lamp (leveling, overload, lowering)

Backup electrical pump

Connected machine

Continuous turret rotation

Dead man pedal

Differential locking on rear axle

Easy fast slinging system

Electronic platform compensation

Emergency stop button in platform and on frame

Engine compartment with key lock

Engine mounted on sliding platform

Engine with DPF (Diesel Particulate Filter)

Front axle with limited slip

Fuel gauge with low level indicator

Fully galvanized basket with removable floor - Width: 2100 mm (6 ft. 11 in.)

Hour meter

Hydraulic oil heater

Integrated diagnostic assistance

LED rotating beacon

LS pump

Large color screen on turret

Leveling unlocking

Oscillating front axle

Proportional controls

Secondary Protection System (SPS)

Stop & Go system

Turret orientation information

Yellow and black safety stickers on moving parts

Optional

110 or 230V plug with differential circuit breaker

Audio warning on all motion

Audio warning on translation

Battery blanket

Battery cut-off

Biodegradable hydraulic oil - Grade 32

Earthing and shortcircuiting pre-fitting (Bolted ball)

Easy Link - With access control keypad

Easy link with remote lock

Engine Block Heater

External pneumatic supply source

Galvanized basket with side swing gate - Width: 2100 mm (6 ft. 11 in.)

Hydraulic oil for cold temperature

Hydraulic oil heater

Key lock on fuel tank

LED amber strobe light on the basket

LED work light - On basket

Non marking solid tyres

On-board generator (3,5 or 5 kW)

Packing for containerization

Personalized paintwork

Rail protection

Reflective stripes

Remote control for transport

Safety kit - Harness + helmet

Safety valve

Screen protection on the lower box control

Starter battery charger and engine pre-heater with common outlet

Water predisposition

Working light





Head Office

B.P. 249 - 430 rue de l'Aubinière 44150 Ancenis Cedex - France Tel: +33 (0)2 40 09 10 11 - Fax: +33 (0)2 40 09 10 97 www.manitou.com



This publication provides a description of the configuration versions and options for Manitou products, which may differ for equipment. The equipment presented in this brochure may be part of a series, as an option, or it may not be available, depending on the versions. Manitou reserves the right, at any time and without notice, to amend the specifications described and represented. The specifications provided do not bind the manufacturer. For more details, please contact your Manitou agent. This is not a contractually binding document. The presentation of the products is not contractually binding. List of specifications non-exhaustive. The logos as well as the visual identity of the company are owned by Manitou and cannot be used without authorisation. All rights reserved. The photos and diagrams contained in this brochure are only provided for consultation and information purposes.

MANITOU BF SA - Limited company with board of directors - Share capital: 39,668,399 euros - 857 802 508 RCS Nantes