Technical sheet :

160 ATJ 4WS ST5 RC





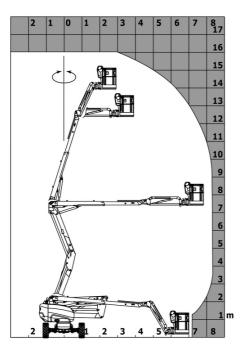
160 АТЈ 4WS ST5 RC Created on July 27, 2025 at 12:33 AM UTC

		12.007.000
Capacities	Metric	
Working height	h21 16.02 m	
Platform height	h7 14.02 m	
Maximum outreach	8.30 m	
Overhang	7.40 m	
Pendular arm rotation (bottom)	+59.50 °	
Platform capacity	Q 230 kg	
Turret rotation	360 °	
Platform rotation (right / left)	90 ° / 90 °	
Number of people (indoor / outdoor)	2/2	
Weight and dimensions		
Platform weight*	6118 kg	
Platform dimensions (length x width)	lp / ep 1.80 m x 0.80 m	
Floor height (access)	h20 0.40 m	
Overall length	l1 6.68 m	
Overall width	b1 2.38 m	
Overall height	h17 2.37 m	
Overall length (stowed)	l9 4.44 m	
Overall height (stowed)	h18 *** 2.63 m	
Counterweight offset (turret at 90°)	a7 0.19 m	
External turning radius	Wa3 3.63 m	
Ground clearance at centre of wheelbase	m2 0.36 m	
Wheelbase	y 2.20 m	
Performances	y 2.20 m	
Drive speed - stowed	5 km/h	
Drive speed - raised	1 km/h	
Gradeability	45 %	
•	45 % 5 °	
Permissible leveling Wheels	5	
Tires type	Foam-filled	
Drive wheels (front / rear)	2/2	
· · ·	2/2	
Steering wheels (front / rear)		
Braking wheels (front / rear)	0 / 2	
Engine/Battery		5
Engine brand / model	Kubota - D1105-E4	
Engine norm	Interim Tier 4, Stage IIIA,	
I.C. Engine power rating / Power	24.50 Hp / 18.50 k	W
Miscellaneous		
Ground Pressure	11.60 dan/cm2	
Hydraulic Pressure	340 bar	
Hydraulic tank capacity	54.20	
Fuel tank	52 1	
Noise to environment (LwA)	< 105 dB	
Daily consumption **	4.51	
Standards compliance		
This machine is in compliance with:	European directives: 2006/42/E (revised EN280-1:2022) - 2004/1 2006/95/EC (Low volt	08/EC (EMC) -

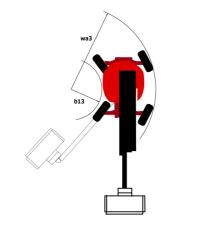
*Varies according to options and standards of the country to which the machine is delivered ** According to "REDUCE cycle" $\,$

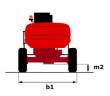
160 ATJ 4WS ST5 RC - Load chart

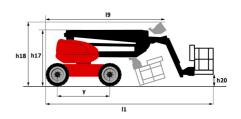
Load Chart for MEWP Metric



160 ATJ 4WS ST5 RC - Dimensional drawing







Equipment

Standard	
220V predisposition in the platform	
4 simultaneous movements	
4 wheel drive	
4 wheel steer with crab mode	
Audible alarm and illuminated indicator lamp (leveling, overload, lowering)	
Backup electrical pump	
Basket 1,800 mm	
CAN bus technology	
Continuous turret rotation	
Dead man pedal	
Differential locking on rear axle	
Easy Link with 2 year Service	
Emergency stop button in platform and on frame	
Engine compartment with key lock	
Front axle with limited slip	
Fuel gauge with low level indicator	
Fully galvanized basket with removable floor - Width: 2100 mm (6 ft. 11 in.)	
Hom in the platform	
Hour meter	
Integrated diagnostic assistance	
Leveling unlocking	
Load sensing pump	
Oscillating front axle	
Secondary Protection System (SPS)	
Steer and rotate	
Stop & Go system	

Optional
Battery charger
Battery cut-off
Biodegradable hydraulic oil - Grade 32
Coded anti-start
Cold weather protection oil
Fully galvanized basket 1800mm / 5'11" with lateral door
Galvanized basket 2,100 mm
Galvanized basket with side swing gate - Width: 2100 mm (6 ft. 11 in.)
High capacity starting battery
Lockable fuel cap
Non-marking tyres
On-board generator (3,5 or 5 kW)
Personalized paintwork
Safety kit - Harness + helmet
Socket 230 V + differential circuit breaker
Spark arresting muffer
Tires - 910x370 mm (36x15 in.) - D610 - Foam filled
Water heater
Water predisposition



Head Office B.P. 249 - 430 rue de l'Aubinière 44150 Ancenis Cedex - France Tel: +33 (0)2 40 09 10 11 - Fax: +33 (0)2 40 09 10 97 www.manitou.com



This publication provides a description of the configuration versions and options for Manitou products, which may differ for equipment. The equipment presented in this brochure may be part of a series, as an option, or it may not be available, depending on the versions. Manitou reserves the right, at any time and without notice, to amend the specifications described and represented. The specifications provided do not bind the manufacturer. For more details, please contact your Manitou agent. This is not a contractually binding document. The presentation of the products is not contractually binding. List of specifications non-exhaustive. The logos as well as the visual identity of the company are owned by Manitou and cannot be used without authorisation. All rights reserved. The photos and diagrams contained in this brochure are only provided for consultation and information purposes.

MANITOU BF SA - Limited company with board of directors - Share capital: 39,668,399 euros - 857 802 508 RCS Nantes