Technical sheet :









	- <u> </u>
Capacities	
Working height	h21
Working height maximum (indoor)	h21
Working height maximum (outdoor)	h21'
Platform height maximum (indoor)	h7
Platform height maximum (outdoor)	h7'
Platform capacity	Q
Max. capacity on the extension deck	
Number of people (indoor / outdoor)	
Weight and dimensions	
Platform weight*	
Platform dimensions (length x width)	lp / ep
Platform dimensions with extension (length x width)	
Floor height (access)	h20
Overall length	11
Overall width	b1
Overall height	h17
Overall height (stowed)	h18 ***
Deck opening length	dp
Overall length with platform extension	115
Outside turning radius - platform	Wa2
Internal turning radius	
Ground clearance with pothole guards deployed	m6
Ground clearance with pothole guards folded	m2
Wheelbase	у
Performances	
Drive speed - stowed	
Drive speed - raised	
Raise speed (laden) / Lower speed (laden)	
Gradeability	
Indoor and outdoor max Tilt Rating (Fore and Aft / Side-to-Side)	
Wheels	
Tires type	
Standard tires	
Drive wheels (front / rear)	
Steering wheels (front / rear)	
Braking wheels (front / rear)	
Service brake	
Engine/Battery	
Battery technology	
Number of batteries / Battery nominal voltage / Battery capacity	
Battery energy	
On-board charger (V / A)	
Miscellaneous	
Number of cycles with STD Battery (HIRD)	
Hydraulic Pressure	
Hydraulic tank capacity	
Sound pressure level (platform work station) (LpA)	
Vibration on hands/arms	
Standards compliance	
This machine is in compliance with:	(revi

SE 0808	Created on September 9, 2025 at 7:01 PM UTC
	Metric
h21	7.80 m
h21	7.80 m
h21'	7.80 m
h7	5.80 m
h7'	5.80 m
Q	230 kg
	115 kg
	2 / 1
	1500 hr
In / on	1500 kg
lp / ep	1.64 m x 0.75 m 2.54 m x 0.75 m
h20	1.02 m
1120	1.82 m
b1	0.81 m
h17	2.17 m
h18 ***	1.99 m
dp	0.90 m
I15	2.76 m
Wa2	1.73 m
	0 m
m6	0.01 m
m2	0.05 m
у	1.40 m
	4.50 km/h
	0.80 km/h
	17 s / 18 s 25 %
	3.50 ° / 1.50 °
	3.30 / 1.30
	Non marking
	12 x 4 in / 305 x 106 mm
	2 / 0
	2 / 0
	2 / 0
	Electric
	Semi-traction
	4 / 6 V / 185 Ah
	4.40 kW/h
	24 V / 30 A
	146
	250 bar
	121
	66.60 dB
	< 0.50 m/s <sup>2</sup>
	European directives: 2006/42/EC- Machinery (revised EN280-1:2022) - 2004/108/EC (EMC) - EMC according to EN 12895 / 2015 +A1 / 2019

This machine is in compliance with:

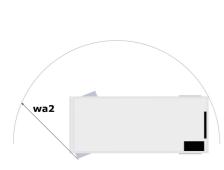
I

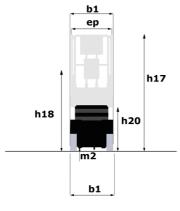
\*Varies according to options and standards of the country to which the machine is delivered  $^{\star\star\star}$  With folded guardrail

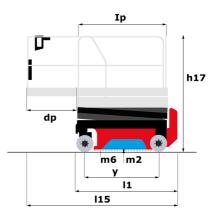
### SE 0808 - Load chart

#### Load Chart for MEWP Metric 0 m h21 . h7 A h20 0 m 0 m . 0 m

## SE 0808 - Dimensional drawing







# Equipment

#### Standard

2 swing out component trays (hydraulic/electric) Audible alarm and illuminated indicator lamp (leveling, overload, lowering) Battery - 24V - 185Ah - semi-traction Battery charge indicator lamp CAN bus technology Colour screen with integrated diagnostics Descent alarm Easy Link with 2 year Service Electrical front wheel brake Emergency stop button in platform and on frame Folding rails with full height access gate Horn in the platform Hour meter Manual emergency lowering Multi-voltage on-board charger - 24V - 30A - Single-phase Pothole protection with automatic operation Side and rear forklift pockets Sliding basket extension - 90 cm

### Optional

Audio warning on all motion Audio warning on translation Easy Link - With access control keypad Easy link with remote lock Electric plug - 110 or 230V - In the basket - With differential circuit breaker - European type External pneumatic supply source Working light (x1) on basket



Head Office B.P. 249 - 430 rue de l'Aubinière 44150 Ancenis Cedex - France Tel: +33 (0)2 40 09 10 11 - Fax: +33 (0)2 40 09 10 97 www.manitou.com



This publication provides a description of the configuration versions and options for Manitou products, which may differ for equipment. The equipment presented in this brochure may be part of a series, as an option, or it may not be available, depending on the versions. Manitou reserves the right, at any time and without notice, to amend the specifications described and represented. The specifications provided do not bind the manufacturer. For more details, please contact your Manitou agent. This is not a contractually binding document. The presentation of the products is not contractually binding. List of specifications non-exhaustive. The logos as well as the visual identity of the company are owned by Manitou and cannot be used without authorisation. All rights reserved. The photos and diagrams contained in this brochure are only provided for consultation and information purposes.

MANITOU BF SA - Limited company with board of directors - Share capital: 39,668,399 euros - 857 802 508 RCS Nantes