Technical sheet :









Capacities		
Working height	h21	
Working height maximum (indoor)	h21	
Working height maximum (outdoor)	h21'	
Platform height maximum (indoor)	h7	
Platform height maximum (outdoor)	h7'	
Platform capacity	Q	
Max. capacity on the extension deck		
Number of people (indoor / outdoor)		
Weight and dimensions		
Platform weight*		
Platform dimensions (length x width)	lp / ep	
Platform dimensions with extension (length x width)		
Floor height (access)	h20	
Overall length	1	
Overall width	b1	
Overall height	h17	
Overall height (stowed)	h18 ***	
Deck opening length	dp	
Overall length with platform extension	115	
Outside turning radius - platform	Wa2	
Internal turning radius		
Ground clearance with pothole guards deployed	m6	
Ground clearance with pothole guards folded	m2	
Wheelbase	у	
Performances		
Drive speed - stowed		
Drive speed - raised		
Raise speed (laden) / Lower speed (laden)		
Gradeability		
Indoor and outdoor max Tilt Rating (Fore and Aft / Side-to-Side)		
Wheels		
Tires type		
Standard tires		
Drive wheels (front / rear)		
Steering wheels (front / rear)		
Braking wheels (front / rear)		
Service brake		
Engine/Battery		
Battery technology		
Number of batteries / Battery nominal voltage / Battery capacity		
Battery energy		
On-board charger (V / A)		
Miscellaneous		
Hydraulic Pressure		
Hydraulic tank capacity		
Sound pressure level (platform work station) (LpA)		
Vibration on hands/arms		
Standards compliance		
		Europear
This machine is in compliance with:		(revised E

9.99 m
9 m
7.99 m
7 m
230 kg
115 kg
2 / 1
2210 kg
2.20 m x 0.79 m
3.10 m x 0.79 m
1.25 m
2.42 m
0.82 m
2.17 m
1.98 m
0.90 m
3.31 m
2.17 m
0 m
0.02 m
0.08 m
1.75 m
4.50 km/h
0.80 km/h
33 s / 32 s
25 %
3.50 ° / 1.50 °
0.00 / 1.00
Non marking
15 x 5 in / 381 x 125 mm
2 / 0
2/0
2 / 0
Electric

an directives: 2006/42/EC- Machinery I EN280-1:2022) - 2004/108/EC (EMC) -2006/95/EC (Low voltage)

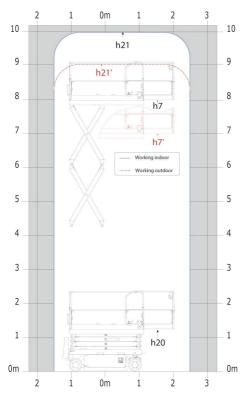
Semi-traction 4 / 6 V / 185 Ah 4.40 kW/h 24 V / 30 A 250 bar 24 I 66.60 dB < 0.50 m/s²

*Varies according to options and standards of the country to which the machine is delivered *** With folded guardrail

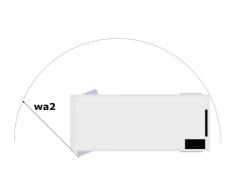
Metric 9.99 m

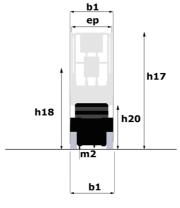
SE 1008 - Load chart

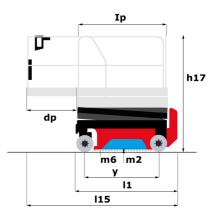
Load Chart for MEWP Metric



SE 1008 - Dimensional drawing







Equipment

Standard

2 swing out component trays (hydraulic/electric) Audible alarm and illuminated indicator lamp (leveling, overload, lowering) Battery - 24V - 185Ah - semi-traction Battery charge indicator lamp CAN bus technology Colour screen with integrated diagnostics Descent alarm Easy Link with 2 year Service Electrical front wheel brake Emergency stop button in platform and on frame Folding rails with full height access gate Horn in the platform Hour meter Management of working height according to working place (indoor/outdoor) Manual emergency lowering Multi-voltage on-board charger - 24V - 30A - Single-phase Pothole protection with automatic operation Side and rear forklift pockets Sliding basket extension - 90 cm

Optional

Audio warning on all motion Audio warning on translation Easy Link - With access control keypad Easy link with remote lock Electric plug - 110 or 230V - In the basket - With differential circuit breaker - European type External pneumatic supply source Working light (x1) on basket



Head Office B.P. 249 - 430 rue de l'Aubinière 44150 Ancenis Cedex - France Tel: +33 (0)2 40 09 10 11 - Fax: +33 (0)2 40 09 10 97 www.manitou.com



This publication provides a description of the configuration versions and options for Manitou products, which may differ for equipment. The equipment presented in this brochure may be part of a series, as an option, or it may not be available, depending on the versions. Manitou reserves the right, at any time and without notice, to amend the specifications described and represented. The specifications provided do not bind the manufacturer. For more details, please contact your Manitou agent. This is not a contractually binding document. The presentation of the products is not contractually binding. List of specifications non-exhaustive. The logos as well as the visual identity of the company are owned by Manitou and cannot be used without authorisation. All rights reserved. The photos and diagrams contained in this brochure are only provided for consultation and information purposes.

MANITOU BF SA - Limited company with board of directors - Share capital: 39,668,399 euros - 857 802 508 RCS Nantes