Technical sheet :









	SE 2632 (1	ealeu off Julie 16, 2023 al 0
Capacities		Imperial
Working height maximum (indoor)	h21	32 ft 9 in
Working height maximum (outdoor)	h21'	29 ft 6 in
Platform height maximum (indoor)	h7	26 ft 3 in
Platform height maximum (outdoor)	h7'	23 ft
Platform capacity	Q	507 lb
Max. capacity on the extension deck		254 lb
Number of people (indoor / outdoor)		2 / 1
Weight and dimensions		
Platform weight*		4872 lb
Platform dimensions (length x width)	lp / ep	7 ft 3 in x 2 ft 7 in
Platform dimensions with extension (length x width)		10 ft 2 in x 2 ft 7 in
Floor height (access)	h20	4 ft 1 in
Overall length	1	7 ft 11 in
Overall width	b1	2 ft 8 in
Overall height	h17	7 ft 1 in
Overall height (stowed)	h18 ***	6 ft 6 in
Deck opening length	dp	2 ft 11 in
Overall length with platform extension	l15	10 ft 10 in
Outside turning radius - platform	Wa2	7 ft 1 in
Internal turning radius	1102	0 in
Ground clearance with pothole guards deployed	m6	1 in
Ground clearance with pothole guards folded	m2	3 in
Wheelbase	v	5 ft 9 in
Performances	y	51(911
Drive speed - stowed		3 mph
Drive speed - raised		0.50 mph
Raise speed (laden) / Lower speed (laden)		33 s / 32 s
Gradeability		25 %
•		3.50 ° / 1.50 °
Indoor and outdoor max Tilt Rating (Fore and Aft / Side-to-Side) Wheels		3:50 7 1:50
		Non-moding
Tires type		Non marking
Standard tires		15 x 5 in / 381 x 125 mm
Drive wheels (front / rear)		2/0
Steering wheels (front / rear)		2/0
Braking wheels (front / rear)		2 / 0
Service brake		Electric
Engine/Battery		
Battery technology		Semi-traction
Number of batteries / Battery nominal voltage / Battery capacity		4 / 6 V / 185 Ah
Battery energy		4.40 kWh
On-board charger (V / A)		24 V / 30 A
Miscellaneous		
Hydraulic Pressure		3626 PSI
Hydraulic tank capacity		6 US gal
Sound pressure level (platform work station) (LpA)		66.60 dB
Vibration on hands/arms		< 0.50 m/s²
Standards compliance		
we have a set of the s		ANSI A92.20-2018 CSA B354.6 ICES

This machine is in compliance with:

#### SE 2632 Created on June 18, 2025 at 6:51 AM UTC

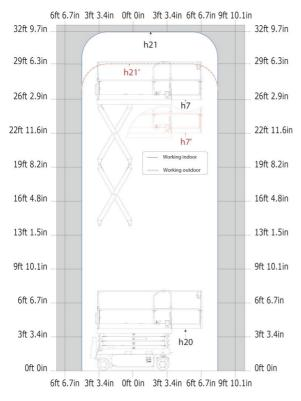
3 mph
0.50 mph
33 s / 32 s
25 %
3.50 ° / 1.50 °
Non marking
15 x 5 in / 381 x 125 mm
2 / 0
2 / 0
2 / 0
Electric
Semi-traction
4 / 6 V / 185 Ah
4.40 kWh
24 V / 30 A
3626 PSI

PSI gal dB m/s²

ANSI A92.20-2018 CSA B354.6 ICES-002-Issue 6 Standard Canadian EMC

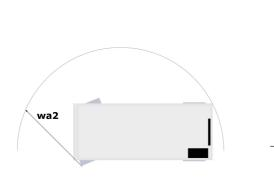
\*Varies according to options and standards of the country to which the machine is delivered \*\*\* With folded guardrail

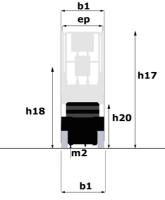
## SE 2632 - Load chart

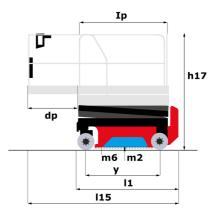


### Load Chart for MEWP (Imperial)

# SE 2632 - Dimensional drawing







# Equipment

#### Standard

110 V American plug with differential circuit breaker 2 swing out component trays (hydraulic/electric) Audible alarm and illuminated indicator lamp (leveling, overload, lowering) Audio warning on all motion Battery - 24V - 185Ah - semi-traction Battery charge indicator lamp CAN bus technology Colour screen with integrated diagnostics Easy Link with 2 year Service Electrical front wheel brake Emergency stop button in platform and on frame Folding rails with full height access gate Horn in the platform Hour meter Management of working height according to working place (indoor/outdoor) Manual emergency lowering Multi-voltage on-board charger - 24V - 30A - Single-phase Pothole protection with automatic operation Side and rear forklift pockets Sliding basket extension - 90 cm

#### Optional

Easy Link - With access control keypad
Easy link with remote lock
External pneumatic supply source
Fixed anti-shearing protection
Working light (x1) on basket



Head Office B.P. 249 - 430 rue de l'Aubinière 44150 Ancenis Cedex - France Tel: +33 (0)2 40 09 10 11 - Fax: +33 (0)2 40 09 10 97 www.manitou.com



This publication provides a description of the configuration versions and options for Manitou products, which may differ for equipment. The equipment presented in this brochure may be part of a series, as an option, or it may not be available, depending on the versions. Manitou reserves the right, at any time and without notice, to amend the specifications described and represented. The specifications provided do not bind the manufacturer. For more details, please contact your Manitou agent. This is not a contractually binding document. The presentation of the products is not contractually binding. List of specifications non-exhaustive. The logos as well as the visual identity of the company are owned by Manitou and cannot be used without authorisation. All rights reserved. The photos and diagrams contained in this brochure are only provided for consultation and information purposes.

MANITOU BF SA - Limited company with board of directors - Share capital: 39,668,399 euros - 857 802 508 RCS Nantes