GBL-X 920 GBL-X



GEHL.

	GBL-X 920 Credieu	on May 18, 2024 at 9:08:05 PM UT
Capacities		Metric
Wheelbase 2 wheels drive		2185 mm
Wheelbase 4 wheels drive		2130 mm
Weight and dimensions		
Unladen weight		7620 kg
Unladen weight with 4 WD		7620 kg
Unladen weight with 4 WD 7 in 1		7908 kg
Overall length	l1	7330 mm
Overall width	b1	2330 mm
Overall width with stabilizers extended - Center mount only		3910 mm
Cabin height	h6	2830 mm
Height of cab with air conditioning (option)	h6**	2860 mm
Overall height	h17	3790 mm
External turning radius over tyres (braked)	Wa1	3850 mm
External turning radius over tyres (braked)	Wa1	4200 mm
External turning radius over tyres (umbraked)  External turning radius over bucket (braked)	Wa5	5550 mm
-		
External turning radius over bucket (unbraked)	Wa5	5700 mm
Standard tires front / rear		12.5 x 18 - 12 PR / 16.9 x 28-12PR
Optional tyre (front / rear)	-2	9 x 16 - 16 PR / 14 x 25 - 20 PR
Reach at travelling	c2	2098 mm
Rear axle center to slew center	c3	1293 mm
Angle of Approach	a3	66 °
Ground clearance	m4	280 mm
Performances		
Travel speed forward 1st / 2nd		5.40 km/h / 8.60 km/h
Travel speed forward 3rd / 4th		19.90 km/h / 40 km/h
Engine		
Engine brand		Perkins
Engine model		1104C 44T Turbo Charged Water Cooled Tier-II
Max. capacity		4.40 l
Gross Power / Power		92 Hp @ 2200 rpm
Max. torque		395 Nm
Battery voltage / capacity		12 V / 75 Ah
Transmission		
Transmission brand		Carraro
Number of gears (forward / reverse)		4 / 4
Torque converter stall ratio		3.01:1
Service brake		Wet disc brakes
Hydraulics		
Hydraulic flow		142 l/min
Main relief pressure		225 bar
Tank capacities		
Hydraulic oil		90 l
Liquid cooling tank volume		16 l
Fueltank		145 L
Transmission oil		17.50 l
Engine oil		9.10 l
Oil rear axle		17.50 l
Bucket		
Width backhoe bucket		722 mm
Loader standard capacity		1 m <sup>3</sup>
Miscellaneous		· · · · · · · · · · · · · · · · · · ·
Power steering		Yes
Front steering  Front steer axle of oscillation		2 °
		20°
Front steer axle of oscillation 2WD		
Front steer axle of oscillation 4WD		16 °
Steering wheels (front / rear)		2 / 2

## **Performance backhoe**

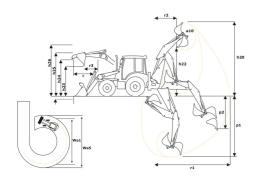
	Standard dipper	Extendin	Extending dipper	
	Standard dipper	Retracted	Extended	
p1 - Max dig depth (mm)	4741	-	5815	
r1 - Max reach ground level to slew center (mm)	5730	-	7019	
r2 - Max loading reach (mm)	1996	-	4849	
Max operating height (mm)	5626	-	6637	
Max loading height (mm)	3871	-	4849	
p2 - Max straight wall dig depth (mm)	2602	-	3991	
a10 - Max bucket rotation (°)	194	-	194	
Total side shift (mm)	1198	-	1198	
Dipper tearout (kgF)	4336	-	2644	
Bucket tearout (kgF)	5810	-	5219	
Hydraulic lift capacity (kg)	1460	-	812	

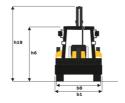
## **Performance loader**

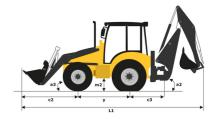
Max dump angle (°)
h26 - Max operating height (loader version) (mm)
h23 - Max dump height at 45° (mm)
h24 - Max loadover height (mm)
h25 - Max hinge pin height (mm)
r3 - Max reach at full height 45° (mm)
p3 - Below ground dig depth (mm)
a13 - Rollback at ground (°)
Shovel breakout (kgf)
Arms breakout (kgF)
Lifting capacity at full height (kg)

Standard shovel
51
4230
2780
3310
3570
710
156
45
5229
5312
3819

## GBL-X 920 - Dimensional drawing











Siège Social P.O. Box 179 - One Gehl Way - West Bend, WI, USA 53095 Tel: (262) 334-9461 - Fax: (262) 338-7517 www.gehl.com



This brochure describes versions and configuration options for Gehl products which may be fitted with different equipment. The equipment described in this brochure may be standard, optional or not available depending on version. Gehl reserves the right to change the specifications shown and described at any time and without prior warning. The manufacturer is not liable for the specifications given. For more information, contact your Gehl dealer. Non-contractual document. Product descriptions may differ from actual products. List of specifications is not comprehensive. The logos and visual identity of the company are the property of Gehl and may not be used without authorization. All rights reserved. The photos and diagrams contained in this brochure are provided for information only.

MANITOU EQUIPMENT AMERICAS, LLC - Limited company with board of directors - Share capital: 39,668,399 euros - 857 802 508 RCS West Bend