Technical sheet :

MBL-X 920 92P ST2

Manitou is committed to bringing value to its backhoe loaders by incorporating advanced and robust features for multi-application capabilities. MBL X 920 is powered by Tier -II/III engine. The structure of MBL X 920 is durable and designed for intensive operations. It comes with the latest cabin design and unbreakable bonnet which promises to deliver higher up-time and require low maintenance, even after prolonged usage. Customers get quick returns on their investments on top of an optimum Total Cost of Ownership. It comes with an option of features such as AC, multipurpose bucket.





Metric	
2185 mm	
2130 mm	
7620 kg	
7620 kg	
7908 kg	
7620 kg	
7330 mm	
2330 mm	
3910 mm	
2830 mm	
2860 mm	
3790 mm	
3850 mm	
4200 mm	
5550 mm	
5700 mm	
12.5 x 18 - 12 PR / 16.9 x 28-12PR	
9 x 16 - 16 PR / 14 x 25 - 20 PR	
280 mm	
200 mm	
5.40 km/h / 8.60 km/h	
19.90 km/h / 40 km/h	
17.30 Kill/ll / 40 Kill/ll	
Perkins	
1104C 44T Turbo Charged Water Cooled Tier-II	
4.40 I	
68.50 kW @ 2200 rpm	
395 Nm	
12 V / 75 Ah	
12 47 73 81	
Саггаго	
4 / 4	
3.01:1	
Wet disc brakes	
Wet disc blakes	
142 l/min	
225 bar	
90	
16	
145	
1431	
9.10	
17.50 l	
0.24 m³	
892 mm	
1 m ³	
2235 mm	
Mar.	
Yes	
20 ° 2 / 2	

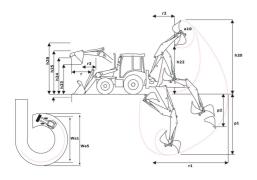
Performance backhoe


p1 - Max dig depth (mm)	
r1 - Max reach ground level to slew center (mm)	
r2 - Max loading reach (mm)	
Max operating height (mm)	
Max loading height (mm)	
p2 - Max straight wall dig depth (mm)	
a10 - Max bucket rotation (°)	
Total side shift (mm)	
Dipper tearout (kgF)	
Bucket tearout (kgF)	
Hydraulic lift capacity (kg)	

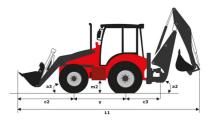
Performance loader

Max dump angle (°)
h26 - Max operating height (loader version) (mm)
h23 - Max dump height at 45° (mm)
h24 - Max loadover height (mm)
h25 - Max hinge pin height (mm)
r3 - Max reach at full height 45° (mm)
p3 - Below ground dig depth (mm)
a13 - Rollback at ground (°)
Shovel breakout (kgf)
Arms breakout (kgF)
Lifting capacity at full height (kg)

MBL-X 920 92P ST2 - Dimensional drawing









Head Office B.P. 249 - 430 rue de l'Aubinière 44150 Ancenis Cedex - France Tel: +33 (0)2 40 09 10 11 - Fax: +33 (0)2 40 09 10 97 www.manitou.com



This publication provides a description of the configuration versions and options for Manitou products, which may differ for equipment. The equipment presented in this brochure may be part of a series, as an option, or it may not be available, depending on the versions. Manitou reserves the right, at any time and without notice, to amend the specifications described and represented. The specifications provided do not bind the manufacturer. For more details, please contact your Manitou agent. This is not a contractually binding document. The presentation of the products is not contractually binding. List of specifications non-exhaustive. The logos as well as the visual identity of the company are owned by Manitou and cannot be used without authorisation. All rights reserved. The photos and diagrams contained in this brochure are only provided for consultation and information purposes.

MANITOU BF SA - Limited company with board of directors - Share capital: 39,668,399 euros - 857 802 508 RCS Nantes