Technical sheet :

MHT-X 10135 ST3A

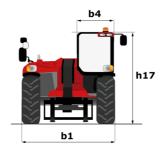


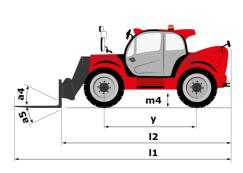


Capacities	Metric		
Max. capacity	13500		
Load center of gravity	c 600 mr	n	
Max. lifting height	9.60 n		
Max. outreach	5.20 m	n	
Weight and dimensions			
Overall length	l1 7.35 m	า	
Unladen weight (with forks)	19900	٨g	
Ground clearance	m4 0.43 m	n	
Wheelbase	y 3.37 m	n	
Length to face of forks	l2 6.15 m	n	
Overall width	b1 2.54 m	n	
Overall height	h17 2.99 m	n	
Overall cab width	b4 0.95 m	า	
Tilt-down angle	a5 104 °		
Tilt-up angle	a4 12 °		
External turning radius (over tyres)	Wa1 5.35 m	n	
Forks length / width / section	l / e / s 1200 mm x 180 n	nm / 75 mm	
Frame leveling corrector	a9 9°		
Wheels			
Standard tires	17,5-R2	25	
Number of front wheels / rear wheels	2/2		
Drive wheels (front / rear)	2/2		
Steering mode	2 wheel steer, 4 wheel	2 wheel steer, 4 wheel steer, Crab mode	
Engine			
Engine brand	Yanma	ar	
Engine norm	Stage II		
Engine model	4TN107TF-6		
Number of cylinders / Capacity of cylinders		4 - 4567 cm ³	
I.C. Engine power rating / Power		173 Hp / 127 kW	
Max. torque / Engine rotation		805 Nm@1500 rpm	
Engine cooling system	Water		
Number of batteries	2		
Battery voltage	12 V		
Drawbar pull		11770 daN	
Transmission			
Transmission type	Hydrosta	atic	
Number of gears (forward / reverse)		2 / 2	
Max. travel speed		30 km/h	
Parking brake		Automatic negative parking brake	
		Oil-immersed multi-discs braking on front & rear	
Service brake		axles	
Gradeability (laden / unladen)	32.40 % / 5	5.40 %	
Hydraulics			
Hydraulic pump type	Variable displace	ement pump	
Hydraulic flow - Pressure	185 l/min - 3	350 bar	
Tank capacities			
Engine oil	13		
Hydraulic oil		290	
Fuel tank		3151	
Noise and vibration			
Noise at driving position (LpA)	75 dB		
Noise to environment (LWA)	108 df		
Vibration on hands/arms	< 2.50 m		
Miscellaneous	< 2.30 m		
Safety cab homologation	ROPS - FOPS le	vel 2 cab	
oureg out nonologation	KUF3 - FUF3 le		
Controls	JSM		

MHT-X 10135 ST3A - Dimensional drawing

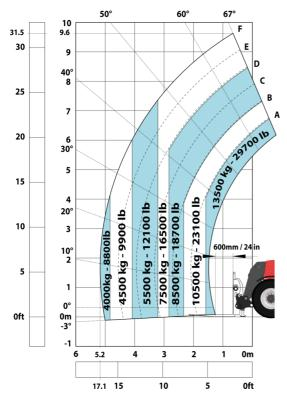




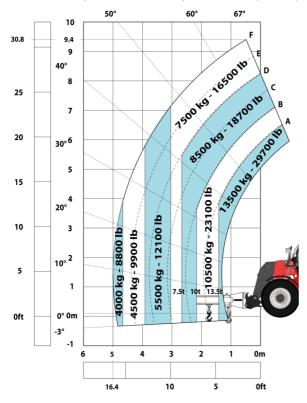


MHT-X 10135 ST3A - Load chart

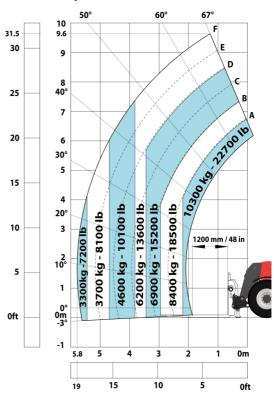




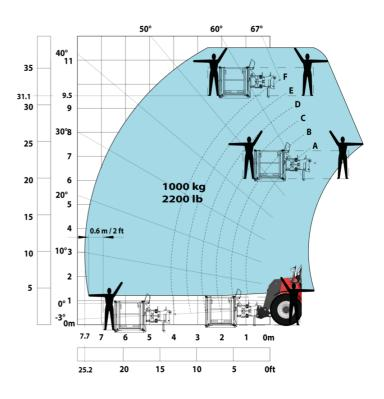
Machine on tyres with 3-hook jib 13500 kg (Metric)

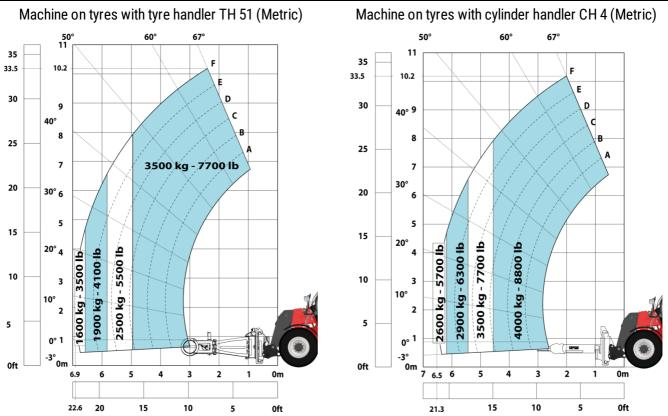


Machine on tyres with forks LC 1200 mm Metric



Machine on tyres with platform Metric







Head Office B.P. 249 - 430 rue de l'Aubinière 44150 Ancenis Cedex - France Tel: +33 (0)2 40 09 10 11 - Fax: +33 (0)2 40 09 10 97 www.manitou.com



This publication provides a description of the configuration versions and options for Manitou products, which may differ for equipment. The equipment presented in this brochure may be part of a series, as an option, or it may not be available, depending on the versions. Manitou reserves the right, at any time and without notice, to amend the specifications described and represented. The specifications provided do not bind the manufacturer. For more details, please contact your Manitou agent. This is not a contractually binding document. The presentation of the products is not contractually binding. List of specifications non-exhaustive. The logos as well as the visual identity of the company are owned by Manitou and cannot be used without authorisation. All rights reserved. The photos and diagrams contained in this brochure are only provided for consultation and information purposes.

MANITOU BF SA - Limited company with board of directors - Share capital: 39,668,399 euros - 857 802 508 RCS Nantes