Technical sheet:

MHT-X 10135 ST3A



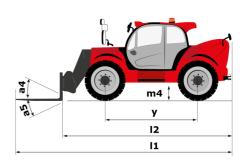


	MHT-X 10135 ST3	мнт-х 10135 sтза Created on July 3, 2025 at 9:04 PM UT	
Capacities		Metric	
Max. capacity		13500 kg	
Load center of gravity	c	600 mm	
Max. lifting height		9.60 m	
Maximum outreach		5.20 m	
Weight and dimensions			
Overall length	l1	7.35 m	
Unladen weight (with forks)		19950 kg	
Ground clearance	m4	0.43 m	
Wheelbase		3.37 m	
Length to face of forks	y 12	6.15 m	
Overall width	b1	2.54 m	
		2.99 m	
Overall height	h17		
Overall cab width	b4	0.95 m	
Tilt-up angle	a4	12 °	
Tilt-down angle	a5	104 °	
External turning radius (over tyres)	Wa1	5.35 m	
Forks length / width / section	I / e / s	1200 mm x 180 mm x 75 mm	
Frame leveling corrector	a9	9 °	
Wheels			
Standard tires		17,5-R25	
Number of front wheels / rear wheels		2/2	
Drive wheels (front / rear)		2/2	
Steering mode		2 wheel steer, 4 wheel steer, Crab mode	
Engine Control of the			
Engine brand		Yanmar	
Engine norm		Stage IIIA	
Engine model		4TN107TT-6SMU1	
Number of cylinders / Capacity of cylinders		4 - 4567 cm ³	
I.C. Engine power rating / Power		173 Hp / 127 kW	
Max. torque / Engine rotation		805 Nm@1500 rpm	
Engine cooling system		Water	
Number of batteries		2	
Battery voltage		12 V	
Drawbar pull		11770 daN	
Transmission		11770 dail	
Transmission type		Hydrostatic	
Number of gears (forward / reverse)		2 / 2	
Max. travel speed		35 km/h	
		Automatic negative parking brake	
Parking brake			
Service brake		Oil-immersed multi-discs braking on front & rea axles	
Gradeability (laden / unladen)		32.40 % / 55.40 %	
Hydraulics			
Hydraulic pump type		Variable displacement pump	
Hydraulic flow - Pressure		172 l/min - 350 bar	
Tank capacities		172 1/11111 000 541	
Engine oil		13	
Fuel tank			
		315 I	
Noise and vibration		100 10	
Noise to environment (LwA)		108 dB	
Vibration on hands/arms		< 2.50 m/s²	
Noise at driving position (LpA) tested following NF EN 12053 norm		75 dB	
Miscellaneous			
Cab certification		Cabin ROPS - FOPS level 2	
Controls		JSM	
Attachment recognition system (E-Reco)		Standard	

MHT-X 10135 ST3A - Dimensional drawing

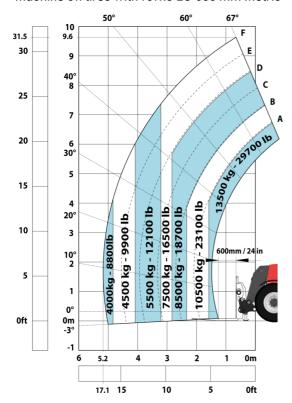




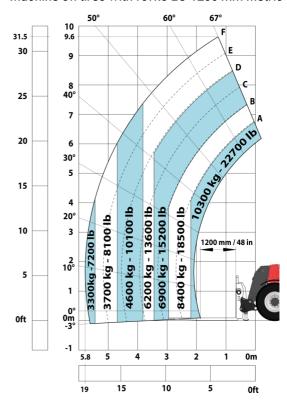


MHT-X 10135 ST3A - Load chart

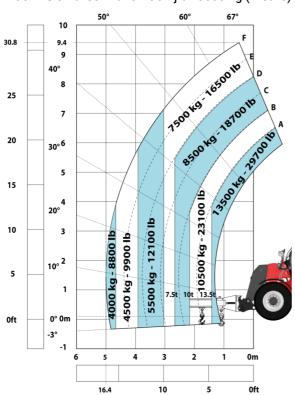
Machine on tires with forks LC 600 mm Metric



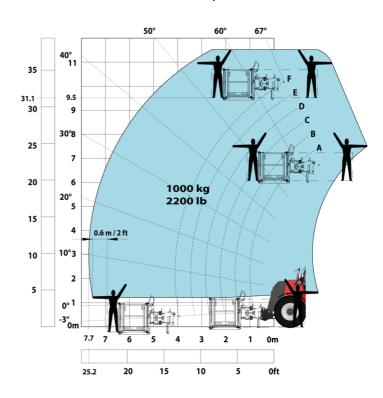
Machine on tires with forks LC 1200 mm Metric

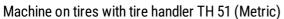


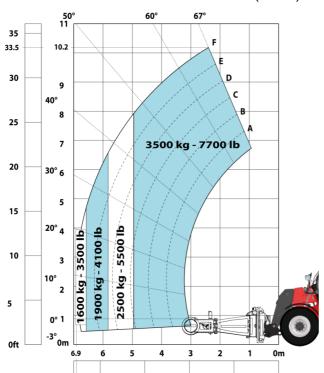
Machine on tires with 3-hook jib 13500 kg (Metric)



Machine on tires with platform Metric







15

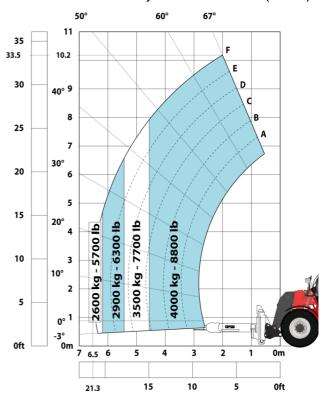
10

5

0ft

22.6 20

Machine on tires with cylinder handler CH 4 (Metric)







Head Office

B.P. 249 - 430 rue de l'Aubinière 44150 Ancenis Cedex - France Tel: +33 (0)2 40 09 10 11 - Fax: +33 (0)2 40 09 10 97 www.manitou.com



This publication provides a description of the configuration versions and options for Manitou products, which may differ for equipment. The equipment presented in this brochure may be part of a series, as an option, or it may not be available, depending on the versions. Manitou reserves the right, at any time and without notice, to amend the specifications described and represented. The specifications provided do not bind the manufacturer. For more details, please contact your Manitou agent. This is not a contractually binding document. The presentation of the products is not contractually binding. List of specifications non-exhaustive. The logos as well as the visual identity of the company are owned by Manitou and cannot be used without authorisation. All rights reserved. The photos and diagrams contained in this brochure are only provided for consultation and information purposes.

MANITOU BF SA - Limited company with board of directors - Share capital: 39,668,399 euros - 857 802 508 RCS Nantes