Technical sheet:

# MHT-X 10160 ST3A

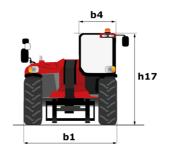


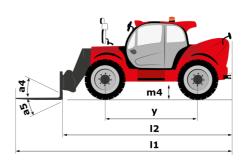


	MHT-X 10160 ST3A Created on July 3, 2025 at 9	.57 PIVI U
Capacities	Metric	
Max. capacity	16000 kg	
Load center of gravity	c 600 mm	
Max. lifting height	9.60 m	
Maximum outreach	5.20 m	
Weight and dimensions		
Overall length	l1 7.35 m	
Unladen weight (with forks)	21500 kg	
Ground clearance	m4 0.43 m	
Wheelbase	y 3.37 m	
Length to face of forks	12 6.15 m	
Overall width	b1 2.48 m	
Overall height	h17 2.99 m	
Overall cab width	b4 0.95 m	
	a4 12°	
Filt-up angle		
Tilt-down angle		
External turning radius (over tyres)	Wa1 5.20 m	
Forks length / width / section	I / e / s 1200 mm x 180 mm x 75 m	ım
Frame leveling corrector	a9 9 °	
Wheels		
Standard tires	17,5-R25	
Number of front wheels / rear wheels	2/2	
Drive wheels (front / rear)	2/2	
Steering mode	2 wheel steer, 4 wheel steer, Cra	ıb mode
Engine		
Engine brand	Yanmar	
Engine norm	Stage IIIA	
Engine model	4TN107TT-6SMU1	
Number of cylinders / Capacity of cylinders	4 - 4567 cm³	
I.C. Engine power rating / Power	173 Hp / 127 kW	
Max. torque / Engine rotation	805 Nm@1500 rpm	
Engine cooling system	Water	
Number of batteries	2	
Battery voltage	12 V	
Drawbar pull	11770 daN	
Transmission	11770 daix	
Transmission type	Hydrostatic	
• •	2 / 2	
Number of gears (forward / reverse)		
Max. travel speed	30 km/h	and the
Parking brake	Automatic negative parking b	
Service brake	Oil-immersed multi-discs braking on axles	front & rea
Gradeability (laden / unladen)	32.40 % / 55.40 %	
Hydraulics		
Hydraulic pump type	Variable displacement pun	nn
Hydraulic flow - Pressure	185 l/min - 350 bar	Ψ.
Tank capacities	103 i/illili 330 bai	
Engine oil	13	
•		
Fuel tank	3151	
Noise and vibration		
Noise to environment (LwA)	108 dB	
Vibration on hands/arms	< 2.50 m/s²	
Noise at driving position (LpA) tested following NF EN 12053 norm	75 dB	
Miscellaneous		
Cab certification	Cabin ROPS - FOPS level	2
Controls	JSM	
Attachment recognition system (E-Reco)	Standard	

## MHT-X 10160 ST3A - Dimensional drawing

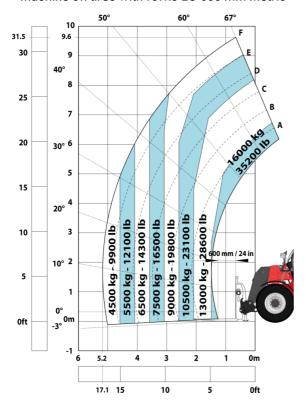




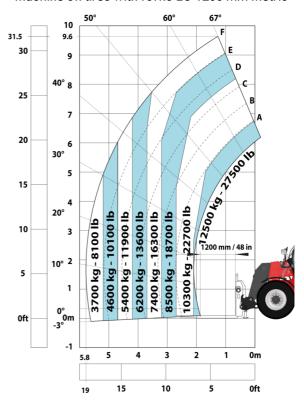


#### MHT-X 10160 ST3A - Load chart

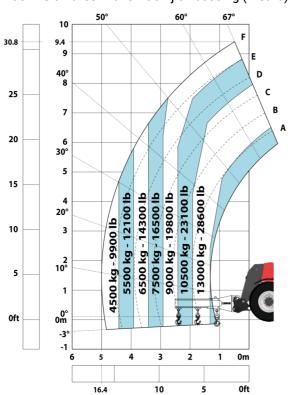
#### Machine on tires with forks LC 600 mm Metric



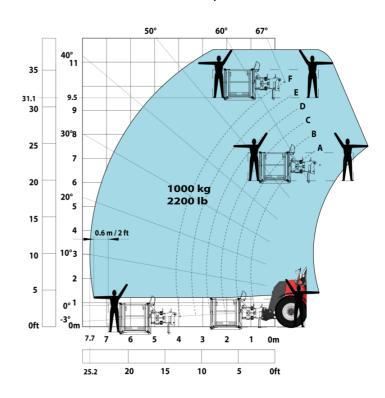
#### Machine on tires with forks LC 1200 mm Metric

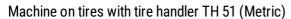


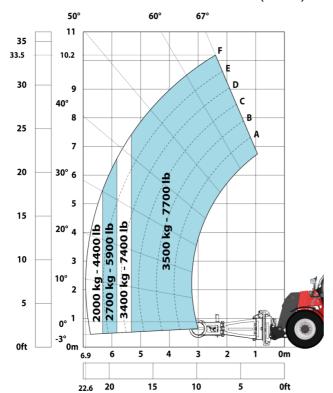
Machine on tires with 3-hook jib 16000 kg (Metric)



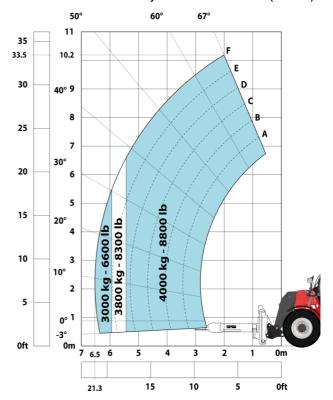
Machine on tires with platform Metric







### Machine on tires with cylinder handler CH 4 (Metric)







#### **Head Office**

B.P. 249 - 430 rue de l'Aubinière 44150 Ancenis Cedex - France Tel: +33 (0)2 40 09 10 11 - Fax: +33 (0)2 40 09 10 97 www.manitou.com



This publication provides a description of the configuration versions and options for Manitou products, which may differ for equipment. The equipment presented in this brochure may be part of a series, as an option, or it may not be available, depending on the versions. Manitou reserves the right, at any time and without notice, to amend the specifications described and represented. The specifications provided do not bind the manufacturer. For more details, please contact your Manitou agent. This is not a contractually binding document. The presentation of the products is not contractually binding. List of specifications non-exhaustive. The logos as well as the visual identity of the company are owned by Manitou and cannot be used without authorisation. All rights reserved. The photos and diagrams contained in this brochure are only provided for consultation and information purposes.

MANITOU BF SA - Limited company with board of directors - Share capital: 39,668,399 euros - 857 802 508 RCS Nantes