Technical sheet:

MHT-X 10200 ST3A

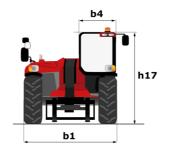


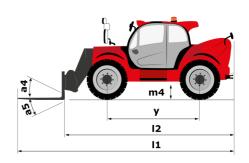


	мнт-х 10200 sтза Created on April 28, 2024 at 6:08:47	' am ut
Capacities	Metric	
Max. capacity	19999 kg	
Load center of gravity	c 600 mm	
Max. lifting height	9.70 m	
Max. outreach	5.40 m	
Weight and dimensions		
Overall length	l1 7.90 m	
Unladen weight (with forks)	26850 kg	
Ground clearance	m4 0.41 m	
Wheelbase	y 3.75 m	
Length to face of forks	12 6.70 m	
Overall width	b1 2.58 m	
Overall height	h17 2.98 m	
Overall cab width	b4 0.95 m	
Tilt-down angle	a5 103 °	
Tilt-up angle	a4 14 °	
External turning radius (over tyres)	Wa1 5.60 m	
Forks length / width / section	1/e/s 1200 mm x 200 mm / 80 mm	
Frame leveling corrector	a9 10°	
Wheels		
Standard tires	16.00 R25	
Number of front wheels / rear wheels	2/2	
Drive wheels (front / rear)	2/2	
		odo
Steering mode	2 wheel steer, 4 wheel steer, Crab m	loue
Engine Engine brand	Yanmar	
•	Stage IIIA	
Engine norm	·	
Engine model	4TN107TF-6SMU2	
Number of cylinders / Capacity of cylinders	4 - 4567 cm ³	
I.C. Engine power rating / Power	211 Hp / 155 kW	
Max. torque / Engine rotation	805 Nm@1500 rpm	
Engine cooling system	Water	
Number of batteries	2	
Battery voltage	12 V	
Drawbar pull	18140 daN	
Transmission		
Transmission type	Hydrostatic	
Number of gears (forward / reverse)	2/2	
Max. travel speed	25 km/h	
Parking brake	Automatic negative parking brake	
Service brake	Oil-immersed multi-discs braking on fro axles	nt & rear
Gradeability (laden / unladen)	30.50 % / 58.90 %	
Hydraulics	00.00 107 00.50 10	
Hydraulic pump type	Variable displacement pump	
Hydraulic flow - Pressure	275 I/min - 350 bar	
Tank capacities	270 1/111111 0000 but	
Engine oil	13	
Hydraulic oil	290 l	
Fuel tank	3151	
Noise and vibration	3131	
	75 dB	
Noise at driving position (LpA)		
Noise to environment (LwA)	109 dB	
Vibration on hands/arms	< 2.50 m/s ²	
Miscellaneous	DODG FORCE I.E.	
Safety cab homologation	ROPS - FOPS level 2 cab	
Controls	JSM	
Attachment recognition system (E-Reco)	Standard	

MHT-X 10200 ST3A - Dimensional drawing

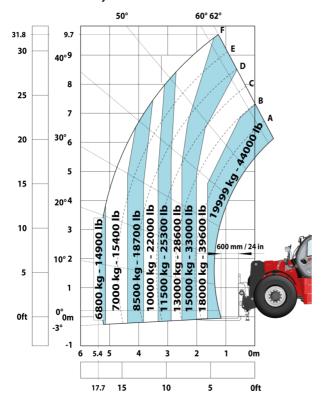




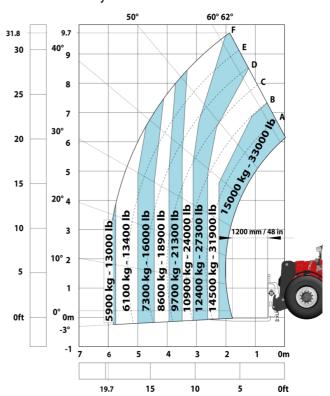


MHT-X 10200 ST3A - Load chart

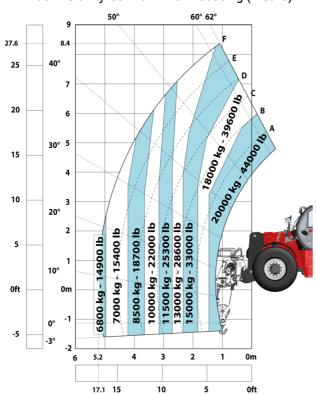
Machine on tyres with forks LC 600 mm Metric



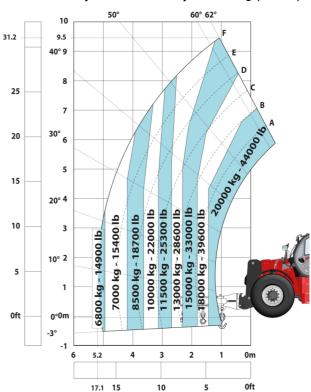
Machine on tyres with forks LC 1200 mm Metric



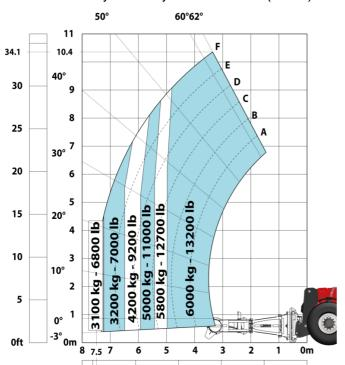
Machine on tyres with winch 20000 kg (Metric)



Machine on tyres with 3-hook jib 20000 kg (Metric)



Machine on tyres with tyre handler TH 57 (Metric)



20

15

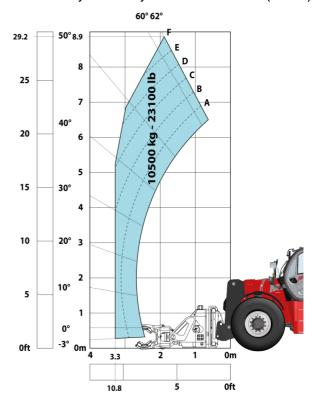
24.6

10

5

0ft

Machine on tyres with cylinder handler CH 10 (Metric)







Head Office

B.P. 249 - 430 rue de l'Aubinière 44150 Ancenis Cedex - France Tel: +33 (0)2 40 09 10 11 - Fax: +33 (0)2 40 09 10 97 www.manitou.com



This publication provides a description of the configuration versions and options for Manitou products, which may differ for equipment. The equipment presented in this brochure may be part of a series, as an option, or it may not be available, depending on the versions. Manitou reserves the right, at any time and without notice, to amend the specifications described and represented. The specifications provided do not bind the manufacturer. For more details, please contact your Manitou agent. This is not a contractually binding document. The presentation of the products is not contractually binding. List of specifications non-exhaustive. The logos as well as the visual identity of the company are owned by Manitou and cannot be used without authorisation. All rights reserved. The photos and diagrams contained in this brochure are only provided for consultation and information purposes.

MANITOU BF SA - Limited company with board of directors - Share capital: 39,668,399 euros - 857 802 508 RCS Nantes