Technical sheet:

MHT-X 11250 ST3A

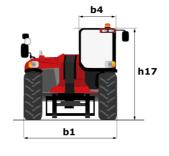


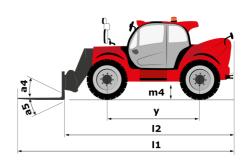


Capacities	Metric		
Max. capacity	24999 kg		
Load center of gravity	c 900 mm		
Max. lifting height	10.60 m		
Maximum outreach	6 m		
Weight and dimensions			
Overall length	I1 8.92 m		
Unladen weight (with forks)	32950 kg		
Ground clearance	m4 0.47 m		
Wheelbase	y 4.10 m		
Length to face of forks	12 7.12 m		
Overall width	b1 2.80 m		
Overall height	h17 3.07 m		
Overall cab width	b4 0.95 m		
Tilt-up angle	a4 10 °		
Filt-down angle	a5 106 °		
External turning radius (over tyres)	Wa1 5.50 m		
Forks length / width / section	I/e/s 1800 mm x 220 mm x 100) mm	
Frame leveling corrector	a9 10 °	7 IIIIII	
Wheels	a7 10		
Standard tires	18.00 R25		
Number of front wheels / rear wheels	2 / 2		
Drive wheels (front / rear)	2/2	\	
Steering mode	2 wheel steer, 4 wheel steer, C	rab mode	
Engine	N. Company		
Engine brand	Yanmar		
Engine norm	Stage IIIA		
Engine model	4TN107TT-6SMU2		
Number of cylinders / Capacity of cylinders	4 - 4567 cm ³		
I.C. Engine power rating / Power	211 Hp / 155 kW		
Max. torque / Engine rotation	805 Nm@1500 rpm		
Engine cooling system	Water		
Number of batteries	2		
Battery voltage	12 V		
Drawbar pull	20400 daN		
Transmission			
Transmission type	Hydrostatic		
Number of gears (forward / reverse)	2/2		
Max. travel speed	25 km/h		
Parking brake	Automatic negative parking	j brake	
Service brake	Oil-immersed multi-discs braking axles	on front & rea	
Gradeability (laden / unladen)	31.50 % / 57.70 %		
Hydraulics			
Hydraulic pump type	Variable displacement p	ump	
Hydraulic flow - Pressure	286 l/min - 350 bar		
Tank capacities			
Engine oil	13		
Fuel tank	315 I		
Noise and vibration			
Noise to environment (LwA)	109 dB		
Vibration on hands/arms	< 2.50 m/s ²		
Miscellaneous	7 2.00 my 3		
Cab certification	Cabin ROPS - FOPS leve	el 2	
Controls	JSM		
Attachment recognition system (E-Reco)	Standard		

MHT-X 11250 ST3A - Dimensional drawing

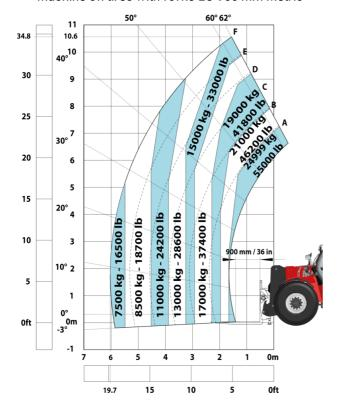







MHT-X 11250 ST3A - Load chart

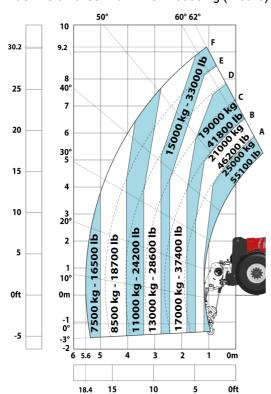
Machine on tires with forks LC 900 mm Metric



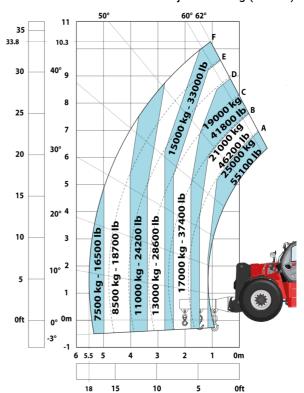
Machine on tires with forks LC 1200 mm Metric



Machine on tires with winch 25000 kg (Metric)

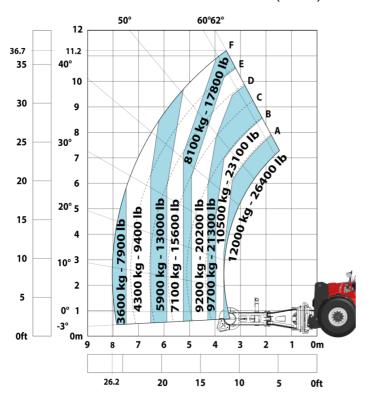


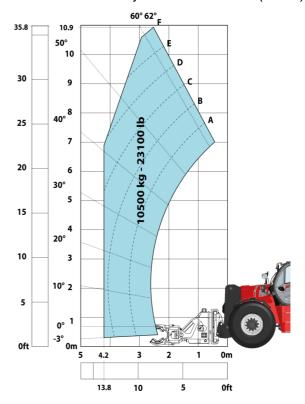
Machine on tires with 3-hook jib 25000 kg (Metric)



Machine on tires with tire handler TH 63 (Metric)

Machine on tires with cylinder handler CH 10 (Metric)









Head Office

B.P. 249 - 430 rue de l'Aubinière 44150 Ancenis Cedex - France Tel: +33 (0)2 40 09 10 11 - Fax: +33 (0)2 40 09 10 97 www.manitou.com



This publication provides a description of the configuration versions and options for Manitou products, which may differ for equipment. The equipment presented in this brochure may be part of a series, as an option, or it may not be available, depending on the versions. Manitou reserves the right, at any time and without notice, to amend the specifications described and represented. The specifications provided do not bind the manufacturer. For more details, please contact your Manitou agent. This is not a contractually binding document. The presentation of the products is not contractually binding. List of specifications non-exhaustive. The logos as well as the visual identity of the company are owned by Manitou and cannot be used without authorisation. All rights reserved. The photos and diagrams contained in this brochure are only provided for consultation and information purposes.

MANITOU BF SA - Limited company with board of directors - Share capital: 39,668,399 euros - 857 802 508 RCS Nantes