Technical sheet :

# **MHT-X 11250 ST3A**

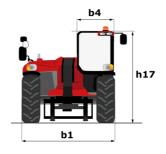


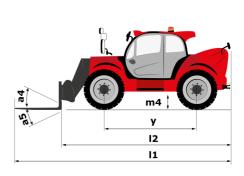


Capacities	Metric	
Max. capacity	24999 kg	
Load center of gravity	c 900 mm	
Max. lifting height	10.60 m	
Max. outreach	6 m	
Weight and dimensions		
Overall length	l1 8.92 m	
Unladen weight (with forks)	31610 kg	
Ground clearance	m4 0.47 m	
Wheelbase	y 4.10 m	
Length to face of forks	l2 7.12 m	
Overall width	b1 2.80 m	
Overall height	h17 3.07 m	
Overall cab width	b4 0.95 m	
Tilt-down angle	a5 106 °	
Tilt-up angle	a4 10 °	
External turning radius (over tyres)	Wa1 5.50 m	
Forks length / width / section	l / e / s 1800 mm x 220 mm / 100 mm	
Frame leveling corrector	a9 10 °	
Wheels		
Standard tires	18.00 R25	-
Number of front wheels / rear wheels	2/2	
Drive wheels (front / rear)	2/2	
Steering mode	2 wheel steer, 4 wheel steer, Crab mod	de
Engine		
Engine brand	Yanmar	
Engine norm	Stage IIIA	
Engine model	4TN107TF6SMU2	
Number of cylinders / Capacity of cylinders	4 - 4567 cm <sup>3</sup>	
I.C. Engine power rating / Power	211 Hp / 155 kW	
Max. torque / Engine rotation	805 Nm@1500 rpm	
Engine cooling system	Water	
Number of batteries	2	
Battery voltage	12 V	
Drawbar pull	20400 daN	
Transmission		
Transmission type	Hydrostatic	
Number of gears (forward / reverse)	2/2	
Max. travel speed	25 km/h	
Parking brake	Automatic negative parking brake	
	Oil-immersed multi-discs braking on front	8 roor
Service brake	axles	aleai
Gradeability (laden / unladen)	31.50 % / 57.70 %	
Hydraulics		
Hydraulic pump type	Variable displacement pump	_
Hydraulic flow - Pressure	275 l/min - 350 bar	
Tank capacities		
Engine oil	13	
Hydraulic oil	290 1	
Fuel tank	3151	
Noise and vibration		
Noise at driving position (LpA)	75 dB	
Noise to environment (LWA)	109 dB	
Vibration on hands/arms	< 2.50 m/s <sup>2</sup>	
Miscellaneous	\$ 2.50 III/S"	
Safety cab homologation	ROPS - FOPS level 2 cab	
Controls	JSM	
U U U U U U U U U U U U U U U U U U U	53M	

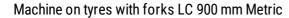
## MHT-X 11250 ST3A - Dimensional drawing

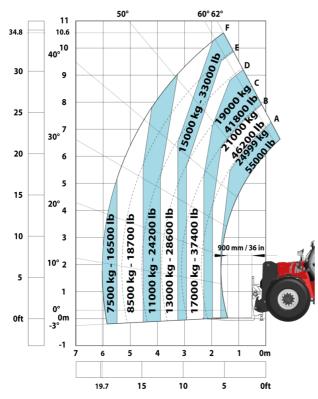




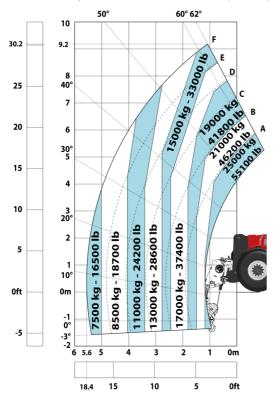


### MHT-X 11250 ST3A - Load chart

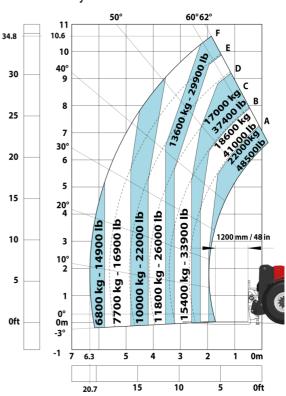




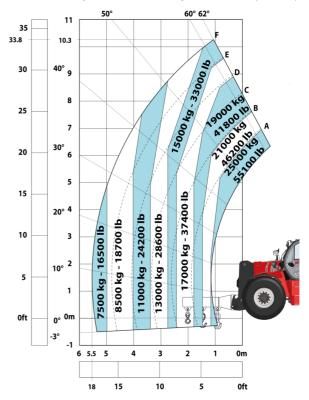
#### Machine on tyres with winch 25000 kg (Metric)

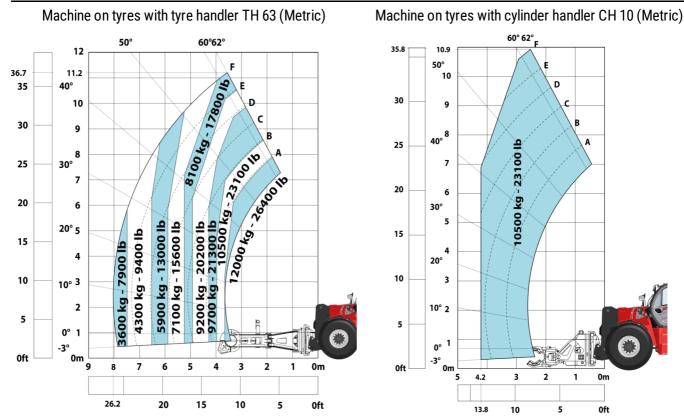


#### Machine on tyres with forks LC 1200 mm Metric



Machine on tyres with 3-hook jib 25000 kg (Metric)







Head Office B.P. 249 - 430 rue de l'Aubinière 44150 Ancenis Cedex - France Tel: +33 (0)2 40 09 10 11 - Fax: +33 (0)2 40 09 10 97 www.manitou.com



This publication provides a description of the configuration versions and options for Manitou products, which may differ for equipment. The equipment presented in this brochure may be part of a series, as an option, or it may not be available, depending on the versions. Manitou reserves the right, at any time and without notice, to amend the specifications described and represented. The specifications provided do not bind the manufacturer. For more details, please contact your Manitou agent. This is not a contractually binding document. The presentation of the products is not contractually binding. List of specifications non-exhaustive. The logos as well as the visual identity of the company are owned by Manitou and cannot be used without authorisation. All rights reserved. The photos and diagrams contained in this brochure are only provided for consultation and information purposes.

MANITOU BF SA - Limited company with board of directors - Share capital: 39,668,399 euros - 857 802 508 RCS Nantes