Technical sheet:

# MHT-X 11250 ST3A

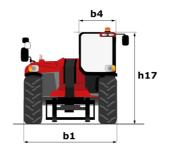


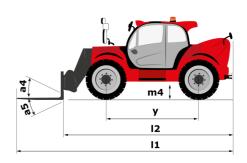


	MHT-X 11250 ST3A Create	d on May 4, 2024 at 8:54:19 PM U
Capacities		Metric
Max. capacity		24999 kg
Load center of gravity	С	900 mm
Max. lifting height		10.60 m
Max. outreach		6 m
Weight and dimensions		5 III
Overall length		8.92 m
	II.	
Unladen weight (with forks)		31610 kg
Ground clearance	m4	0.47 m
Wheelbase	у	4.10 m
Length to face of forks	12	7.12 m
Overall width	b1	2.80 m
Overall height	h17	3.07 m
Overall cab width	b4	0.95 m
Tilt-down angle	a5	106 °
Tilt-up angle	a4	10 °
External turning radius (over tyres)	Wa1	5.50 m
Forks length / width / section	l/e/s	1800 mm x 220 mm / 100 mm
Frame leveling corrector	a9	10 °
Wheels		·
Standard tires		18.00 R25
Number of front wheels / rear wheels		2 / 2
Drive wheels (front / rear)		2/2
Steering mode		2 wheel steer, 4 wheel steer, Crab mode
Engine		
Engine brand		Yanmar
Engine norm		Stage IIIA
Engine model		4TN107TT-6SMU2
Number of cylinders / Capacity of cylinders		4 - 4567 cm³
I.C. Engine power rating / Power		211 Hp / 155 kW
Max. torque / Engine rotation		805 Nm@1500 rpm
Engine cooling system		Water
Number of batteries		2
Battery voltage		12 V
Drawbar pull		20400 daN
Transmission		20 100 0011
Transmission type		Hydrostatic
		2 / 2
Number of gears (forward / reverse)		
Max. travel speed		25 km/h
Parking brake		Automatic negative parking brake
Service brake	Oil-i	mmersed multi-discs braking on front & real axles
Gradeability (laden / unladen)		31.50 % / 57.70 %
-lydraulics		
Hydraulic pump type		Variable displacement pump
Hydraulic flow - Pressure		275 I/min - 350 bar
Tank capacities		
Engine oil		13 I
Hydraulic oil		290
Fuel tank		315
Noise and vibration		
Noise at driving position (LpA)		75 dB
Noise to environment (LwA)		109 dB
Vibration on hands/arms		< 2.50 m/s <sup>2</sup>
Miscellaneous		
Safety cab homologation		ROPS - FOPS level 2 cab
Controls		JSM
Attachment recognition system (E-Reco)		Standard

## MHT-X 11250 ST3A - Dimensional drawing

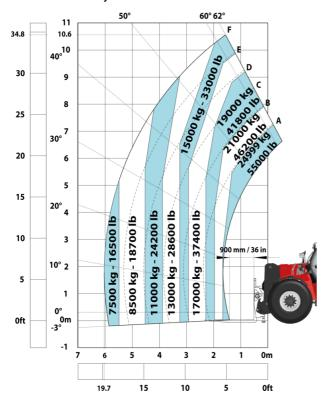







### MHT-X 11250 ST3A - Load chart

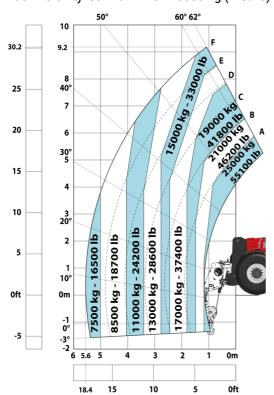
#### Machine on tyres with forks LC 900 mm Metric



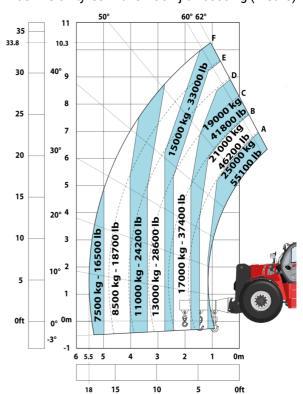
### Machine on tyres with forks LC 1200 mm Metric



Machine on tyres with winch 25000 kg (Metric)

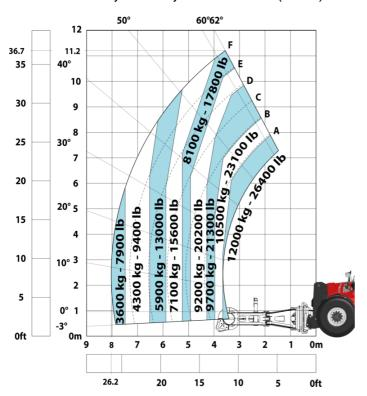


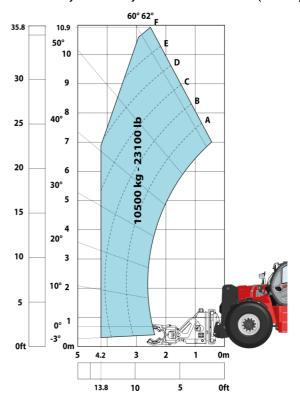
Machine on tyres with 3-hook jib 25000 kg (Metric)



Machine on tyres with tyre handler TH 63 (Metric)

Machine on tyres with cylinder handler CH 10 (Metric)









#### **Head Office**

B.P. 249 - 430 rue de l'Aubinière 44150 Ancenis Cedex - France Tel: +33 (0)2 40 09 10 11 - Fax: +33 (0)2 40 09 10 97 www.manitou.com



This publication provides a description of the configuration versions and options for Manitou products, which may differ for equipment. The equipment presented in this brochure may be part of a series, as an option, or it may not be available, depending on the versions. Manitou reserves the right, at any time and without notice, to amend the specifications described and represented. The specifications provided do not bind the manufacturer. For more details, please contact your Manitou agent. This is not a contractually binding document. The presentation of the products is not contractually binding. List of specifications non-exhaustive. The logos as well as the visual identity of the company are owned by Manitou and cannot be used without authorisation. All rights reserved. The photos and diagrams contained in this brochure are only provided for consultation and information purposes.

MANITOU BF SA - Limited company with board of directors - Share capital: 39,668,399 euros - 857 802 508 RCS Nantes