Technical sheet:

MHT-X 790 ST3A

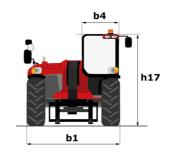


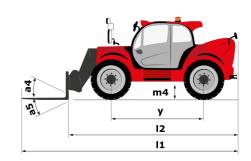


Capacities		Metric	
Max. capacity		9000 kg	
oad center of gravity	С	600 mm	
Max. lifting height		6.80 m	
Maximum outreach		3.70 m	
Weight and dimensions			
Overall length	l1	6.41 m	
Unladen weight (with forks)		13160 kg	
Ground clearance	m4	0.44 m	
Vheelbase	у	2.87 m	
ength to face of forks	12	5.21 m	
Overall width	b1	2.47 m	
Overall height	h17	2.54 m	
Overall cab width	b4	0.93 m	
Tilt-up angle	a4	15 °	
ilt-down angle	a5	109 °	
external turning radius (over tyres)	Wa1	4.72 m	
Forks length / width / section		m x 200 mm x 60 mm	
Wheels	17 67 \$ 1200 1111	II X 200 IIIIII X 00 IIIIII	
Standard tires		445/65 R22,5	
Number of front wheels / rear wheels		2 / 2	
Drive wheels (front / rear)		2/2	
Steering mode	2 whool atoo		
	Z Wileel Steel	, 4 wheel steer, Crab mode	
ingine		Vermer	
ingine brand		Yanmar	
ingine norm		Stage IIIA	
Engine model	4TN107HT-SSMUF		
Number of cylinders / Capacity of cylinders	4 - 4567 cm³		
.C. Engine power rating / Power	143 Hp / 105 kW		
Max. torque / Engine rotation	602 Nm@1500 rpm		
Engine cooling system	Water		
Battery voltage	12 V		
Drawbar pull		10050 daN	
Transmission			
Fransmission type		Hydrostatic	
lumber of gears (forward / reverse)		2 / 2	
Max. travel speed		35 km/h	
Parking brake	Automatic	negative parking brake	
Service brake	Oil-immersed mu	Iti-discs braking on front & rea axles	
Gradeability (laden / unladen)	48	1.10 % / 37.40 %	
-lydraulics			
	Variable	displacement pump	
Hydraulic flow - Pressure	18	5 I/min - 270 bar	
Tank capacities			
ingine oil		13 I	
Fuel tank		165 I	
Voise and vibration			
Noise to environment (LwA)		107 dB	
/ibration on hands/arms		< 2.50 m/s ²	
Noise at driving position (LpA) tested following NF EN 12053 norm		75 dB	
Miscellaneous		, o ub	
Cab certification	Oakin	ROPS - FOPS level 2	
Controls	Cadin	JSM	

MHT-X 790 ST3A - Dimensional drawing

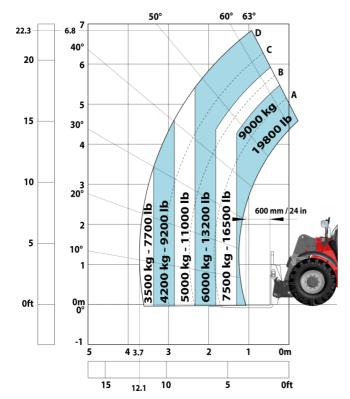




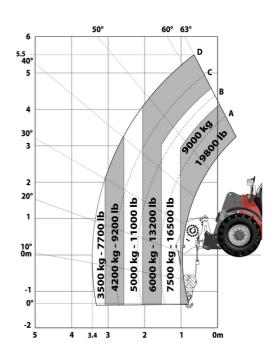


MHT-X 790 ST3A - Load chart

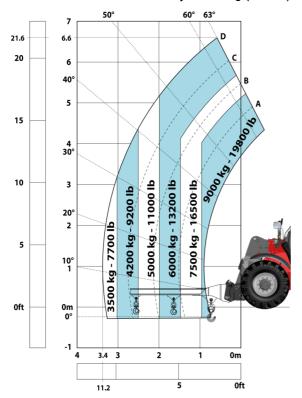
Machine on tires with forks LC 600 mm Metric



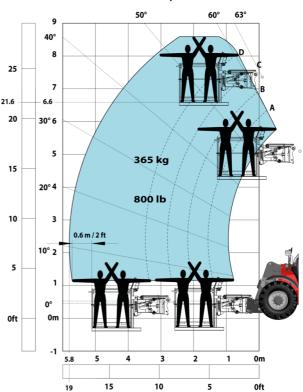
Machine on tires with winch 9000 kg (Metric)



Machine on tires with 3-hook jib 9000 kg (Metric)

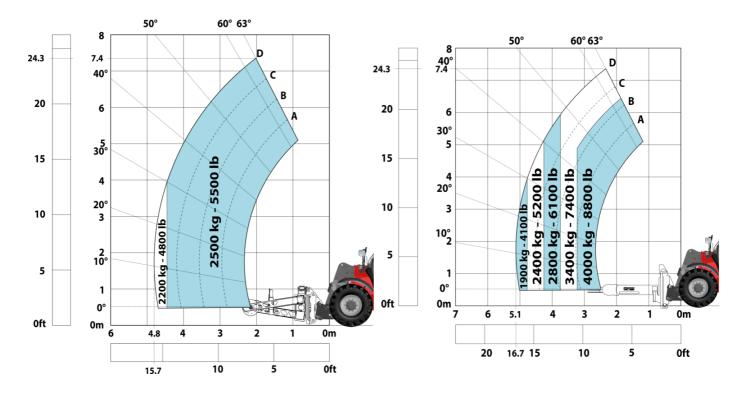


Machine on tires with platform Metric



Machine on tires with tire handler TH 49 (Metric)

Machine on tires with cylinder handler CH 4 (Metric)







Head Office

B.P. 249 - 430 rue de l'Aubinière 44150 Ancenis Cedex - France Tel: +33 (0)2 40 09 10 11 - Fax: +33 (0)2 40 09 10 97 www.manitou.com



This publication provides a description of the configuration versions and options for Manitou products, which may differ for equipment. The equipment presented in this brochure may be part of a series, as an option, or it may not be available, depending on the versions. Manitou reserves the right, at any time and without notice, to amend the specifications described and represented. The specifications provided do not bind the manufacturer. For more details, please contact your Manitou agent. This is not a contractually binding document. The presentation of the products is not contractually binding. List of specifications non-exhaustive. The logos as well as the visual identity of the company are owned by Manitou and cannot be used without authorisation. All rights reserved. The photos and diagrams contained in this brochure are only provided for consultation and information purposes.

MANITOU BF SA - Limited company with board of directors - Share capital: 39,668,399 euros - 857 802 508 RCS Nantes