Technical sheet:

# **MHT-X 790 ST3A**

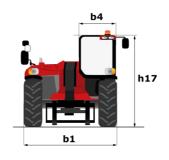


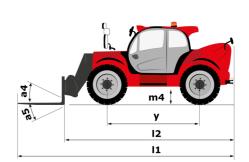


Capacities		Metric
Max. capacity		9000 kg
oad center of gravity	С	600 mm
Max. lifting height		6.80 m
Maximum outreach		3.70 m
Weight and dimensions		
Overall length	l1	6.41 m
Inladen weight (with forks)		13160 kg
Fround clearance	m4	0.44 m
Vheelbase	у	2.87 m
ength to face of forks	12	5.21 m
Overall width	b1	2.47 m
Overall height	h17	2.54 m
Overall cab width	b4	0.93 m
ilt-up angle	a4	15 °
ilt-down angle	a5	109 °
external turning radius (over tyres)	Wa1	4.72 m
Forks length / width / section	1/e/s	1200 mm x 200 mm x 60 mm
Wheels	17675	1200 111111 X 200 111111 X 00 111111
tandard tires		445/65 R22,5
		2 / 2
Number of front wheels / rear wheels		2/2
Orive wheels (front / rear)		
Steering mode		wheel steer, 4 wheel steer, Crab mode
ingine		<u> </u>
ingine brand		Yanmar
ingine norm		Stage IIIA
Engine model		4TN107HT-5SMUF
Number of cylinders / Capacity of cylinders		4 - 4567 cm <sup>3</sup>
C. Engine power rating / Power		143 Hp / 105 kW
Max. torque / Engine rotation		602 Nm@1500 rpm
Engine cooling system		Water
Battery voltage		12 V
Drawbar pull		10050 daN
Transmission Transmission		
Fransmission type		Hydrostatic
lumber of gears (forward / reverse)		2 / 2
Max. travel speed		35 km/h
Parking brake		Automatic negative parking brake
Service brake	Oil-in	mersed multi-discs braking on front & rea axles
Gradeability (laden / unladen)		48.10 % / 37.40 %
-lydraulics		
lydraulic pump type		Variable displacement pump
lydraulic flow - Pressure		185 I/min - 270 bar
Tank capacities		
ingine oil		13
uel tank		165 I
Noise and vibration		
Noise to environment (LwA)		107 dB
/ibration on hands/arms		< 2.50 m/s <sup>2</sup>
Noise at driving position (LpA) tested following NF EN 12053 norm		75 dB
Miscellaneous		75 00
Cab certification		Cabin ROPS - FOPS level 2
Controls		JSM

## MHT-X 790 ST3A - Dimensional drawing

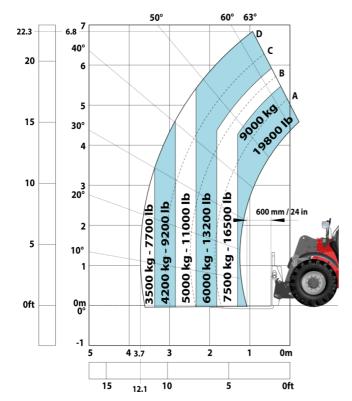




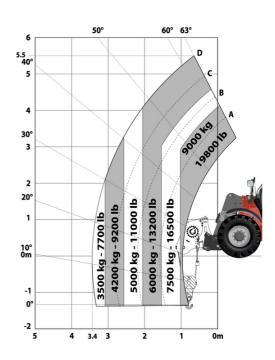


#### MHT-X 790 ST3A - Load chart

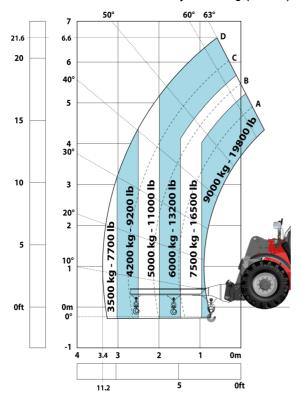
#### Machine on tires with forks LC 600 mm Metric



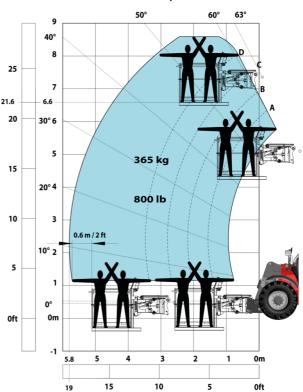
### Machine on tires with winch 9000 kg (Metric)



## Machine on tires with 3-hook jib 9000 kg (Metric)

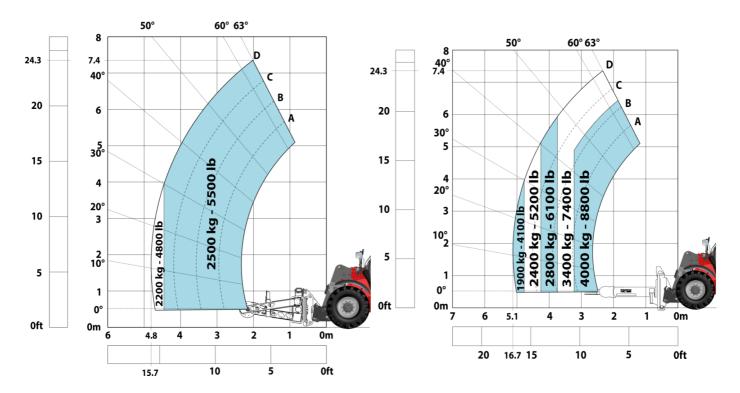


#### Machine on tires with platform Metric



Machine on tires with tire handler TH 49 (Metric)

Machine on tires with cylinder handler CH 4 (Metric)







#### **Head Office**

B.P. 249 - 430 rue de l'Aubinière 44150 Ancenis Cedex - France Tel: +33 (0)2 40 09 10 11 - Fax: +33 (0)2 40 09 10 97 www.manitou.com



This publication provides a description of the configuration versions and options for Manitou products, which may differ for equipment. The equipment presented in this brochure may be part of a series, as an option, or it may not be available, depending on the versions. Manitou reserves the right, at any time and without notice, to amend the specifications described and represented. The specifications provided do not bind the manufacturer. For more details, please contact your Manitou agent. This is not a contractually binding document. The presentation of the products is not contractually binding. List of specifications non-exhaustive. The logos as well as the visual identity of the company are owned by Manitou and cannot be used without authorisation. All rights reserved. The photos and diagrams contained in this brochure are only provided for consultation and information purposes.

MANITOU BF SA - Limited company with board of directors - Share capital: 39,668,399 euros - 857 802 508 RCS Nantes