Technical sheet:

MHT-X 790 ST3A

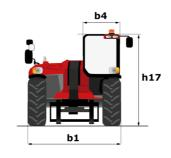


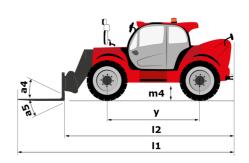


Capacities	Metric		
Max. capacity	9000 kg		
oad center of gravity	c 600 mm		
Max. lifting height	6.80 m		
Maximum outreach	3.70 m		
Weight and dimensions			
Overall length	l1 6.41 m		
Jnladen weight (with forks)	13160 kg		
Ground clearance	m4 0.44 m		
Wheelbase	y 2.87 m		
ength to face of forks	12 5.21 m		
Overall width	b1 2.47 m		
Overall height	h17 2.54 m		
Overall cab width	b4 0.93 m		
Filt-days page			
Filt-down angle	a5 109 °		
External turning radius (over tyres)	Wa1 4.72 m		
Forks length / width / section	l / e / s 1200 mm x 200 mm x	60 mm	
Wheels			
Standard tires	445/65 R22,5		
Number of front wheels / rear wheels	2/2		
Drive wheels (front / rear)	2/2		
Steering mode	2 wheel steer, 4 wheel stee	r, Crab mode	
Engine			
Engine brand	Yanmar		
Engine norm	Stage IIIA		
Engine model	4TN107HT-5SML)F	
Number of cylinders / Capacity of cylinders	4 - 4567 cm³		
.C. Engine power rating / Power	143 Hp / 105 kW		
Max. torque / Engine rotation	602 Nm@1500 rpm		
Engine cooling system	Water		
Battery voltage	12 V		
Drawbar pull	10050 daN		
Transmission			
Transmission type	Hydrostatic		
Number of gears (forward / reverse)	2/2		
Max. travel speed	35 km/h		
Parking brake	Automatic negative park	Automatic negative parking brake	
Service brake		Oil-immersed multi-discs braking on front & rear axles	
Gradeability (laden / unladen)	48.10 % / 37.40	%	
Hydraulics			
Hydraulic pump type	Variable displacemen	it pump	
Hydraulic flow - Pressure	185 l/min - 270 b		
Tank capacities	.301/11111 2701		
Engine oil	13		
Fuel tank	1651		
Noise and vibration	1031		
Noise to environment (LwA)	107 dB		
, ,	107 dB < 2.50 m/s²		
Vibration on hands/arms			
Noise at driving position (LpA) tested following NF EN 12053 norm	75 dB		
Miscellaneous		10	
Cab certification	Cabin ROPS - FOPS I	evel 2	

MHT-X 790 ST3A - Dimensional drawing

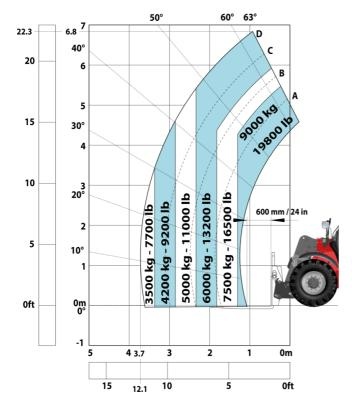




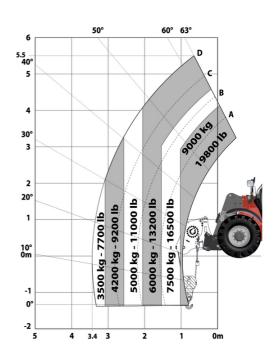


MHT-X 790 ST3A - Load chart

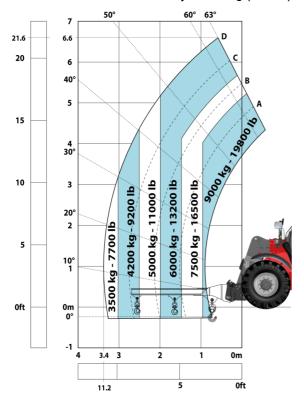
Machine on tires with forks LC 600 mm Metric




Machine on tires with winch 9000 kg (Metric)



Machine on tires with 3-hook jib 9000 kg (Metric)

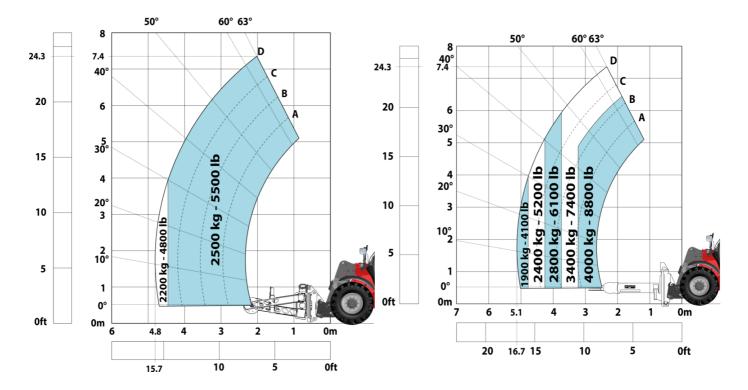


Machine on tires with platform Metric



Machine on tires with tire handler TH 49 (Metric)

Machine on tires with cylinder handler CH 4 (Metric)







Head Office

B.P. 249 - 430 rue de l'Aubinière 44150 Ancenis Cedex - France Tel: +33 (0)2 40 09 10 11 - Fax: +33 (0)2 40 09 10 97 www.manitou.com



This publication provides a description of the configuration versions and options for Manitou products, which may differ for equipment. The equipment presented in this brochure may be part of a series, as an option, or it may not be available, depending on the versions. Manitou reserves the right, at any time and without notice, to amend the specifications described and represented. The specifications provided do not bind the manufacturer. For more details, please contact your Manitou agent. This is not a contractually binding document. The presentation of the products is not contractually binding. List of specifications non-exhaustive. The logos as well as the visual identity of the company are owned by Manitou and cannot be used without authorisation. All rights reserved. The photos and diagrams contained in this brochure are only provided for consultation and information purposes.

MANITOU BF SA - Limited company with board of directors - Share capital: 39,668,399 euros - 857 802 508 RCS Nantes