Technical sheet:

MHT-X 790 ST3A

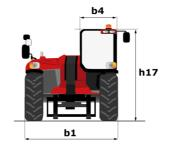


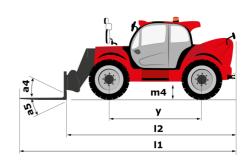


Capacities		Metric
Max. capacity		9000 kg
oad center of gravity	С	600 mm
Max. lifting height		6.80 m
fax. outreach		3.70 m
/eight and dimensions		
verall length	l1	6.41 m
nladen weight (with forks)		13160 kg
Fround clearance	m4	0.44 m
/heelbase	у	2.87 m
ength to face of forks	12	5.21 m
Overall width	b1	2.47 m
Overall height	h17	2.54 m
Overall cab width	b4	0.93 m
ïlt-down angle	a5	109 °
ilt-up angle	a4	15 °
xternal turning radius (over tyres)	Wa1	4.72 m
orks length / width / section	I/e/s	1200 mm x 200 mm / 60 mm
Vheels Control of the		
Standard tires		445/65 R22,5
lumber of front wheels / rear wheels		2 / 2
Drive wheels (front / rear)		2/2
Steering mode		2 wheel steer, 4 wheel steer, Crab mode
ingine Control of the		
ingine brand		Yanmar
ingine norm		Stage IIIA
ingine model		4TN107HT-5SMUF
Number of cylinders / Capacity of cylinders		4 - 4567 cm³
.C. Engine power rating / Power		143 Hp / 105 kW
Max. torque / Engine rotation		602 Nm@1500 rpm
Engine cooling system		Water
Battery voltage		12 V
Drawbar pull		10050 daN
Transmission		
Fransmission type		Hydrostatic
Number of gears (forward / reverse)		2/2
Max. travel speed		35 km/h
Parking brake		Automatic negative parking brake
•		Oil-immersed multi-discs braking on front & rea
Service brake		axles
Gradeability (laden / unladen)		48.10 % / 37.40 %
lydraulics		
lydraulic pump type		Variable displacement pump
lydraulic flow - Pressure		185 l/min - 270 bar
Tank capacities		
ingine oil		13 I
lydraulic oil		151 I
uel tank		165 l
loise and vibration		
Noise at driving position (LpA)		75 dB
Noise to environment (LwA)		107 dB
fibration on hands/arms		< 2.50 m/s²
Miscellaneous		

MHT-X 790 ST3A - Dimensional drawing

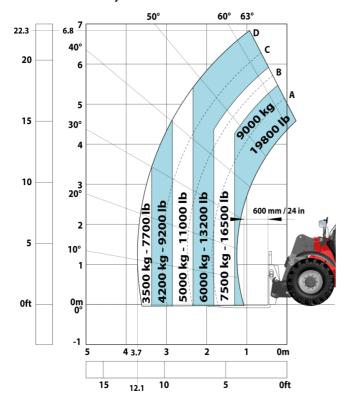




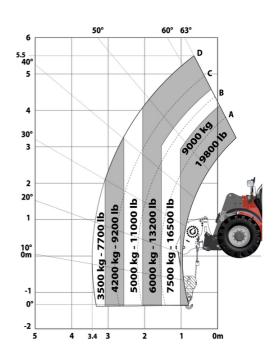


MHT-X 790 ST3A - Load chart

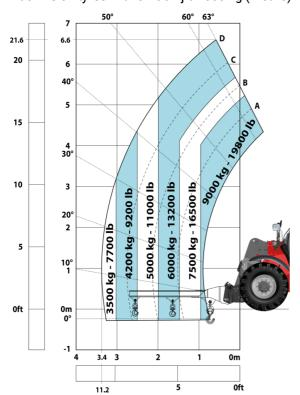
Machine on tyres with forks LC 600 mm Metric



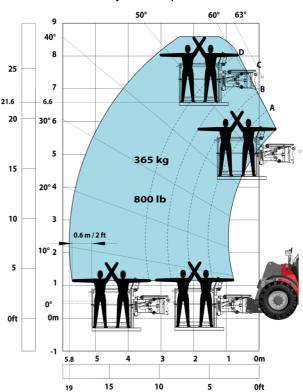
Machine on tyres with winch 9000 kg (Metric)



Machine on tyres with 3-hook jib 9000 kg (Metric)

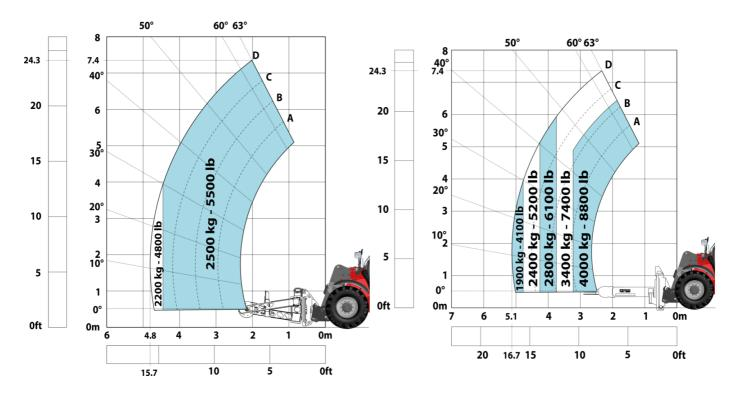


Machine on tyres with platform Metric



Machine on tyres with tyre handler TH 49 (Metric)

Machine on tyres with cylinder handler CH 4 (Metric)







Head Office

B.P. 249 - 430 rue de l'Aubinière 44150 Ancenis Cedex - France Tel: +33 (0)2 40 09 10 11 - Fax: +33 (0)2 40 09 10 97 www.manitou.com



This publication provides a description of the configuration versions and options for Manitou products, which may differ for equipment. The equipment presented in this brochure may be part of a series, as an option, or it may not be available, depending on the versions. Manitou reserves the right, at any time and without notice, to amend the specifications described and represented. The specifications provided do not bind the manufacturer. For more details, please contact your Manitou agent. This is not a contractually binding document. The presentation of the products is not contractually binding. List of specifications non-exhaustive. The logos as well as the visual identity of the company are owned by Manitou and cannot be used without authorisation. All rights reserved. The photos and diagrams contained in this brochure are only provided for consultation and information purposes.

MANITOU BF SA - Limited company with board of directors - Share capital: 39,668,399 euros - 857 802 508 RCS Nantes