Technical sheet :

# **MHT-X 790 ST3A**

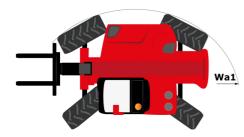


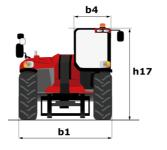


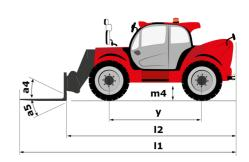
## мнт-х 790 стза Created on 28 April 2024 at 2:32:22 PM UTC

Capacities	Metric
Max. capacity	9000 kg
Load center of gravity	c 600 mm
Max. lifting height	6.80 m
Max. outreach	3.70 m
Weight and dimensions	
Overall length	l1 6.41 m
Unladen weight (with forks)	13160 kg
Ground clearance	
Wheelbase	y 2.87 m
Length to face of forks	l2 5.21 m
Overall width	b1 2.47 m
Overall height	h17 2.54 m
Overall cab width	b4 0.93 m
Tilt-down angle	a5 109 °
Tilt-up angle	a4 15 °
External turning radius (over tyres)	Wa1 4.72 m
Forks length / width / section	l / e / s 1200 mm x 200 mm / 60 mm
Wheels	
Standard tires	445/65 R22,5
Number of front wheels / rear wheels	2/2
Drive wheels (front / rear)	2/2
Steering mode	2 wheel steer, 4 wheel steer, Crab mode
Engine	
Engine brand	Yanmar
Engine norm	Stage IIIA
Engine model	4TN107HT-5SMUF
Number of cylinders / Capacity of cylinders	4 + 4567 cm <sup>3</sup>
I.C. Engine power rating / Power	143 Hp / 105 kW
Max. torque / Engine rotation	602 Nm@1500 грт
Engine cooling system	Water
Battery voltage	12 V
Drawbar pull	10050 daN
Transmission	
Transmission type	Hydrostatic
Number of gears (forward / reverse)	2/2
Max. travel speed	35 km/h
Parking brake	Automatic negative parking brake
Service brake	Oil-immersed multi-discs braking on front & axles
Gradeability (laden / unladen) Hydraulics	48.10 % / 37.40 %
Hydraulic pump type	Variable displacement pump
	185 I/min - 270 bar
Hydraulic flow - Pressure	
Tank capacities	
Engine oil	131
Hydraulic oil	151
Fuel tank	165
Noise and vibration	
Noise at driving position (LpA)	75 dB
Noise to environment (LwA)	107 dB
Vibration on hands/arms	< 2.50 m/s <sup>2</sup>
Miscellaneous	
Safety cab homologation	ROPS - FOPS level 2 cab
Controls	JSM

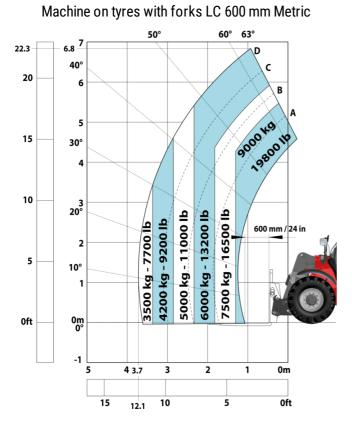
## MHT-X 790 ST3A - Dimensional drawing



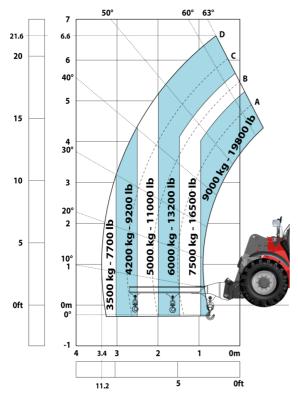




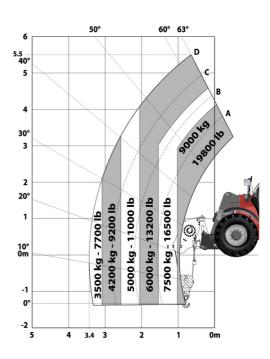
#### MHT-X 790 ST3A - Load chart



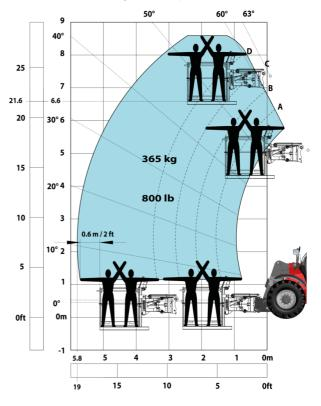
### Machine on tyres with 3-hook jib 9000 kg (Metric)



Machine on tyres with winch 9000 kg (Metric)



Machine on tyres with platform Metric



Machine on tyres with tyre handler TH 49 (Metric) Machine on tyres with cylinder handler CH 4 (Metric) 60° 63° 50° 8 60° 63° 50° 8 40° 7.4 D 24.3 7.4 D 24.3 **40**° С С В В 20 20 6 6 A Α 30° 5 5 30° 15 15 2500 kg - 5500 lb 2400 kg -5200 lb 2800 kg - 6100 lb 3400 kg - 7400 lb 4000 kg - 8800 lb 4 20° 4 20° 1900 kg - 4100 lb 10 3 10 3 2200 kg - 4800 lb 10° 2 2 10° 5 5 1 **0**° 1 0m ∟ 7 0ft **0**° 2 1 6 5.1 4 3 0m 0m ∟ 6 0ft 4.8 4 3 2 1 0m 20 16.7 15 10 5 0ft 5 0ft 10 15.7



Head Office B.P. 249 - 430 rue de l'Aubinière 44150 Ancenis Cedex - France Tel: +33 (0)2 40 09 10 11 - Fax: +33 (0)2 40 09 10 97 www.manitou.com



This publication provides a description of the configuration versions and options for Manitou products, which may differ for equipment. The equipment presented in this brochure may be part of a series, as an option, or it may not be available, depending on the versions. Manitou reserves the right, at any time and without notice, to amend the specifications described and represented. The specifications provided do not bind the manufacturer. For more details, please contact your Manitou agent. This is not a contractually binding document. The presentation of the products is not contractually binding. List of specifications non-exhaustive. The logos as well as the visual identity of the company are owned by Manitou and cannot be used without authorisation. All rights reserved. The photos and diagrams contained in this brochure are only provided for consultation and information purposes.

MANITOU BF SA - Limited company with board of directors - Share capital: 39,668,399 euros - 857 802 508 RCS Nantes