Technical sheet:

MHT-X 790 ST3A

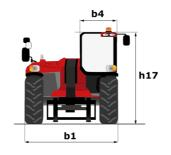


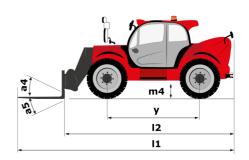


	MHT-X 790 ST3A Created on 3 May 2024 at 4:43:46	r IVI C
Capacities	Metric	
Max. capacity	9000 kg	
Load center of gravity	c 600 mm	
Max. lifting height	6.80 m	
Max. outreach	3.70 m	
Weight and dimensions		
Overall length	l1 6.41 m	
Inladen weight (with forks)	13160 kg	
Ground clearance	m4 0.44 m	
Vheelbase	y 2.87 m	
ength to face of forks	12 5.21 m	
Overall width	b1 2.47 m	
Overall height	h17 2.54 m	
Overall cab width	b4 0.93 m	
ïlt-down angle	a5 109 °	
ïlt-up angle	a4 15 °	
external turning radius (over tyres)	Wa1 4.72 m	
orks length / width / section	I / e / s 1200 mm x 200 mm / 60 mm	
Wheels		
Standard tires	445/65 R22,5	
Number of front wheels / rear wheels	2/2	
Drive wheels (front / rear)	2/2	
Steering mode	2 wheel steer, 4 wheel steer, Crab mo	nde
ingine	2 mileti dieti, i mileti dieti, diab ind	
ingine brand	Yanmar	
ingine norm	Stage IIIA	
Engine model	4TN107HT-SSMUF	
Number of cylinders / Capacity of cylinders	4 - 4567 cm ³	
.C. Engine power rating / Power	143 Hp / 105 kW	
Max. torque / Engine rotation	602 Nm@1500 rpm	
ingine cooling system	Water	
Battery voltage	12 V	
Drawbar pull	10050 daN	
Transmission	10000 0011	
Transmission type	Hydrostatic	
lumber of gears (forward / reverse)	2/2	
Max. travel speed	35 km/h	
Parking brake	Automatic negative parking brake	
	Oil-immersed multi-discs braking on from	
Service brake	axles	t a ice
Gradeability (laden / unladen)	48.10 % / 37.40 %	
tydraulics		
lydraulic pump type	Variable displacement pump	
lydraulic flow - Pressure	185 l/min - 270 bar	
Tank capacities		
ingine oil	13	
lydraulic oil	151 I	
Fuel tank	165	
Noise and vibration		
Noise at driving position (LpA)	75 dB	
Noise to environment (LwA)	107 dB	
/ibration on hands/arms	< 2.50 m/s²	
Viscellaneous Viscellaneous		
Safety cab homologation	ROPS - FOPS level 2 cab	
Controls	JSM	

MHT-X 790 ST3A - Dimensional drawing

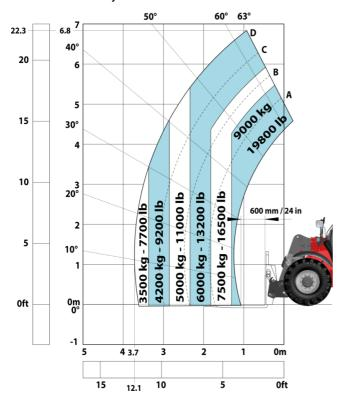




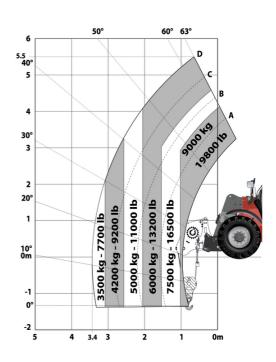


MHT-X 790 ST3A - Load chart

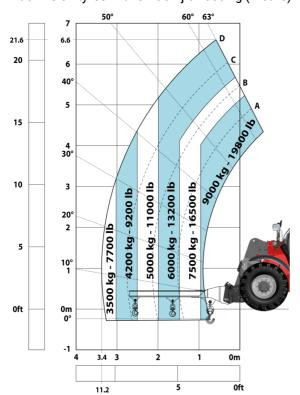
Machine on tyres with forks LC 600 mm Metric



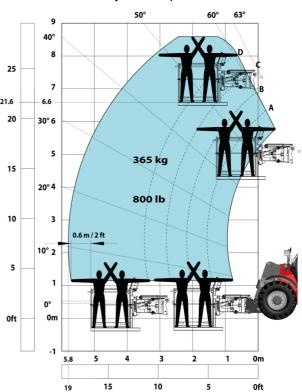
Machine on tyres with winch 9000 kg (Metric)



Machine on tyres with 3-hook jib 9000 kg (Metric)

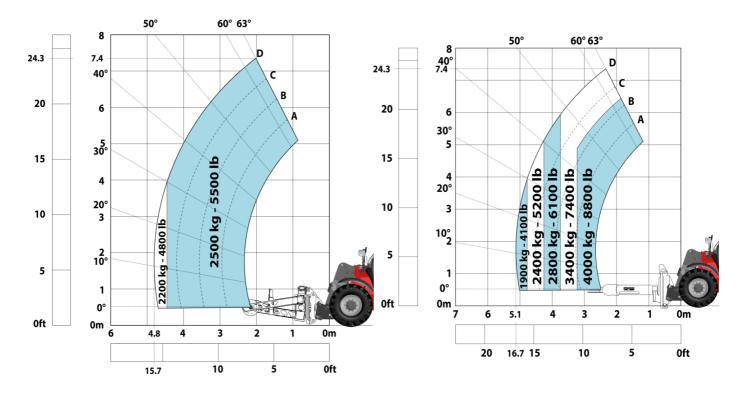


Machine on tyres with platform Metric



Machine on tyres with tyre handler TH 49 (Metric)

Machine on tyres with cylinder handler CH 4 (Metric)







Head Office

B.P. 249 - 430 rue de l'Aubinière 44150 Ancenis Cedex - France Tel: +33 (0)2 40 09 10 11 - Fax: +33 (0)2 40 09 10 97 www.manitou.com



This publication provides a description of the configuration versions and options for Manitou products, which may differ for equipment. The equipment presented in this brochure may be part of a series, as an option, or it may not be available, depending on the versions. Manitou reserves the right, at any time and without notice, to amend the specifications described and represented. The specifications provided do not bind the manufacturer. For more details, please contact your Manitou agent. This is not a contractually binding document. The presentation of the products is not contractually binding. List of specifications non-exhaustive. The logos as well as the visual identity of the company are owned by Manitou and cannot be used without authorisation. All rights reserved. The photos and diagrams contained in this brochure are only provided for consultation and information purposes.

MANITOU BF SA - Limited company with board of directors - Share capital: 39,668,399 euros - 857 802 508 RCS Nantes