Technical sheet:

MHT 10135 ST5

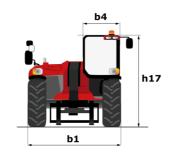


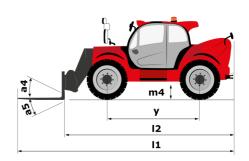


	MHT 10135 ST5 Created on May 2, 2024 at 13	MHT 10135 ST5 Created on May 2, 2024 at 1:56:21 PM UT	
Capacities	Metric		
Max. capacity	13500 kg		
Load center of gravity	c 600 mm		
Max. lifting height	9.60 m		
Max. outreach	5.20 m		
Weight and dimensions			
Overall length	I1 7.35 m		
Unladen weight (with forks)	19900 kg		
Ground clearance	m4 0.43 m		
Wheelbase	y 3.37 m		
Length to face of forks	l2 6.15 m		
Overall width	b1 2.54 m		
Overall height	h17 2.99 m		
Overall cab width	b4 0.95 m		
Tilt-down angle	a5 104°		
Tilt-up angle	a4 12°		
External turning radius (over tyres)	Wa1 5.35 m		
Forks length / width / section	1/e/s 1200 mm x 180 mm / 7	/5 mm	
	a9 9°	3 111111	
Frame leveling corrector Wheels	a5 5		
Standard tires	17,5-R25		
Number of front wheels / rear wheels	2/2		
Drive wheels (front / rear)	2/2		
Steering mode	2 wheel steer, 4 wheel steer,	Crab mode	
Engine			
Engine brand	Yanmar		
Engine norm	Stage V / Tier 4		
Engine model	4TN107FTT-6SMU	ı	
Number of cylinders / Capacity of cylinders	4 - 4567 cm ³		
I.C. Engine power rating / Power	173 Hp / 127 kW		
Max. torque / Engine rotation	805 Nm@1500 rpn	n	
Engine cooling system	Water		
Number of batteries	2		
Battery voltage	12 V		
Drawbar pull	11770 daN		
Transmission			
Transmission type	Hydrostatic		
Number of gears (forward / reverse)	2/2		
Max. travel speed	30 km/h		
Parking brake	Automatic negative parking	ng brake	
Service brake	Oil-immersed multi-discs braking axles	g on front & rear	
Gradeability (laden / unladen)	32.40 % / 55.40 %		
Hydraulics			
Hydraulic pump type	Variable displacement	pump	
Hydraulic flow - Pressure	185 l/min - 350 ba		
Tank capacities	100 //11111 000 00		
Engine oil	13		
Hydraulic oil	290 1		
Fuel tank	3151		
Diesel Exhaust fluid (AdBlue® type)	241		
, , , ,	241		
Miscellaneous	0000-5000110	oob	
Safety cab homologation	ROPS - FOPS level 2	Jau	
Controls	JSM		

MHT 10135 ST5 - Dimensional drawing

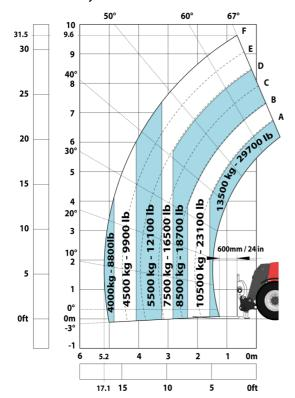




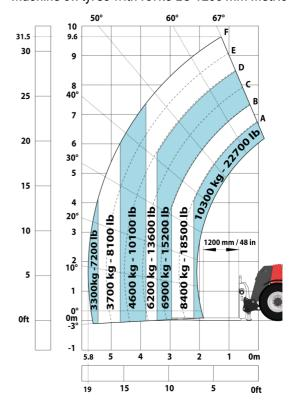


MHT 10135 ST5 - Load chart

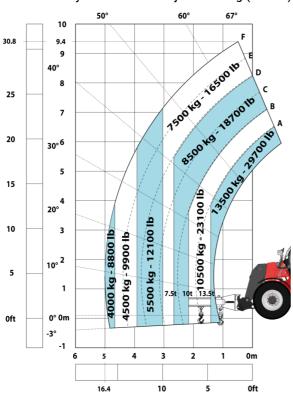
Machine on tyres with forks LC 600 mm Metric



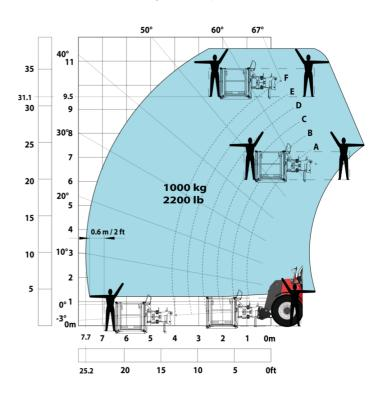
Machine on tyres with forks LC 1200 mm Metric

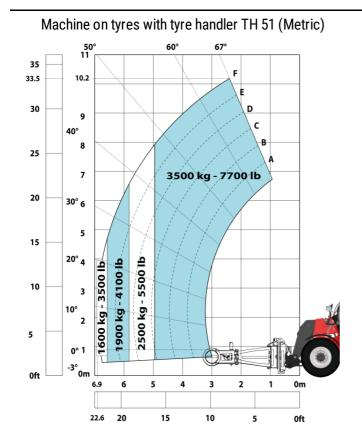


Machine on tyres with 3-hook jib 13500 kg (Metric)

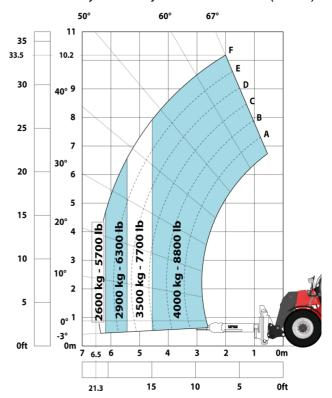


Machine on tyres with platform Metric





Machine on tyres with cylinder handler CH 4 (Metric)



Mining Specifications

MHT 10135 ST5





Head Office

B.P. 249 - 430 rue de l'Aubinière 44150 Ancenis Cedex - France Tel: +33 (0)2 40 09 10 11 - Fax: +33 (0)2 40 09 10 97 www.manitou.com



This publication provides a description of the configuration versions and options for Manitou products, which may differ for equipment. The equipment presented in this brochure may be part of a series, as an option, or it may not be available, depending on the versions. Manitou reserves the right, at any time and without notice, to amend the specifications described and represented. The specifications provided do not bind the manufacturer. For more details, please contact your Manitou agent. This is not a contractually binding document. The presentation of the products is not contractually binding. List of specifications non-exhaustive. The logos as well as the visual identity of the company are owned by Manitou and cannot be used without authorisation. All rights reserved. The photos and diagrams contained in this brochure are only provided for consultation and information purposes.

MANITOU BF SA - Limited company with board of directors - Share capital: 39,668,399 euros - 857 802 508 RCS Nantes