Technical sheet:

MHT 10160 ST5

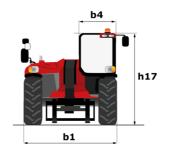


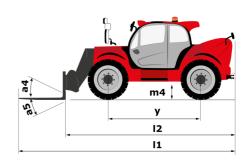


	MHT 10160 ST5 Created on July 3, 2025 at 10:01 PM C
Capacities	Imperial
Max. capacity	35274 lb
Load center of gravity	c 24 in
Max. lifting height	31 ft 6 in
Maximum outreach	17 ft 1 in
Weight and dimensions	
Overall length	l1 24 ft 1 in
Unladen weight (with forks)	45658 lb
Ground clearance	m4 1 ft 5 in
Wheelbase	y 11 ft 1 in
Length to face of forks	12 20 ft 2 in
Overall width	b1 8 ft 2 in
Overall height	h17 9 ft 10 in
Overall cab width	b4 3 ft 1 in
Tilt-up angle	a4 12°
Tilt-down angle	a5 104 °
External turning radius (over tyres)	Wa1 17 ft 1 in
	1/e/s 47 in x 7 in x 3 in
Forks length / width / section	a9 9°
Frame leveling corrector	a9 9
Wheels	17.5.005
Standard tires	17,5-R25
Number of front wheels / rear wheels	2/2
Drive wheels (front / rear)	2/2
Steering mode	2 wheel steer, 4 wheel steer, Crab mode
Engine	
Engine brand	Yanmar
Engine norm	Stage V, Tier 4
Engine model	4TN107FTT-6SMU1
Number of cylinders / Capacity of cylinders	4 - 279 in ³
I.C. Engine power rating / Power	173 Hp / 127 kW
Max. torque / Engine rotation	594 ft/lbs@1500 rpm
Engine cooling system	Water
Number of batteries	2
Battery voltage	12 V
Drawbar pull	11770 daN
Transmission	
Transmission type	Hydrostatic
Number of gears (forward / reverse)	2/2
Max. travel speed	19 mph
Parking brake	Automatic negative parking brake
Service brake	Oil-immersed multi-discs braking on front & rea axles
Gradeability (laden / unladen)	32.40 % / 55.40 %
Hydraulics	52.10.07.00.10.0
Hydraulic pump type	Variable displacement pump
Hydraulic flow - Pressure	45 US gpm - 5076 PSI
Tank capacities	10 00 gp.m 0070 10.
Engine oil	3 US gal
Fuel tank	83 US gal
Diesel Exhaust fluid (AdBlue® type)	6 US gal
Noise and vibration	v vo ydl
	100 40
Noise to environment (LwA)	108 dB
Vibration on hands/arms	< 2.50 m/s²
Miscellaneous	
Cab certification	Cabin ROPS - FOPS level 2
Controls	JSM
Attachment recognition system (E-Reco)	Standard

MHT 10160 ST5 - Dimensional drawing

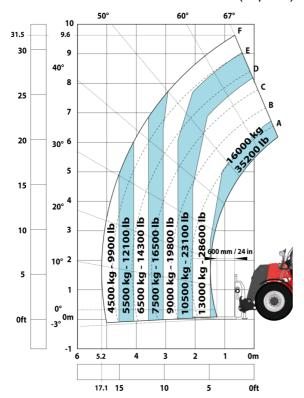




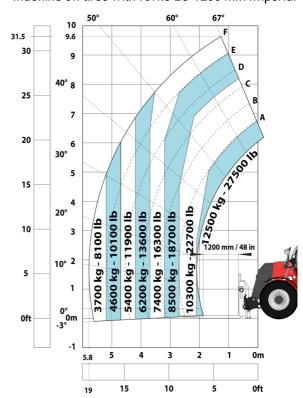


MHT 10160 ST5 - Load chart

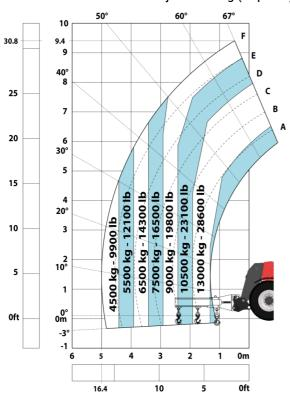
Machine on tires with forks LC 600 mm (Imperial)



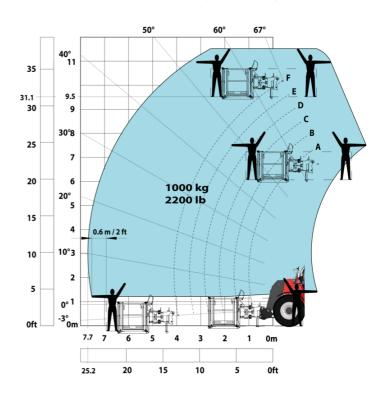
Machine on tires with forks LC 1200 mm Imperial



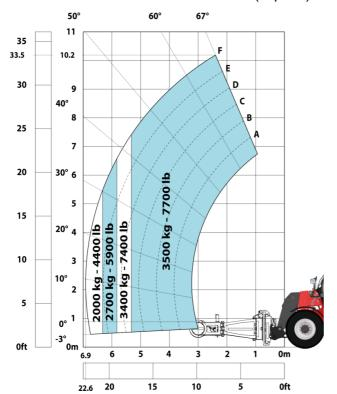
Machine on tires with 3-hook jib 16000 kg (Imperial)



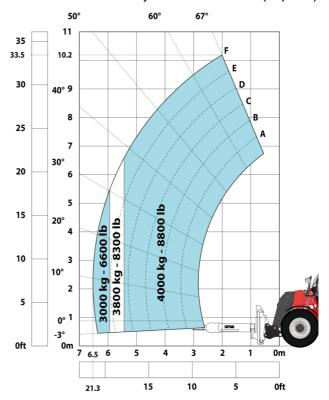
Machine on tires with platform Imperial



Machine on tires with tire handler TH 51 (Imperial)



Machine on tires with cylinder handler CH 4 (Imperial)







Head Office

B.P. 249 - 430 rue de l'Aubinière 44150 Ancenis Cedex - France Tel: +33 (0)2 40 09 10 11 - Fax: +33 (0)2 40 09 10 97 www.manitou.com



This publication provides a description of the configuration versions and options for Manitou products, which may differ for equipment. The equipment presented in this brochure may be part of a series, as an option, or it may not be available, depending on the versions. Manitou reserves the right, at any time and without notice, to amend the specifications described and represented. The specifications provided do not bind the manufacturer. For more details, please contact your Manitou agent. This is not a contractually binding document. The presentation of the products is not contractually binding. List of specifications non-exhaustive. The logos as well as the visual identity of the company are owned by Manitou and cannot be used without authorisation. All rights reserved. The photos and diagrams contained in this brochure are only provided for consultation and information purposes.

MANITOU BF SA - Limited company with board of directors - Share capital: 39,668,399 euros - 857 802 508 RCS Nantes