Technical sheet:

MHT 11250 ST5

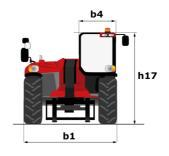


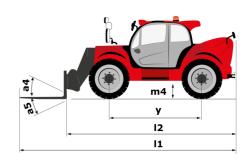


	MHT 11250 ST5 Create	MHT 11250 ST5 Created on May 4, 2024 at 3:45:26 PM UTC	
Capacities		Metric	
Max. capacity		24999 kg	
Load center of gravity	C	900 mm	
Max. lifting height		10.60 m	
Max. outreach		6 m	
Weight and dimensions			
Overall length	l1	8.92 m	
Unladen weight (with forks)		31610 kg	
Ground clearance	m4	0.47 m	
Wheelbase	y	4.10 m	
Length to face of forks	12	7.12 m	
Overall width	b1	2.80 m	
Overall height	h17	3.07 m	
Overall cab width	b4	0.95 m	
Tilt-down angle	a5	106 °	
	a4	10°	
Tilt-up angle		5.50 m	
External turning radius (over tyres)	Wa1		
Forks length / width / section	I/e/s	1800 mm x 220 mm / 100 mm	
Frame leveling corrector	a9	10 °	
Wheels			
Standard tires		18.00 R25	
Number of front wheels / rear wheels		2 / 2	
Drive wheels (front / rear)		2/2	
Steering mode		2 wheel steer, 4 wheel steer, Crab mode	
Engine			
Engine brand		Yanmar	
Engine norm		Stage V / Tier 4	
Engine model		4TN107FTT-6SMU2	
Number of cylinders / Capacity of cylinders		4 - 4567 cm³	
I.C. Engine power rating / Power		211 Hp / 155 kW	
Max. torque / Engine rotation		805 Nm@1500 rpm	
Engine cooling system		Water	
Number of batteries		2	
Battery voltage		12 V	
Drawbar pull		20400 daN	
Transmission			
Transmission type		Hydrostatic	
Number of gears (forward / reverse)		2 / 2	
Max. travel speed		25 km/h	
Parking brake		Automatic negative parking brake	
Service brake	Oi	l-immersed multi-discs braking on front & rear axles	
Gradeability (laden / unladen)		31.50 % / 57.70 %	
Hydraulics			
Hydraulic pump type		Variable displacement pump	
Hydraulic flow - Pressure		275 I/min - 350 bar	
Tank capacities			
Engine oil		13	
Hydraulic oil		290 I	
Fuel tank		315 I	
Diesel Exhaust fluid (AdBlue® type)		241	
Noise and vibration			
Noise at driving position (LpA)		75 dB	
Noise to environment (LwA)		109 dB	
Vibration on hands/arms		< 2.50 m/s²	
Miscellaneous			
Safety cab homologation		ROPS - FOPS level 2 cab	
Controls		JSM	
Attachment recognition system (E-Reco)		Standard	

MHT 11250 ST5 - Dimensional drawing

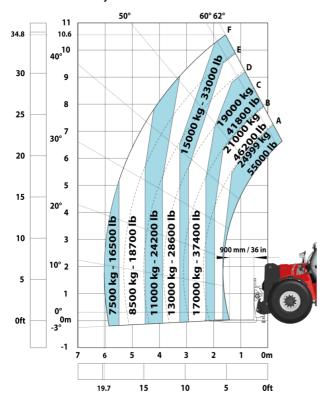







MHT 11250 ST5 - Load chart

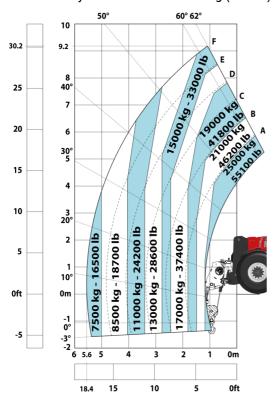
Machine on tyres with forks LC 900 mm Metric



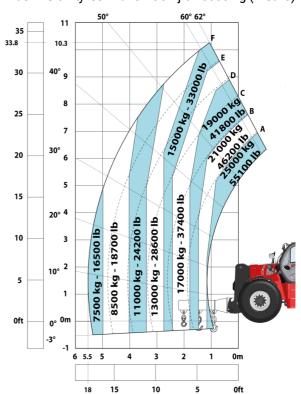
Machine on tyres with forks LC 1200 mm Metric



Machine on tyres with winch 25000 kg (Metric)

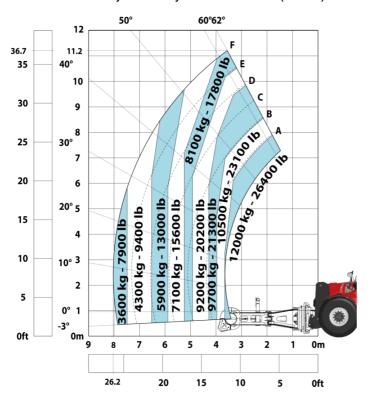


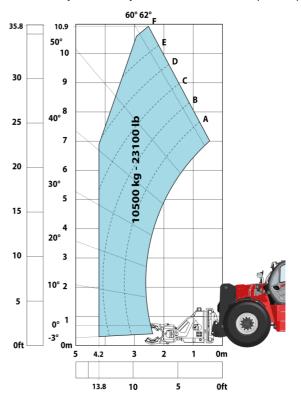
Machine on tyres with 3-hook jib 25000 kg (Metric)



Machine on tyres with tyre handler TH 63 (Metric)

Machine on tyres with cylinder handler CH 10 (Metric)









Head Office

B.P. 249 - 430 rue de l'Aubinière 44150 Ancenis Cedex - France Tel: +33 (0)2 40 09 10 11 - Fax: +33 (0)2 40 09 10 97 www.manitou.com



This publication provides a description of the configuration versions and options for Manitou products, which may differ for equipment. The equipment presented in this brochure may be part of a series, as an option, or it may not be available, depending on the versions. Manitou reserves the right, at any time and without notice, to amend the specifications described and represented. The specifications provided do not bind the manufacturer. For more details, please contact your Manitou agent. This is not a contractually binding document. The presentation of the products is not contractually binding. List of specifications non-exhaustive. The logos as well as the visual identity of the company are owned by Manitou and cannot be used without authorisation. All rights reserved. The photos and diagrams contained in this brochure are only provided for consultation and information purposes.

MANITOU BF SA - Limited company with board of directors - Share capital: 39,668,399 euros - 857 802 508 RCS Nantes