Technical sheet :

MHT 790 ST5

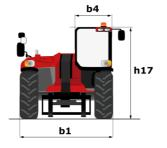


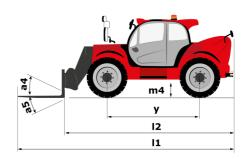


Capacities		Metric
Max. capacity		9000 kg
Load center of gravity	c	600 mm
Vax. lifting height	C.	6.80 m
Max. untreach		
		3.70 m
Weight and dimensions		
Dverall length	11	6.41 m
Jnladen weight (with forks)		13160 kg
Ground clearance	m4	0.44 m
Vheelbase	У	2.87 m
ength to face of forks	12	5.21 m
Overall width	b1	2.47 m
Overall height	h17	2.54 m
Dverall cab width	b4	0.93 m
Filt-down angle	а5	109 °
Filt-up angle	a4	15 °
External turning radius (over tyres)	Wa1	4.72 m
Forks length / width / section	l / e / s	1200 mm x 200 mm / 60 mm
Wheels		
Number of front wheels / rear wheels		2/2
Drive wheels (front / rear)		2/2
Steering mode		2 wheel steer, 4 wheel steer, Crab mode
Engine		2 wheel steel, 4 wheel steel, olab mode
Engine brand		Yanmar
5		
Engine norm		Stage V / Tier 4
Engine model		4TN107FHT-5SMUF
Number of cylinders / Capacity of cylinders		4 - 4567 cm ³
.C. Engine power rating / Power		143 Hp / 105 kW
Max. torque / Engine rotation		602 Nm@1500 rpm
Engine cooling system		Water
Battery voltage		12 V
Drawbar pull		10050 daN
Transmission		
Fransmission type		Hydrostatic
Number of gears (forward / reverse)		2 / 2
Max. travel speed		35 km/h
Parking brake		Automatic negative parking brake
Service brake	Oil-	immersed multi-discs braking on front & rea axles
Gradeability (laden / unladen)		48.10 % / 37.40 %
Hydraulics		
- Hydraulic pump type		Variable displacement pump
Hydraulic flow - Pressure		185 l/min - 270 bar
Fank capacities		
Engine oil		13
Hydraulic oil		151
Fuel tank		1651
Diesel Exhaust fluid (AdBlue® type)		20
		201
Noise and vibration		
Noise at driving position (LpA)		75 dB
Noise to environment (LwA)		107 dB
/ibration on hands/arms		< 2.50 m/s²
Viscellaneous		
Safety cab homologation		ROPS - FOPS level 2 cab

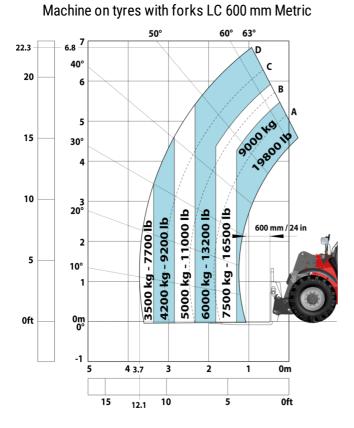
MHT 790 ST5 - Dimensional drawing



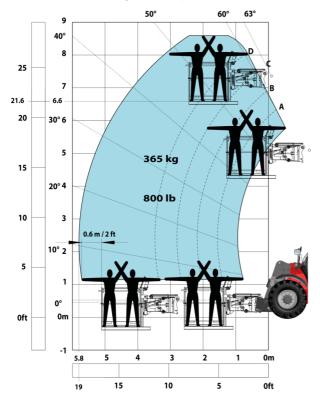




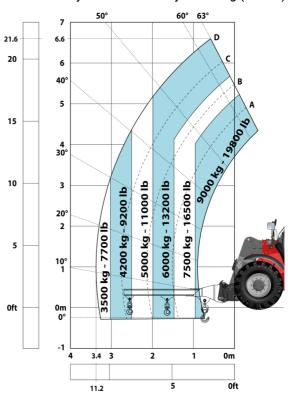
MHT 790 ST5 - Load chart



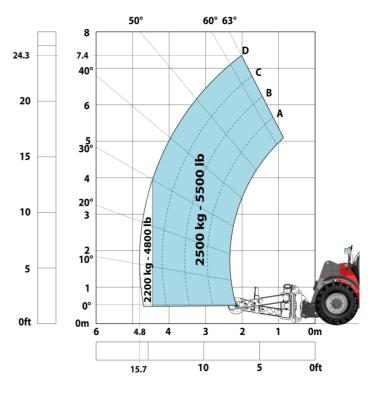
Machine on tyres with platform Metric



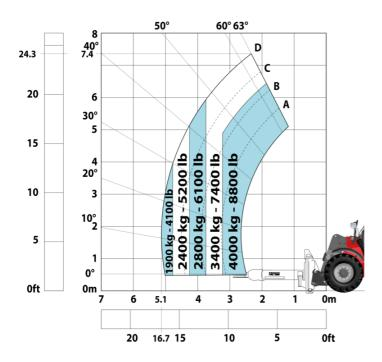
Machine on tyres with 3-hook jib 9000 kg (Metric)



Machine on tyres with tyre handler TH 49 (Metric)



Machine on tyres with cylinder handler CH 4 (Metric)





Head Office B.P. 249 - 430 rue de l'Aubinière 44150 Ancenis Cedex - France Tel: +33 (0)2 40 09 10 11 - Fax: +33 (0)2 40 09 10 97 www.manitou.com



This publication provides a description of the configuration versions and options for Manitou products, which may differ for equipment. The equipment presented in this brochure may be part of a series, as an option, or it may not be available, depending on the versions. Manitou reserves the right, at any time and without notice, to amend the specifications described and represented. The specifications provided do not bind the manufacturer. For more details, please contact your Manitou agent. This is not a contractually binding document. The presentation of the products is not contractually binding. List of specifications non-exhaustive. The logos as well as the visual identity of the company are owned by Manitou and cannot be used without authorisation. All rights reserved. The photos and diagrams contained in this brochure are only provided for consultation and information purposes.

MANITOU BF SA - Limited company with board of directors - Share capital: 39,668,399 euros - 857 802 508 RCS Nantes