Technical sheet:

# **MHT 790 ST5**

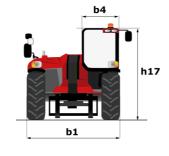


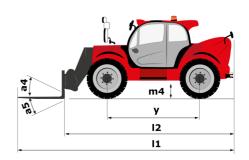


	MH 1 790515 Greated Oil May 20, 2024 at 3.33.37 P	
Capacities	Metric	
Max. capacity	9000 kg	
Load center of gravity	c 600 mm	
Max. lifting height	6.80 m	
Max. outreach	3.70 m	
Weight and dimensions		
Overall length	l1 6.41 m	
Unladen weight (with forks)	13160 kg	
Ground clearance	m4 0.44 m	
Wheelbase	y 2.87 m	
ength to face of forks	l2 5.21 m	
Overall width	b1 2.47 m	
Overall height	h17 2.54 m	
Overall cab width	b4 0.93 m	
Filt-down angle	a5 109°	
Tilt-up angle	a4 15°	
External turning radius (over tyres)	Wa1 4.72 m	
Forks length / width / section	I / e / s 1200 mm x 200 mm / 60 mm	
Wheels		
Number of front wheels / rear wheels	2/2	
Drive wheels (front / rear)	2/2	
Steering mode	2 wheel steer, 4 wheel steer, Crab mod	de
Engine		
Engine brand	Yanmar	
Engine norm	Stage V / Tier 4	
Engine model	4TN107FHT-SSMUF	
Number of cylinders / Capacity of cylinders	4 - 4567 cm³	
I.C. Engine power rating / Power	143 Hp / 105 kW	
Max. torque / Engine rotation	602 Nm@1500 rpm	
Engine cooling system	Water	
Battery voltage	12 V	
Drawbar pull	10050 daN	
Transmission	10000 duit	
Transmission type	Hydrostatic	
Number of gears (forward / reverse)	2/2	
Max. travel speed	35 km/h	
Parking brake	Automatic negative parking brake	
Service brake	Oil-immersed multi-discs braking on front axles	& rea
Gradeability (laden / unladen)	48.10 % / 37.40 %	
Hydraulics	-U.10 / U.10	
Hydraulic pump type	Variable displacement pump	
Hydraulic flow - Pressure	185 l/min - 270 bar	
Tank capacities	103 I/IIIII - 270 Dai	
Engine oil	13	
	100	
Hydraulic oil Fuel tank	1511	
	165	
Diesel Exhaust fluid (AdBlue® type) Noise and vibration	201	
Noise and vioration  Noise at driving position (LpA)	75 dB	
Noise at driving position (LpA)  Noise to environment (LwA)		
. ,	107 dB	
Vibration on hands/arms	< 2.50 m/s <sup>2</sup>	
Miscellaneous	page regal to t	
Safety cab homologation	ROPS - FOPS level 2 cab	

## MHT 790 ST5 - Dimensional drawing

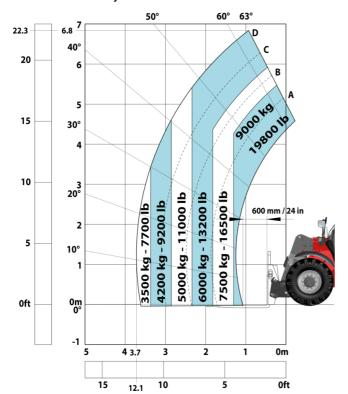




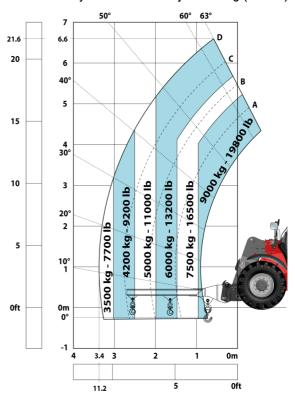


#### MHT 790 ST5 - Load chart

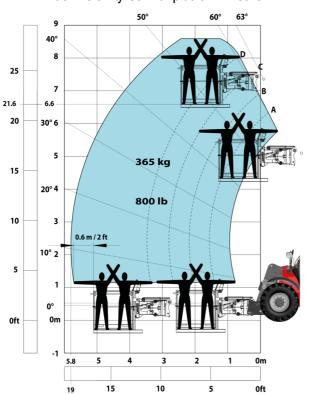
#### Machine on tyres with forks LC 600 mm Metric



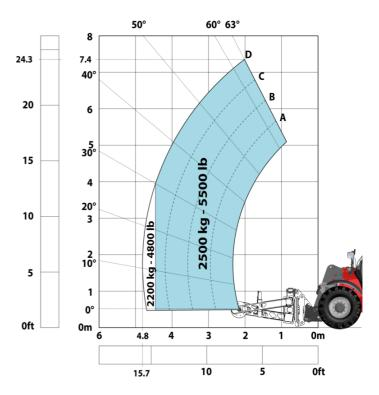
### Machine on tyres with 3-hook jib 9000 kg (Metric)



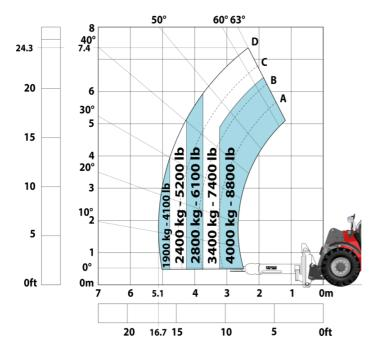
Machine on tyres with platform Metric



Machine on tyres with tyre handler TH 49 (Metric)



Machine on tyres with cylinder handler CH 4 (Metric)







#### **Head Office**

B.P. 249 - 430 rue de l'Aubinière 44150 Ancenis Cedex - France Tel: +33 (0)2 40 09 10 11 - Fax: +33 (0)2 40 09 10 97 www.manitou.com



This publication provides a description of the configuration versions and options for Manitou products, which may differ for equipment. The equipment presented in this brochure may be part of a series, as an option, or it may not be available, depending on the versions. Manitou reserves the right, at any time and without notice, to amend the specifications described and represented. The specifications provided do not bind the manufacturer. For more details, please contact your Manitou agent. This is not a contractually binding document. The presentation of the products is not contractually binding. List of specifications non-exhaustive. The logos as well as the visual identity of the company are owned by Manitou and cannot be used without authorisation. All rights reserved. The photos and diagrams contained in this brochure are only provided for consultation and information purposes.

MANITOU BF SA - Limited company with board of directors - Share capital: 39,668,399 euros - 857 802 508 RCS Nantes