Technical sheet :

MRT 1845 115

VISION

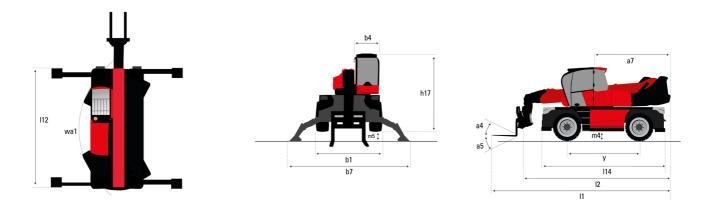




NRT 1845 115 Created on December 21, 2024 at 2:14 AM U	MRT 1845 115	Created on	December 21	, 2024 at 2:14	1 AM UTC
---	--------------	------------	-------------	----------------	----------

Capacities	Metric	
Max. capacity	4500 kg	
Max. lifting height	4300 kg 18 m	
Max. outreach	15.00 m	
	15.20 11	
Weight and dimensions		
Overall length (with forks)	l1 7.26 m	
Length to face of forks	l2 6.06 m	
Overall width	b1 2.42 m	
Overall height	h17 3.04 m	
Overall cab width	b4 0.96 m	
Ground clearance	m4 0.37 m	
Wheelbase	y 2.43 m	
Tilt-up angle	a4 10 °	
Tilt-down angle	a5 107 °	
Turret rotation / rotation (Max.)	400 ° or 360 °	
Overall weight	14100 kg	
Forks length / width / section	l / e / s 1200 mm x 125 mm x 50	mm
Wheels		
Standard tires	405/70-20	
Drive wheels (front / rear)	2/2	
Steering mode	2 wheel steer, 4 wheel steer, C	crab mod
Stabilisers		
Stabilizers Type	Wing Type	
Controls with stabs	Stabs Commands Individual or Si	imultaner
Engine		mananeo
Engine brand	Deutz	
Engine norm	Stage V / Tier 4	
	TCD 3.6 L4	
Engine model		
I.C. Engine power rating / Power	116 Hp / 85 kW	
Max. torque / Engine rotation (min)	460 Nm @ 1600 rpm	
Number of cylinders - Capacity of cylinders	4 - 3620 cm ³	
Engine cooling system	Water cooled	
Electric circuit		
Number of batteries / Battery voltage	2 x 12 V	
12V Battery capacity	120 Ah	
Battery starting current	(EN)850 A	
Transmission		
Transmission type	Hydrostatic	
Number of gears (forward / reverse)	2/2	
Max. travel speed	40 km/h	
Drawbar pull	9700 daN	
Parking brake	Automatic negative parking	j brake
Service brake	Oil-immersed multi-discs braking o	on front &
	axles	
Performances		
Gradeability (laden / unladen)	46.60 % / 50.90 %	
Hydraulics		
Hydraulic pump type	Variable displacement pu	ump
Hydraulic flow	116 l/min	
Hydraulic Pressure	275 bar	
Tank capacities		
Engine oil	111	
uel tank	130	
Diesel Exhaust fluid (AdBlue® type)	111	
Noise and vibration		
Noise at driving position (LpA)	68 dB	
Noise to environment (LwA)	106 dB	
Vibration on hands/arms	< 2.50 m/s ²	
Miscellaneous	< 2.30 III/S*	
Steering wheels (front / rear)	2/2	
Controls	2 Joysticks	10
Safety cab homologation	Cabin ROPS - FOPS level	:12

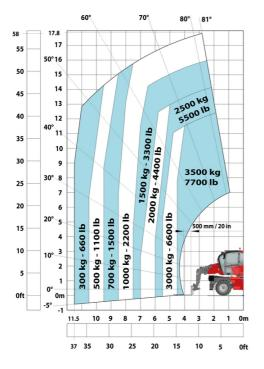
MRT 1845 115 - Dimensional drawing




Other data		Metric
Length of frame	114	4.67 m
Wheelbase	у	2.43 m
Ground clearance	m4	0.37 m
Counterweight offset (turret at 90Ű)	а7	2.50 m
Tilt-up angle	a4	10 °
Tilt-down angle	a5	107 °
Overall length at stabilisers	112	4.41 m
External turning radius (over tyres)	Wa1	3.92 m
Overall width with stabilisers extended	b7	4.01 m
Overall height	h17	3.04 m
Ground clearance under front tires on stabilizers	m5	0.18 m

MRT 1845 115 - Load chart

Machine on tires with forks Metric



Machine on lowered stabilisers with forks Metric



70°

80° 81°

3500 kg - 7700 lb

2000 kg - 4400 lb 2500 kg - 5500 lb

1000 kg - 2200 lb 1500 kg - 3300 lb

16 15.1 14 13 12 11 10 9

500 kg - 1100 lb 700 kg - 1500/lb 4000 kg - 8800 lb

 0m

0ft

Machine on lowered stabilisers with winch 5000 kg Metric

Machine on lowered stabilisers with 4000 kg jib (Metric)

60°

50°

0°

0m

-5° -1

20° 7

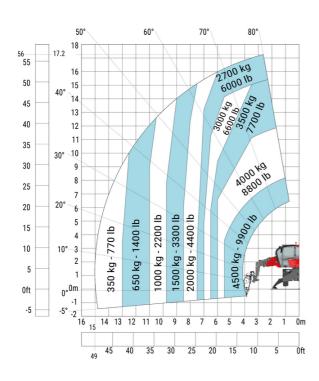
10° 4

30°¹¹


40°15

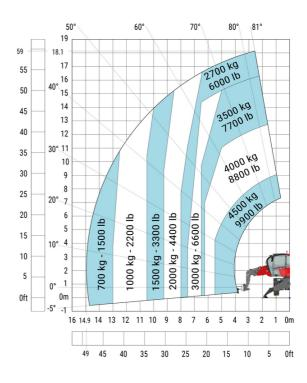
18.1

0ft

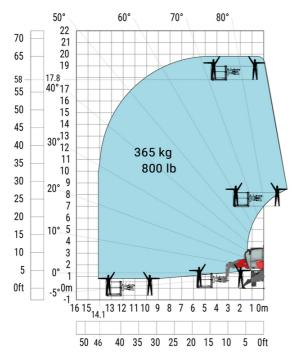


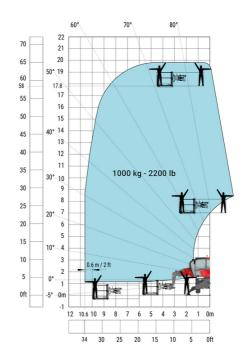






Machine on lowered stabilisers with 365 kg platform Metric Machine on lowered stabilisers with 1000 kg platform Metric







Head Office B.P. 249 - 430 rue de l'Aubinière 44150 Ancenis Cedex - France Tel: +33 (0)2 40 09 10 11 - Fax: +33 (0)2 40 09 10 97 www.manitou.com



This publication provides a description of the configuration versions and options for Manitou products, which may differ for equipment. The equipment presented in this brochure may be part of a series, as an option, or it may not be available, depending on the versions. Manitou reserves the right, at any time and without notice, to amend the specifications described and represented. The specifications provided do not bind the manufacturer. For more details, please contact your Manitou agent. This is not a contractually binding document. The presentation of the products is not contractually binding. List of specifications non-exhaustive. The logos as well as the visual identity of the company are owned by Manitou and cannot be used without authorisation. All rights reserved. The photos and diagrams contained in this brochure are only provided for consultation and information purposes.

MANITOU BF SA - Limited company with board of directors - Share capital: 39,668,399 euros - 857 802 508 RCS Nantes