Technical sheet:

MRT 1845 115

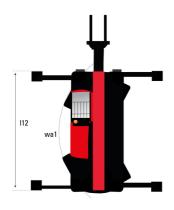
VISION

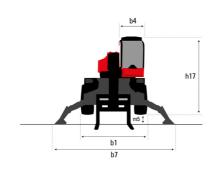


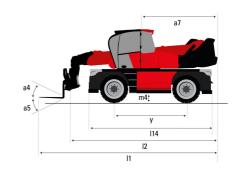


	MRT 1845 115 Created on August 12, 2025 at 2:5	_
Capacities	Metric	
lax. capacity	4500 kg	
ax. lifting height	18 m	
aximum outreach	15.20 m	
leight and dimensions		
verall length (with forks)	l1 7.26 m	
ength to face of forks	12 6.06 m	
verall width	b1 2.42 m	
verall height	h17 3.04 m	
verall cab width	b4 0.96 m	
round clearance	m4 0.37 m	
heelbase	y 2.43 m	
It-up angle	a4 10 °	
It-down angle	a5 107°	
urret rotation / rotation (Max.)	400 ° or 360 °	
verall weight	14100 kg	
orks length / width / section	I / e / s 1200 mm x 125 mm x 50 mm	
heels	17 e / S 1200 Hilli X 123 Hilli X 30 Hilli	
	405/70.20	
andard tires	405/70-20	
rive wheels (front / rear)	2/2	
teering mode	2 wheel steer, 4 wheel steer, Crab r	node
tabilisers		
abilizers Type	Wing Type	
ontrols with stabs	Stabs Commands Individual or Simult	aneous
ngine		
ngine brand	Deutz	
ngine norm	Stage V, Tier 4	
ngine model	TCD 3.6 L4	
C. Engine power rating / Power	116 Hp / 85 kW	
lax. torque / Engine rotation (min)	460 Nm @ 1600 rpm	
umber of cylinders - Capacity of cylinders	4 - 3620 cm³	
ngine cooling system	Water cooled	
lectric circuit		
umber of batteries / Battery voltage	2 x 12 V	
2V Battery capacity	120 Ah	
attery starting current	(EN)850 A	
ransmission	(4.7)	
ransmission type	Hydrostatic	
umber of gears (forward / reverse)	2/2	
ax. travel speed	40 km/h	
rawbar pull	9700 daN	
arking brake	Automatic negative parking brak	
ervice brake	Oil-immersed multi-discs braking on fro axles	int & re
erformances		
radeability (laden / unladen)	46.60 % / 50.90 %	
ydraulics	+0.00 % 7 30.20 %	
•	Veriable displacement nump	
ydraulic pump type	Variable displacement pump	
ydraulic flow	116 l/min	
ydraulic Pressure	275 bar	
ank capacities		
ngine oil	111	
uel tank	130	
esel Exhaust fluid (AdBlue® type)	11	
oise and vibration		
oise at driving position (LpA)	68 dB	
oise to environment (LwA)	106 dB	
bration on hands/arms	< 2.50 m/s²	
iscellaneous		
teering wheels (front / rear)	2/2	
ontrols	2 Joysticks	
ab certification	Cabin ROPS - FOPS level 2	
ttachment recognition system (E-Reco)	Standard	

MRT 1845 115 - Dimensional drawing








Other data		
Length of frame		
Wheelbase		
Ground clearance		
Counterweight offset (turret at 90°)		
Tilt-up angle		
Tilt-down angle		
Overall length at stabilisers		
External turning radius (over tyres)		
Overall width with stabilisers extended		
Overall height		
Ground clearance under front tires on stabilizers		

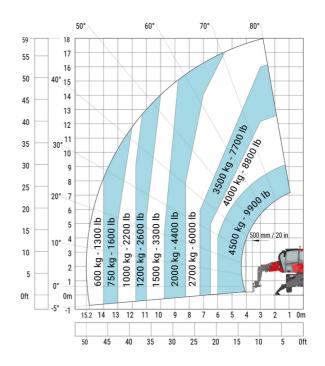
	Metric
l14	4.67 m
у	2.43 m
m4	0.37 m
a7	2.50 m
a4	10 °
a5	107 °
l12	4.41 m
Wa1	3.92 m
b7	4.01 m
h17	3.04 m
m5	0.18 m

MRT 1845 115 - Load chart

Machine on tires with forks Metric

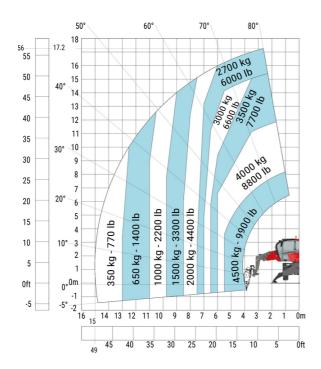


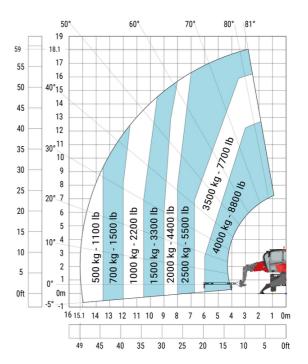
Machine on lowered stabilisers with forks Metric



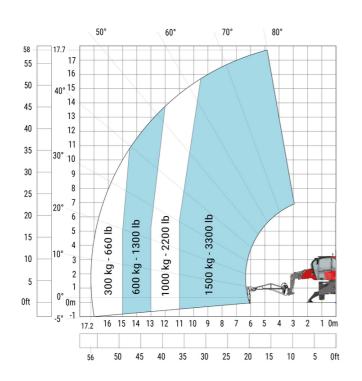
Machine on lowered stabilisers with winch 5000 kg Metric

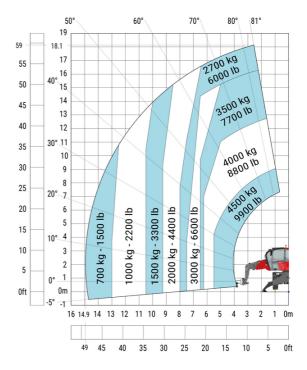
Machine on lowered stabilisers with 4000 kg jib (Metric)



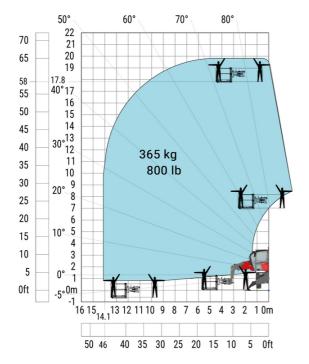


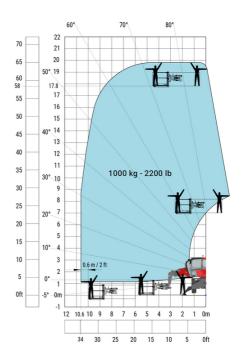
Machine on lowered stabilisers with 1500 kg jib with winch Machine on lowered stabilisers with hook 5000 kg (Metric) (Metric)





Machine on lowered stabilisers with 365 kg platform Metric Machine on lowered stabilisers with 1000 kg platform Metric









Head Office

B.P. 249 - 430 rue de l'Aubinière 44150 Ancenis Cedex - France Tel: +33 (0)2 40 09 10 11 - Fax: +33 (0)2 40 09 10 97 www.manitou.com



This publication provides a description of the configuration versions and options for Manitou products, which may differ for equipment. The equipment presented in this brochure may be part of a series, as an option, or it may not be available, depending on the versions. Manitou reserves the right, at any time and without notice, to amend the specifications described and represented. The specifications provided do not bind the manufacturer. For more details, please contact your Manitou agent. This is not a contractually binding document. The presentation of the products is not contractually binding. List of specifications non-exhaustive. The logos as well as the visual identity of the company are owned by Manitou and cannot be used without authorisation. All rights reserved. The photos and diagrams contained in this brochure are only provided for consultation and information purposes.

MANITOU BF SA - Limited company with board of directors - Share capital: 39,668,399 euros - 857 802 508 RCS Nantes