Technical sheet:

MRT 1845 115

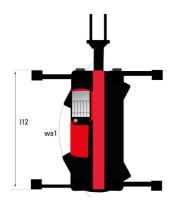
VISION

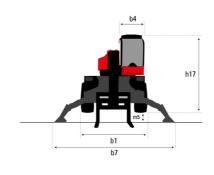


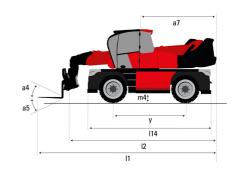


- III	MRT 1845 115 Created on April 29, 2024 at 4:31:43 PM
Capacities	Imperial
Max. capacity	9921 lb
Max. lifting height	59 ft 1 in
Max. outreach	49 ft 10 in
Veight and dimensions	
verall length (with forks)	l1 23 ft 10 in
ength to face of forks	l2 19 ft 11 in
verall width	b1 7 ft 11 in
Overall height	h17 10 ft
Overall cab width	b4 3 ft 2 in
Ground clearance	m4 1 ft 3 in
Vheelbase	y 8 ft
ïlt-up angle	a4 10 °
ilt-down angle	a5 107°
Turret rotation / rotation (Max.)	400 ° or 360 °
Overall weight	31085 lb
orks length / width / section	I / e / s 47 in x 5 in x 2 in
vheels	
tandard tires	405/70-20
rive wheels (front / rear)	2/2
teering mode	2 wheel steer, 4 wheel steer, Crab mode
Stabilisers	
Stabs Type	Wing Type
Controls with stabs	Stabs Commands Individual or Simultaneous
ingine	
ngine brand	Deutz
ngine norm	Stage V / Tier 4
ngine model	TCD 3.6 L4
C. Engine power rating / Power	116 Hp / 85 kW
Max. torque / Engine rotation (min)	339 ft/lbs @ 1600 rpm
Number of cylinders - Capacity of cylinders	4 - 221 in ³
Engine cooling system	Water cooled
Electric circuit	Water Cooled
	2 x 12 V
Number of batteries / Battery voltage	
12V Battery capacity	120 Ah
Battery starting current	(EN)850 A
Transmission	
ransmission type	Hydrostatic
Number of gears (forward / reverse)	2/2
Max. travel speed	25 mph
rawbar pull	9700 daN
Parking brake	Automatic negative parking brake
ervice brake	Oil-immersed multi-discs braking on front & rea axles
Performances	d A I C S
Gradeability (laden / unladen)	46.60 % / 50.90 %
lydraulics	40.00 % / 30.90 %
•	Veriable displacement numb
lydraulic pump type	Variable displacement pump
lydraulic flow	31 US gpm
lydraulic Pressure	3989 PSI
ank capacities	
ngine oil	3 US gal
lydraulic oil	38 US gal
uel tank	34 US gal
iesel Exhaust fluid (AdBlue® type)	3 US gal
oise and vibration	
oise at driving position (LpA)	68 dB
loise to environment (LwA)	106 dB
fibration to whole hand/arm	< 2.50 m/s²
Aiscellaneous	
Steering wheels (front / rear)	2/2
Controls	2 Joysticks
Safety cab homologation	ROPS - FOPS level 2 cab

MRT 1845 115 - Dimensional drawing





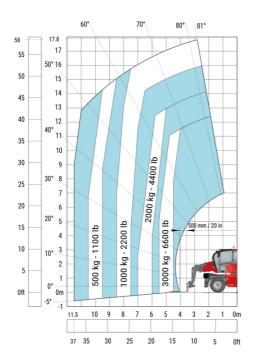


Other data	
Length of frame	
Wheelbase	
Ground clearance	
Counterweight offset (turret at 90°)	
Tilt-up angle	
Tilt-down angle	
Overall length at stabilisers	
External turning radius (over tyres)	
Overall width with stabilisers extended	
Overall height	
Ground clearance under front tires on stabilizers	

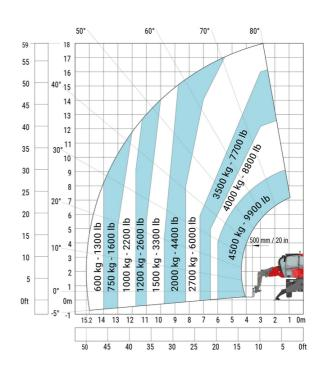
	Imperial
l14	15 ft 4 in
у	8 ft
m4	1 ft 3 in
a7	8 ft 2 in
a4	10 °
a5	107 °
l12	14 ft 6 in
Wa1	12 ft 10 in
b7	13 ft 2 in
h17	10 ft
m5	7 in

MRT 1845 115 - Load chart

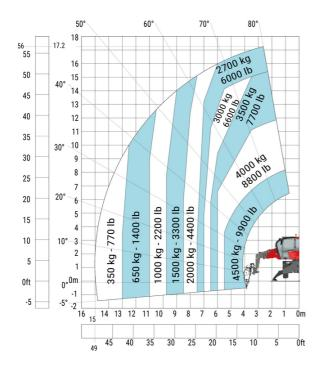
Machine on tyres with forks Imperial

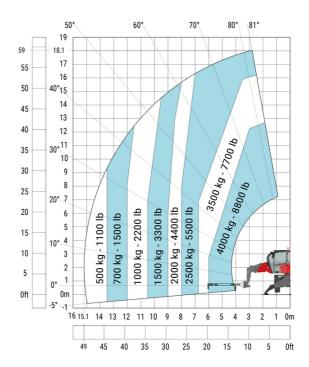


Machine on lowered stabilisers with forks Imperial




Machine on lowered stabilisers with winch 5000 kg Imperial Machine on lowered stabilisers with 4000 kg jib (Imperial)

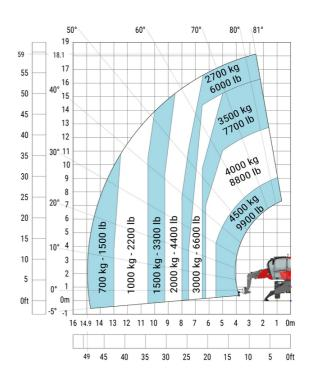




Machine on lowered stabilisers with 1500 kg jib with winch Machine on lowered stabilisers with hook 5000 kg (Imperial)

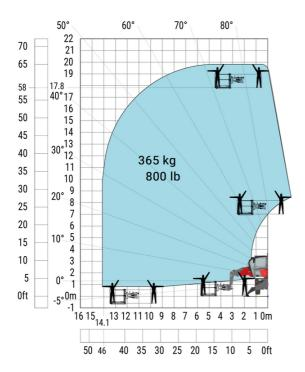
(Imperial)

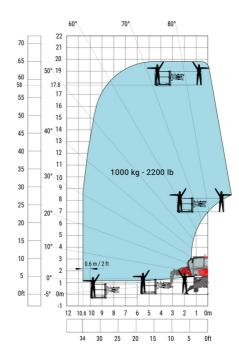




Machine on lowered stabilisers with 365 kg platform Imperial

Machine on lowered stabilisers with 1000 kg platform Imperial









Head Office

B.P. 249 - 430 rue de l'Aubinière 44150 Ancenis Cedex - France Tel: +33 (0)2 40 09 10 11 - Fax: +33 (0)2 40 09 10 97 www.manitou.com



This publication provides a description of the configuration versions and options for Manitou products, which may differ for equipment. The equipment presented in this brochure may be part of a series, as an option, or it may not be available, depending on the versions. Manitou reserves the right, at any time and without notice, to amend the specifications described and represented. The specifications provided do not bind the manufacturer. For more details, please contact your Manitou agent. This is not a contractually binding document. The presentation of the products is not contractually binding. List of specifications non-exhaustive. The logos as well as the visual identity of the company are owned by Manitou and cannot be used without authorisation. All rights reserved. The photos and diagrams contained in this brochure are only provided for consultation and information purposes.

MANITOU BF SA - Limited company with board of directors - Share capital: 39,668,399 euros - 857 802 508 RCS Nantes