Technical sheet:

MRT 1845 115

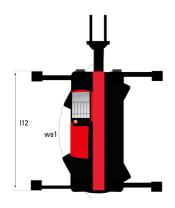
VISION

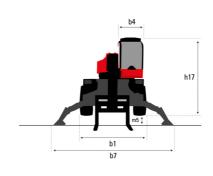


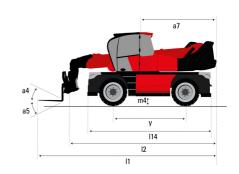


		0:26:13 l
Capacities	Metric	
fax. capacity	4500 kg	
lax. lifting height	18 m	
lax. outreach	15.20 m	
leight and dimensions		
verall length (with forks)	I1 7.26 m	
ength to face of forks	12 6.06 m	
verall width	b1 2.42 m	
verall height	h17 3.04 m	
verall cab width	b4 0.96 m	
round clearance	m4 0.37 m	
heelbase	y 2.43 m	
ilt-up angle	a4 10 °	
ilt-down angle	a5 107°	
urret rotation / rotation (Max.)	400 ° or 360 °	
verall weight	14100 kg	
orks length / width / section	I / e / s 1200 mm x 125 mm x 50 r	nm
heels	1, 0, 0	
tandard tires	405/70-20	
rive wheels (front / rear)	2/2	
teering mode	2 wheel steer, 4 wheel steer, Cr	ah modo
tabilisers	2 wheel Steel, 4 wheel Steel, Ch	שטטווו עג
	Mine Tona	
tabs Type ontrols with stabs	Wing Type Stabs Commands Individual or Sin	oulton
	Stabs Commands Individual or Sin	iuitaneous
ngine		
ngine brand	Deutz	
ngine norm	Stage V / Tier 4	
ngine model	TCD 3.6 L4	
C. Engine power rating / Power	116 Hp / 85 kW	
Max. torque / Engine rotation (min)	460 Nm @ 1600 rpm	
lumber of cylinders - Capacity of cylinders	4 - 3620 cm³	
ngine cooling system	Water cooled	
lectric circuit		
lumber of batteries / Battery voltage	2 x 12 V	
2V Battery capacity	120 Ah	
lattery starting current	(EN)850 A	
ransmission		
ransmission type	Hydrostatic	
lumber of gears (forward / reverse)	2/2	
lax. travel speed	40 km/h	
rawbar pull	9700 daN	
arking brake	Automatic negative parking l	orake
ervice brake	Oil-immersed multi-discs braking o	າ front & rea
	axles	
reformances		
radeability (laden / unladen)	46.60 % / 50.90 %	
ydraulics		
ydraulic pump type	Variable displacement pur	np
ydraulic flow	116 l/min	
ydraulic Pressure	275 bar	
ank capacities		
ngine oil	111	
ydraulic oil	144	
uel tank	130	
iesel Exhaust fluid (AdBlue® type)	111	
oise and vibration		
oise at driving position (LpA)	68 dB	
oise to environment (LwA)	106 dB	
ibration to whole hand/arm	< 2.50 m/s ²	
liscellaneous	× 2.30 m/3	
teering wheels (front / rear)	2/2	
ontrols		
	2 Joysticks	
afety cab homologation	ROPS - FOPS level 2 cab	

MRT 1845 115 - Dimensional drawing







Other data	
Length of frame	
Wheelbase	
Ground clearance	
Counterweight offset (turret at 90°)	
Tilt-up angle	
Tilt-down angle	
Overall length at stabilisers	
External turning radius (over tyres)	
Overall width with stabilisers extended	
Overall height	
Ground clearance under front tires on stabilizers	

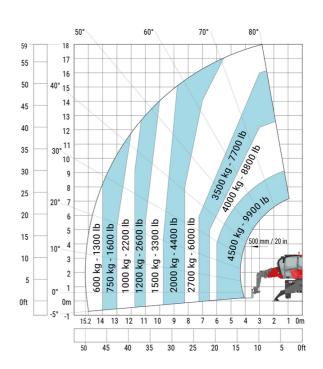
	Metric
l14	4.67 m
у	2.43 m
m4	0.37 m
a7	2.50 m
a4	10 °
a5	107 °
l12	4.41 m
Wa1	3.92 m
b7	4.01 m
h17	3.04 m
m5	0.18 m

MRT 1845 115 - Load chart

Machine on tyres with forks Metric

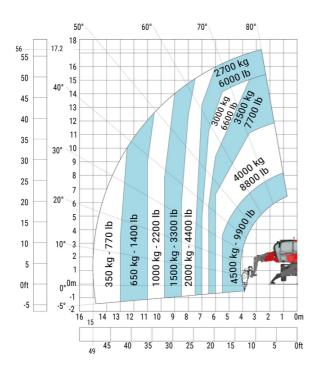
17.8 17 55 50°16 50 15 45 13 40 12 11 35 10 2000 kg - 4400 lb 30 25 20 6 20° 5 1000 kg - 2200 lb 3000 kg - 6600 lb 15 500 kg - 1100 lb 10° 3 10 2 0° 0ft 0m 10 11.5 37 35 30 25 20 15 10

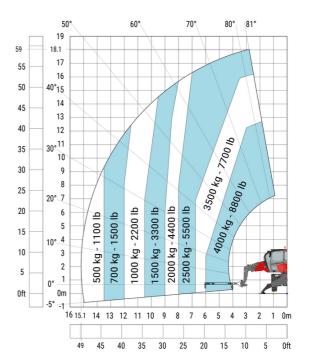
Machine on lowered stabilisers with forks Metric



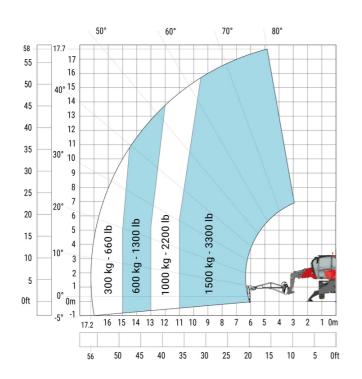
Machine on lowered stabilisers with winch 5000 kg Metric

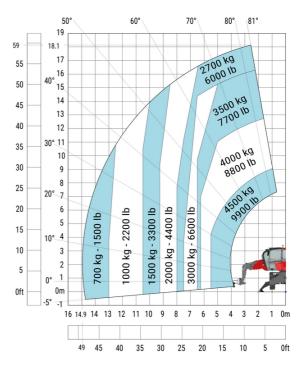
Machine on lowered stabilisers with 4000 kg jib (Metric)



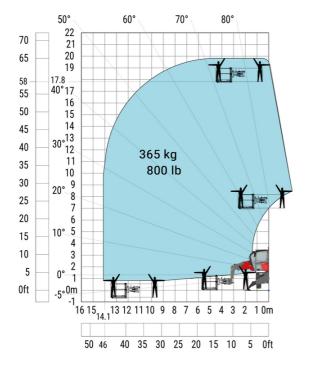


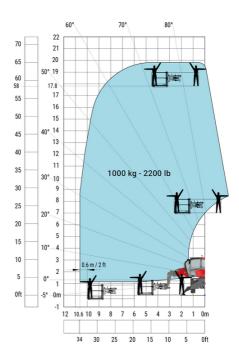
Machine on lowered stabilisers with 1500 kg jib with winch Machine on lowered stabilisers with hook 5000 kg (Metric) (Metric)





Machine on lowered stabilisers with 365 kg platform Metric Machine on lowered stabilisers with 1000 kg platform Metric









Head Office

B.P. 249 - 430 rue de l'Aubinière 44150 Ancenis Cedex - France Tel: +33 (0)2 40 09 10 11 - Fax: +33 (0)2 40 09 10 97 www.manitou.com



This publication provides a description of the configuration versions and options for Manitou products, which may differ for equipment. The equipment presented in this brochure may be part of a series, as an option, or it may not be available, depending on the versions. Manitou reserves the right, at any time and without notice, to amend the specifications described and represented. The specifications provided do not bind the manufacturer. For more details, please contact your Manitou agent. This is not a contractually binding document. The presentation of the products is not contractually binding. List of specifications non-exhaustive. The logos as well as the visual identity of the company are owned by Manitou and cannot be used without authorisation. All rights reserved. The photos and diagrams contained in this brochure are only provided for consultation and information purposes.

MANITOU BF SA - Limited company with board of directors - Share capital: 39,668,399 euros - 857 802 508 RCS Nantes