Technical sheet:

MRT 1845 115

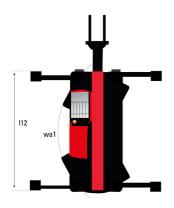
VISION

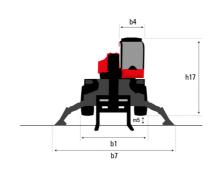


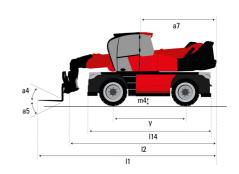


	MRT 1845 115 Created on May 1, 202	
Capacities		etric
Max. capacity		10 kg
lax. lifting height		3 m
fax. outreach	15.2	20 m
leight and dimensions		
verall length (with forks)		26 m
ength to face of forks	12 6.0	06 m
verall width	b1 2.4	12 m
verall height	h17 3.0)4 m
verall cab width	b4 0.9	96 m
round clearance	m4 0.3	37 m
heelbase	y 2.4	13 m
lt-up angle	a4 1	0 °
It-down angle	a5 10)7 °
urret rotation / rotation (Max.)	400 ° c	or 360 °
verall weight	1410	00 kg
orks length / width / section	I / e / s 1200 mm x 12	25 mm x 50 mm
heels		
andard tires	405/	70-20
rive wheels (front / rear)		/ 2
eering mode		eel steer, Crab mode
tabilisers		
tabs Type	Wind	ј Туре
ontrols with stabs		ividual or Simultaneous
ngine	Substitution in the substi	madar or ormandine odd
ngine brand	Ne contraction de la contracti	eutz
ngine norm		// Tier 4
igine model		3.6 L4
C. Engine power rating / Power		/ 85 kW
ax. torque / Engine rotation (min)		ກ 1600 rpm
		μ 1000 ipili 20 cm³
umber of cylinders - Capacity of cylinders		cooled
ngine cooling system	Water	coolea
lectric circuit	0.0	10.1/
umber of batteries / Battery voltage		12 V
2V Battery capacity		0 Ah
attery starting current	(EN)	850 A
ransmission		
ransmission type		ostatic
umber of gears (forward / reverse)		/ 2
ax. travel speed		km/h
rawbar pull		0 daN
arking brake		tive parking brake
ervice brake	Oil-immersed multi-disc	
	ax	les
erformances	4.600	/ F0 00 0
radeability (laden / unladen)	46.60 %	/ 50.90 %
ydraulics		
ydraulic pump type		acement pump
rdraulic flow		l/min
ydraulic Pressure	275	5 bar
ank capacities		
ngine oil		11
ydraulic oil		14 I
el tank		30 I
esel Exhaust fluid (AdBlue® type)	1	11
oise and vibration		
oise at driving position (LpA)	68	3 dB
oise to environment (LwA)	100	6 dB
bration to whole hand/arm	< 2.50	0 m/s²
iscellaneous		
teering wheels (front / rear)	2	/ 2
ontrols		sticks
afety cab homologation		S level 2 cab
ttachment recognition system (E-Reco)		ndard

MRT 1845 115 - Dimensional drawing







Other data	
Length of frame	
Wheelbase	
Ground clearance	
Counterweight offset (turret at 90°)	
Tilt-up angle	
Tilt-down angle	
Overall length at stabilisers	
External turning radius (over tyres)	
Overall width with stabilisers extended	
Overall height	
Ground clearance under front tires on stabilizers	

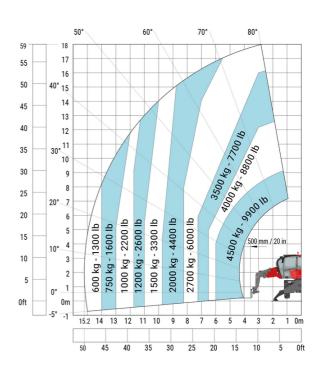
	Metric
	Weuto
l14	4.67 m
у	2.43 m
m4	0.37 m
a7	2.50 m
a4	10 °
a5	107 °
l12	4.41 m
Wa1	3.92 m
b7	4.01 m
h17	3.04 m
m5	0.18 m

MRT 1845 115 - Load chart

Machine on tyres with forks Metric

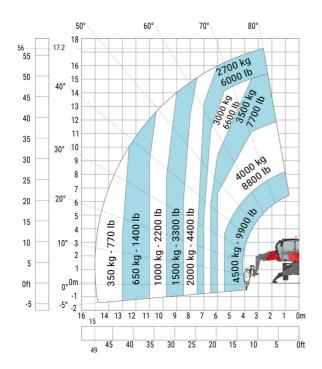
17.8 17 55 50°16 50 15 45 13 40 12 11 35 10 2000 kg - 4400 lb 30 25 20 20° 5 1000 kg - 2200 lb 3000 kg - 6600 lb 15 500 kg - 1100 lb 10° 3 10 2 0° 0ft 0m 11.5 37 35 30 25 20 15 10

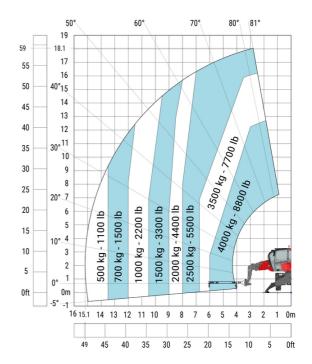
Machine on lowered stabilisers with forks Metric




Machine on lowered stabilisers with winch 5000 kg Metric

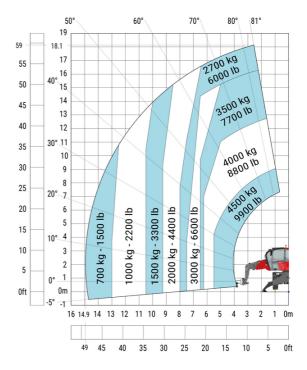
Machine on lowered stabilisers with 4000 kg jib (Metric)



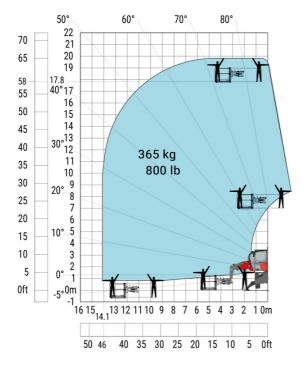


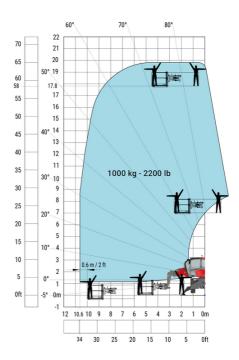
Machine on lowered stabilisers with 1500 kg jib with winch Machine on lowered stabilisers with hook 5000 kg (Metric) (Metric)





Machine on lowered stabilisers with 365 kg platform Metric Machine on lowered stabilisers with 1000 kg platform Metric









Head Office

B.P. 249 - 430 rue de l'Aubinière 44150 Ancenis Cedex - France Tel: +33 (0)2 40 09 10 11 - Fax: +33 (0)2 40 09 10 97 www.manitou.com



This publication provides a description of the configuration versions and options for Manitou products, which may differ for equipment. The equipment presented in this brochure may be part of a series, as an option, or it may not be available, depending on the versions. Manitou reserves the right, at any time and without notice, to amend the specifications described and represented. The specifications provided do not bind the manufacturer. For more details, please contact your Manitou agent. This is not a contractually binding document. The presentation of the products is not contractually binding. List of specifications non-exhaustive. The logos as well as the visual identity of the company are owned by Manitou and cannot be used without authorisation. All rights reserved. The photos and diagrams contained in this brochure are only provided for consultation and information purposes.

MANITOU BF SA - Limited company with board of directors - Share capital: 39,668,399 euros - 857 802 508 RCS Nantes