Technical sheet:

MRT 2145 115

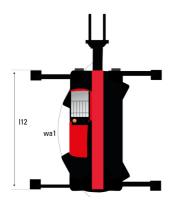
VISION

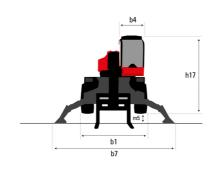


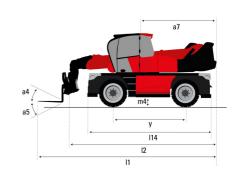


		reated on August 31, 2025 at 10:21 PM I
Capacities		Metric
fax. capacity		4500 kg
lax. lifting height		20.60 m
laximum outreach		18 m
leight and dimensions		
verall length (with forks)	l1	7.93 m
ength to face of forks	12	6.73 m
verall width	b1	2.48 m
verall height	h17	3.04 m
verall cab width	b4	0.96 m
round clearance	m4	0.37 m
heelbase	У	2.73 m
ilt-up angle	a4	10 °
ilt-down angle	a5	107 °
urret rotation / rotation (Max.)	as	360 ° or 400 °
verall weight	11.1.	14900 kg
orks length / width / section	I/e/s	1200 mm x 125 mm x 50 mm
heels		
tandard tires		18-19,5
rive wheels (front / rear)		2 / 2
teering mode		2 wheel steer, 4 wheel steer, Crab mode
tabilisers		
abilizers Type		Spider Type
ontrols with stabs		Stabs Commands Individual or Simultaneous
ngine		
ngine brand		Deutz
ngine norm		Stage V, Tier 4
ngine model		TCD 3.6 L4
C. Engine power rating / Power / Engine rotation		116 Hp / 85 kW @ 2200 rpm
fax. torque / Engine rotation (min)		460 Nm @ 1600 rpm
umber of cylinders - Capacity of cylinders		4 - 3620 cm³
ngine cooling system		Water cooled
lectric circuit		Water Cooled
umber of batteries / Battery voltage		2 x 12 V
		120 Ah
2V Battery capacity		
attery starting current		(EN)850 A
ransmission		
ransmission type		Hydrostatic
umber of gears (forward / reverse)		2/2
lax. travel speed		40 km/h
rawbar pull		9700 daN
arking brake		Automatic negative parking brake
ervice brake		Oil-immersed multi-discs braking on front & rea
		axles
erformances		
radeability (laden / unladen)		48.70 % / 49.80 %
ydraulics		
ydraulic pump type		Variable displacement pump
ydraulic flow		116 l/min
ydraulic Pressure		275 bar
ank capacities		
ngine oil		11
uel tank		133 I
iesel Exhaust fluid (AdBlue® type)		11 I
oise and vibration		
oise at driving position (LpA)		68 dB
oise to environment (LwA)		106 dB
ibration on hands/arms		< 2.50 m/s²
		< 2.50 III/8°
liscellaneous		2.12
teering wheels (front / rear)		2/2
ontrols		2 Joysticks
ab certification		Cabin ROPS - FOPS level 2

MRT 2145 115 - Dimensional drawing





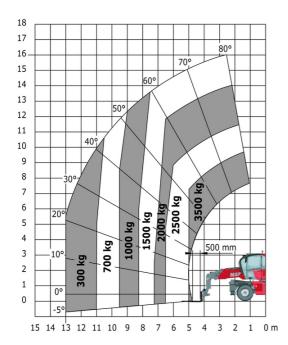


Other data	
Length of frame	
Wheelbase	
Ground clearance	
Counterweight offset (turret at 90°)	
Tilt-up angle	
Tilt-down angle	
Overall length at stabilisers	
External turning radius (over tyres)	
Overall width with stabilisers extended	
Overall height	
Ground clearance under front tires on stabilizers	

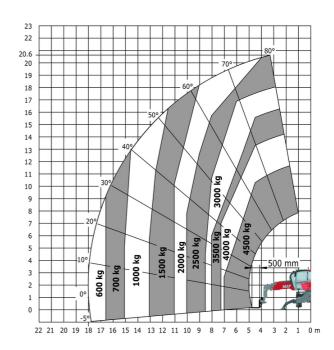
	Metric
l14	4.97 m
у	2.73 m
m4	0.37 m
a7	2.50 m
a4	10 °
a5	107 °
l12	4.71 m
Wa1	4.16 m
b7	4.98 m
h17	3.04 m
m5	0.18 m

MRT 2145 115 - Load chart

Machine on tires with forks Metric

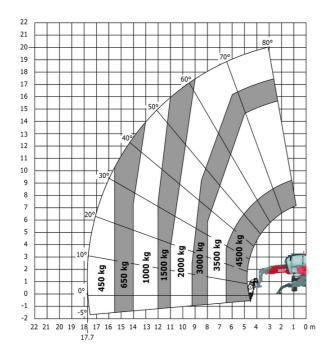


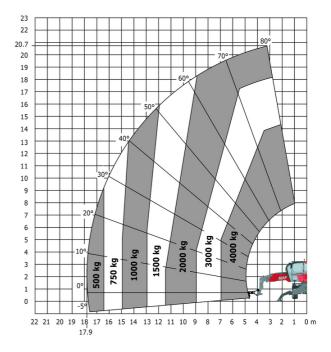
Machine on lowered stabilisers with forks Metric



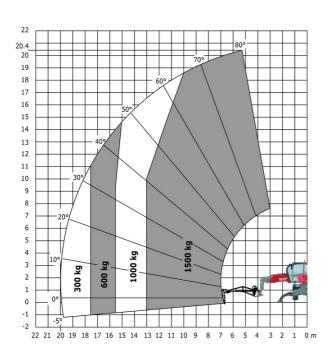
Machine on lowered stabilisers with winch 5000 kg Metric

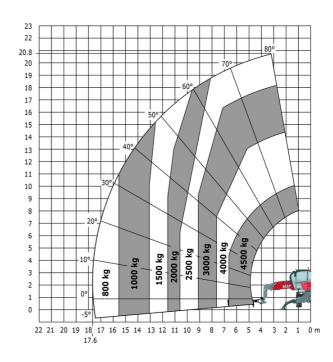
Machine on lowered stabilisers with 4000 kg jib (Metric)



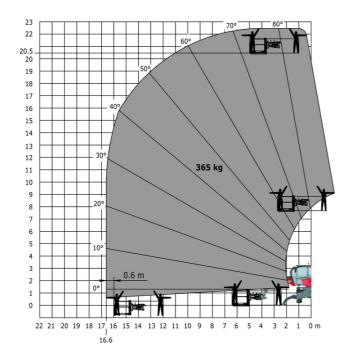


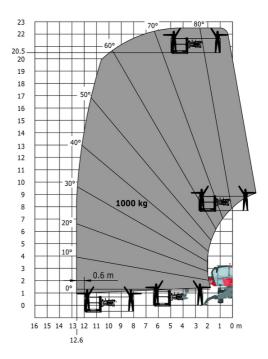
Machine on lowered stabilisers with 1500 kg jib with winch Machine on lowered stabilisers with hook 5000 kg (Metric) (Metric)





Machine on lowered stabilisers with 365 kg platform Metric Machine on lowered stabilisers with 1000 kg platform Metric Metric









Head Office

B.P. 249 - 430 rue de l'Aubinière 44150 Ancenis Cedex - France Tel: +33 (0)2 40 09 10 11 - Fax: +33 (0)2 40 09 10 97 www.manitou.com



This publication provides a description of the configuration versions and options for Manitou products, which may differ for equipment. The equipment presented in this brochure may be part of a series, as an option, or it may not be available, depending on the versions. Manitou reserves the right, at any time and without notice, to amend the specifications described and represented. The specifications provided do not bind the manufacturer. For more details, please contact your Manitou agent. This is not a contractually binding document. The presentation of the products is not contractually binding. List of specifications non-exhaustive. The logos as well as the visual identity of the company are owned by Manitou and cannot be used without authorisation. All rights reserved. The photos and diagrams contained in this brochure are only provided for consultation and information purposes.

MANITOU BF SA - Limited company with board of directors - Share capital: 39,668,399 euros - 857 802 508 RCS Nantes