Technical sheet:

# **MRT 2145 115**

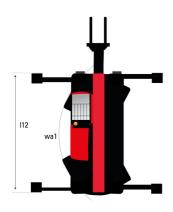
#### **VISION**

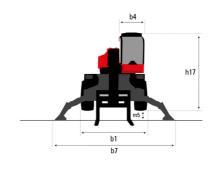


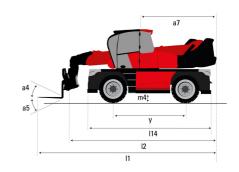


Capacities	Metric	
Max. capacity	4500 k	
fax. lifting height	20.60 r	n
fax. outreach	18 m	
leight and dimensions		
verall length (with forks)	I1 7.93 m	1
ength to face of forks	12 6.73 m	1
verall width	b1 2.48 m	1
verall height	h17 3.04 m	1
verall cab width	b4 0.96 m	1
round clearance	m4 0.37 m	1
/heelbase	у 2.73 п	1
ilt-up angle	a4 10°	
ilt-down angle	a5 107 °	
urret rotation / rotation (Max.)	400 ° or 3	60 °
verall weight	14900 k	
orks length / width / section	I / e / s 1200 mm x 125 m	~
/heels		
tandard tires	18-19,	5
rive wheels (front / rear)	2/2	
teering mode	2 wheel steer, 4 wheel	steer. Crah mode
tabilisers	2 WILCO SECTI, 4 WILCO	club mode
tabs Type	Spider Ty	/ne
ontrols with stabs	Stabs Commands Individu	•
ngine	Stabs Commitatios individu	dar or Simultaneous
ngine ngine brand	Deutz	
	Stage V / T	
ngine norm	Stage V7 I	
ngine model		
C. Engine power rating / Power / Engine rotation	116 Hp / 85 kW (	
Max. torque / Engine rotation (min)	460 Nm @ 16	
lumber of cylinders - Capacity of cylinders	4 - 3620 0	
ngine cooling system	Water coo	oled
lectric circuit		
lumber of batteries / Battery voltage	2 x 12	
2V Battery capacity	120 AF	
lattery starting current	(EN)850	Α
ransmission		
ransmission type	Hydrosta	tic
lumber of gears (forward / reverse)	2/2	
fax. travel speed	40 km/	h
rawbar pull	9700 da	N
arking brake	Automatic negative	parking brake
ervice brake	Oil-immersed multi-discs b	
	axles	
lerformances		
radeability (laden / unladen)	48.70 % / 49	9.80 %
ydraulics		
ydraulic pump type	Variable displace	
ydraulic flow	116 l/m	
ydraulic Pressure	275 ba	r
ank capacities		
ngine oil	111	
ydraulic oil	150 I	
uel tank	133 I	
iesel Exhaust fluid (AdBlue® type)	11.1	
oise and vibration		
oise at driving position (LpA)	68 dB	
oise to environment (LwA)	106 dE	3
ibration to whole hand/arm	< 2.50 m	
fiscellaneous		
teering wheels (front / rear)	2/2	
controls	2 Joystic	ks
afety cab homologation	ROPS - FOPS le	
Attachment recognition system (E-Reco)	Standar	

## MRT 2145 115 - Dimensional drawing





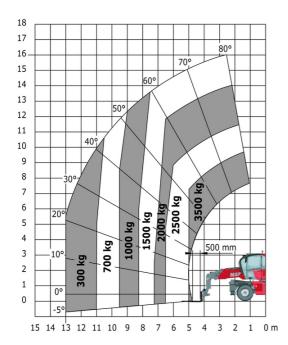


Other data	
Length of frame	
Wheelbase	
Ground clearance	
Counterweight offset (turret at 90°)	
Tilt-up angle	
Tilt-down angle	
Overall length at stabilisers	
External turning radius (over tyres)	
Overall width with stabilisers extended	
Overall height	
Ground clearance under front tires on stabilizers	

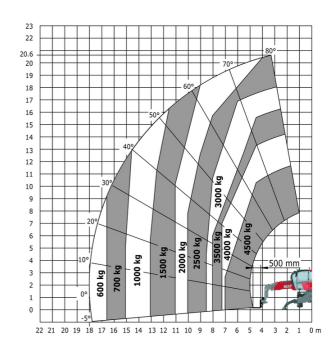
	Metric
l14	4.97 m
у	2.73 m
m4	0.37 m
a7	2.50 m
a4	10 °
a5	107 °
l12	4.71 m
Wa1	4.16 m
b7	4.98 m
h17	3.04 m
m5	0.18 m

#### MRT 2145 115 - Load chart

### Machine on tyres with forks Metric

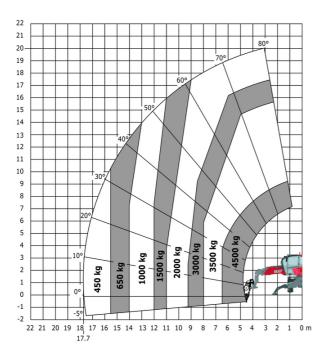


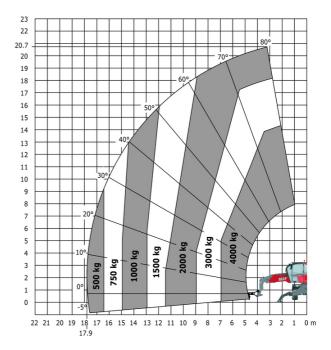
### Machine on lowered stabilisers with forks Metric



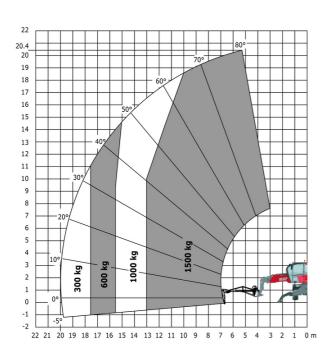
Machine on lowered stabilisers with winch 5000 kg Metric

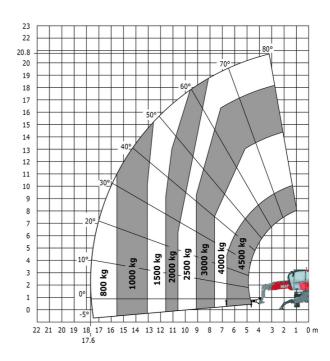
Machine on lowered stabilisers with 4000 kg jib (Metric)



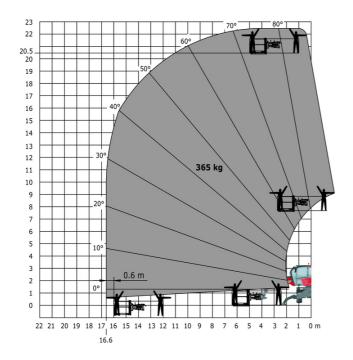


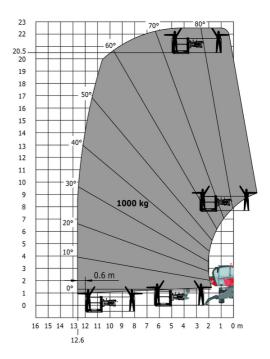
Machine on lowered stabilisers with 1500 kg jib with winch Machine on lowered stabilisers with hook 5000 kg (Metric) (Metric)





# Machine on lowered stabilisers with 365 kg platform Metric Machine on lowered stabilisers with 1000 kg platform Metric









#### **Head Office**

B.P. 249 - 430 rue de l'Aubinière 44150 Ancenis Cedex - France Tel: +33 (0)2 40 09 10 11 - Fax: +33 (0)2 40 09 10 97 www.manitou.com



This publication provides a description of the configuration versions and options for Manitou products, which may differ for equipment. The equipment presented in this brochure may be part of a series, as an option, or it may not be available, depending on the versions. Manitou reserves the right, at any time and without notice, to amend the specifications described and represented. The specifications provided do not bind the manufacturer. For more details, please contact your Manitou agent. This is not a contractually binding document. The presentation of the products is not contractually binding. List of specifications non-exhaustive. The logos as well as the visual identity of the company are owned by Manitou and cannot be used without authorisation. All rights reserved. The photos and diagrams contained in this brochure are only provided for consultation and information purposes.

MANITOU BF SA - Limited company with board of directors - Share capital: 39,668,399 euros - 857 802 508 RCS Nantes