Technical sheet:

MRT 2145 115

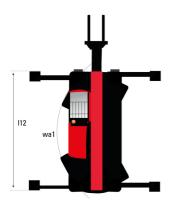
VISION

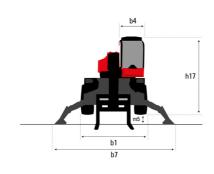


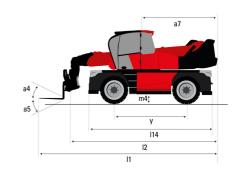


Capacities		Metric
Max. capacity		4500 kg
fax. lifting height		20.60 m
fax. outreach		18 m
leight and dimensions		
verall length (with forks)	l1	7.93 m
ength to face of forks	12	6.73 m
verall width	b1	2.48 m
verall height	h17	3.04 m
verall cab width	b4	0.96 m
round clearance	m4	0.37 m
/heelbase	у	2.73 m
ilt-up angle	a4	10 °
ilt-down angle	a5	107 °
urret rotation / rotation (Max.)	4	00 ° or 360 °
verall weight		14900 kg
orks length / width / section	I / e / s 1200 mm	x 125 mm x 50 mm
/heels		
tandard tires		18-19,5
rive wheels (front / rear)		2 / 2
teering mode	2 whool steer	4 wheel steer, Crab mode
tabilisers	Z mileel Steel,	co. otaci, olub moue
tabs Type		Spider Type
controls with stabs		s Individual or Simultaneous
ngine	Stabs Commands	s individual of Simultaneous
ngine ngine brand		Deutz
	Ch	age V / Tier 4
ngine norm		TCD 3.6 L4
ngine model		
C. Engine power rating / Power / Engine rotation		' 85 kW @ 2200 rpm
Max. torque / Engine rotation (min)		Nm @ 1600 rpm
lumber of cylinders - Capacity of cylinders		I - 3620 cm ³
ngine cooling system	V	Vater cooled
lectric circuit		
lumber of batteries / Battery voltage		2 x 12 V
2V Battery capacity		120 Ah
lattery starting current		(EN)850 A
ransmission		
ransmission type		Hydrostatic
lumber of gears (forward / reverse)		2 / 2
fax. travel speed		40 km/h
rawbar pull		9700 daN
arking brake	Automatic i	negative parking brake
ervice brake	Oil-immersed mult	i-discs braking on front & rea
		axles
lerformances		
radeability (laden / unladen)	48.	70 % / 49.80 %
ydraulics		
ydraulic pump type	Variable	displacement pump
ydraulic flow		116 l/min
ydraulic Pressure		275 bar
ank capacities		
ngine oil		11 l
ydraulic oil		150 l
uel tank		133 l
iesel Exhaust fluid (AdBlue® type)		11 l
oise and vibration		
oise at driving position (LpA)		68 dB
oise to environment (LwA)		106 dB
ibration to whole hand/arm		< 2.50 m/s²
liscellaneous		
teering wheels (front / rear)		2/2
controls		2 Joysticks
afety cab homologation		FOPS level 2 cab
Attachment recognition system (E-Reco)	NOI 3	Standard

MRT 2145 115 - Dimensional drawing





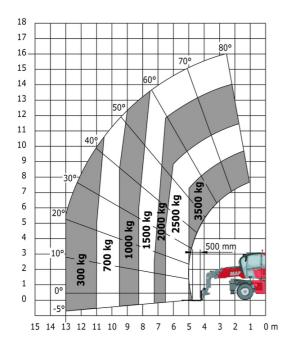


Other data	
Length of frame	
Wheelbase	
Ground clearance	
Counterweight offset (turret at 90°)	
Tilt-up angle	
Tilt-down angle	
Overall length at stabilisers	
External turning radius (over tyres)	
Overall width with stabilisers extended	
Overall height	
Ground clearance under front tires on stabilizers	

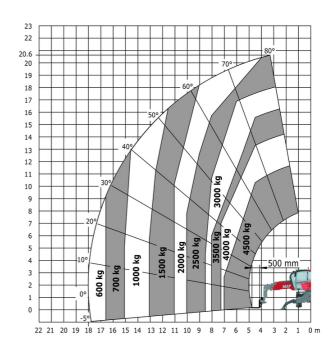
	Metric
l14	4.97 m
у	2.73 m
m4	0.37 m
a7	2.50 m
a4	10 °
a5	107 °
l12	4.71 m
Wa1	4.16 m
b7	4.98 m
h17	3.04 m
m5	0.18 m

MRT 2145 115 - Load chart

Machine on tyres with forks Metric

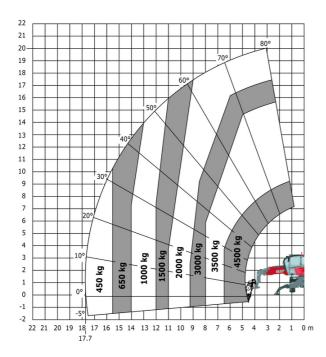


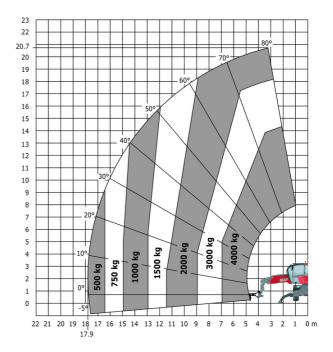
Machine on lowered stabilisers with forks Metric



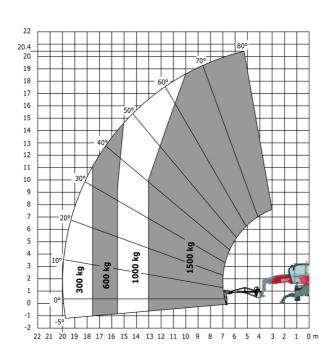
Machine on lowered stabilisers with winch 5000 kg Metric

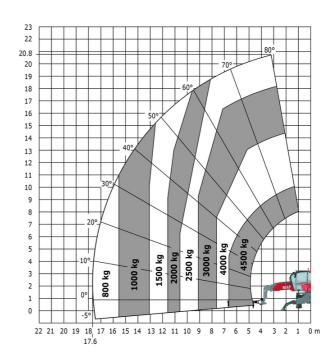
Machine on lowered stabilisers with 4000 kg jib (Metric)



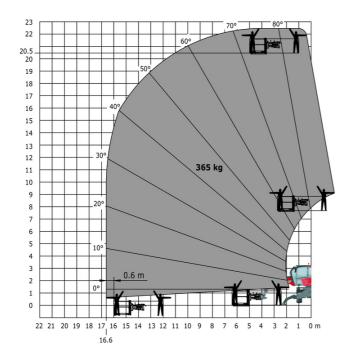


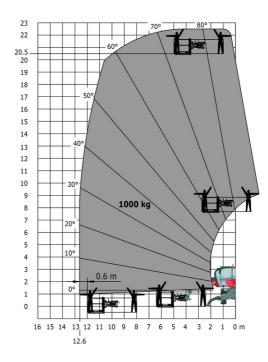
Machine on lowered stabilisers with 1500 kg jib with winch Machine on lowered stabilisers with hook 5000 kg (Metric) (Metric)





Machine on lowered stabilisers with 365 kg platform Metric Machine on lowered stabilisers with 1000 kg platform Metric Metric









Head Office

B.P. 249 - 430 rue de l'Aubinière 44150 Ancenis Cedex - France Tel: +33 (0)2 40 09 10 11 - Fax: +33 (0)2 40 09 10 97 www.manitou.com



This publication provides a description of the configuration versions and options for Manitou products, which may differ for equipment. The equipment presented in this brochure may be part of a series, as an option, or it may not be available, depending on the versions. Manitou reserves the right, at any time and without notice, to amend the specifications described and represented. The specifications provided do not bind the manufacturer. For more details, please contact your Manitou agent. This is not a contractually binding document. The presentation of the products is not contractually binding. List of specifications non-exhaustive. The logos as well as the visual identity of the company are owned by Manitou and cannot be used without authorisation. All rights reserved. The photos and diagrams contained in this brochure are only provided for consultation and information purposes.

MANITOU BF SA - Limited company with board of directors - Share capital: 39,668,399 euros - 857 802 508 RCS Nantes