Technical sheet:

MRT 2145 115

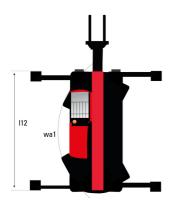
VISION

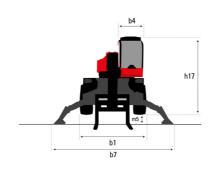


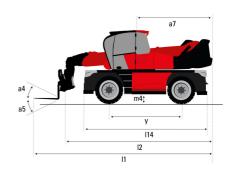


Capacities		Metric
Max. capacity		4500 kg
lax. lifting height		20.60 m
ax. outreach		18 m
eight and dimensions		
verall length (with forks)	l1	7.93 m
ength to face of forks	12	6.73 m
verall width	b1	2.48 m
verall height	h17	3.04 m
verall cab width	b4	0.96 m
round clearance	m4	0.37 m
heelbase	у	2.73 m
lt-up angle	a4	10 °
It-down angle	a5	107 °
urret rotation / rotation (Max.)		400 ° or 360 °
verall weight		14900 kg
orks length / width / section	I / e / s	1200 mm x 125 mm x 50 mm
heels		
andard tires		18-19,5
rive wheels (front / rear)		2/2
eering mode		2 wheel steer, 4 wheel steer, Crab mode
tabilisers		,
abs Type		Spider Type
ontrols with stabs		Stabs Commands Individual or Simultaneous
ngine		
ngine brand		Deutz
ngine norm		Stage V / Tier 4
igine model		TCD 3.6 L4
C. Engine power rating / Power / Engine rotation		116 Hp / 85 kW @ 2200 rpm
ax. torque / Engine rotation (min)		460 Nm @ 1600 rpm
		4 - 3620 cm ³
umber of cylinders - Capacity of cylinders		Water cooled
ngine cooling system		water cooled
lectric circuit		0 :: 10 \
umber of batteries / Battery voltage		2 x 12 V
2V Battery capacity		120 Ah
attery starting current		(EN)850 A
ransmission		
ransmission type		Hydrostatic
umber of gears (forward / reverse)		2 / 2
ax. travel speed		40 km/h
rawbar pull		9700 daN
arking brake		Automatic negative parking brake
ervice brake		Oil-immersed multi-discs braking on front & re
		axles
erformances		40.70 % / 40.00 %
radeability (laden / unladen)		48.70 % / 49.80 %
ydraulics		
ydraulic pump type		Variable displacement pump
ydraulic flow		116 l/min
ydraulic Pressure		275 bar
nk capacities		
ngine oil		11
rdraulic oil		150 I
el tank		133 I
esel Exhaust fluid (AdBlue® type)		11
pise and vibration		
oise at driving position (LpA)		68 dB
oise to environment (LwA)		106 dB
bration to whole hand/arm		< 2.50 m/s²
iscellaneous		
eering wheels (front / rear)		2/2
ontrols		2 Joysticks
afety cab homologation		ROPS - FOPS level 2 cab
ttachment recognition system (E-Reco)		Standard

MRT 2145 115 - Dimensional drawing





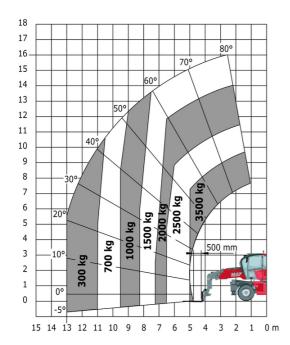


Other data
ength of frame
Vheelbase
Ground clearance
Counterweight offset (turret at 90°)
Tilt-up angle
ïlt-down angle
Overall length at stabilisers
ixternal turning radius (over tyres)
Overall width with stabilisers extended
Overall height
Ground clearance under front tires on stabilizers

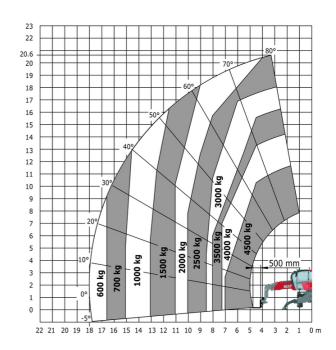
	Metric
l14	4.97 m
у	2.73 m
m4	0.37 m
a7	2.50 m
a4	10 °
a5	107 °
l12	4.71 m
Wa1	4.16 m
b7	4.98 m
h17	3.04 m
m5	0.18 m

MRT 2145 115 - Load chart

Machine on tyres with forks Metric

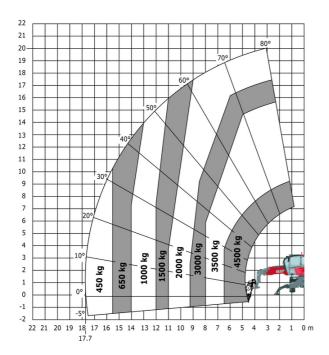


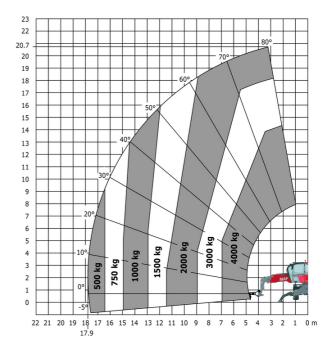
Machine on lowered stabilisers with forks Metric



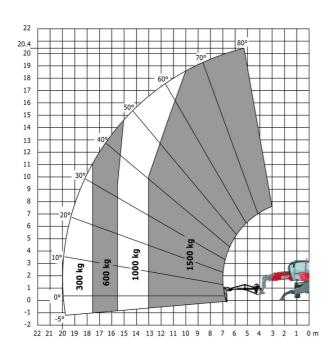
Machine on lowered stabilisers with winch 5000 kg Metric

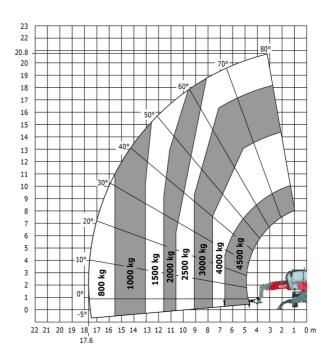
Machine on lowered stabilisers with 4000 kg jib (Metric)



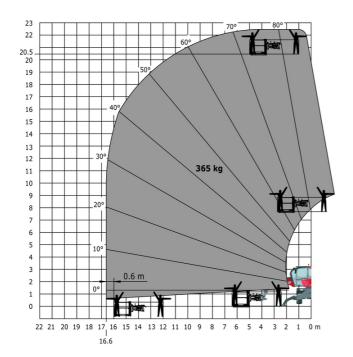


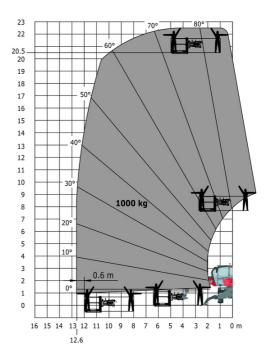
Machine on lowered stabilisers with 1500 kg jib with winch Machine on lowered stabilisers with hook 5000 kg (Metric) (Metric)





Machine on lowered stabilisers with 365 kg platform Metric Machine on lowered stabilisers with 1000 kg platform Metric Metric









Head Office

B.P. 249 - 430 rue de l'Aubinière 44150 Ancenis Cedex - France Tel: +33 (0)2 40 09 10 11 - Fax: +33 (0)2 40 09 10 97 www.manitou.com



This publication provides a description of the configuration versions and options for Manitou products, which may differ for equipment. The equipment presented in this brochure may be part of a series, as an option, or it may not be available, depending on the versions. Manitou reserves the right, at any time and without notice, to amend the specifications described and represented. The specifications provided do not bind the manufacturer. For more details, please contact your Manitou agent. This is not a contractually binding document. The presentation of the products is not contractually binding. List of specifications non-exhaustive. The logos as well as the visual identity of the company are owned by Manitou and cannot be used without authorisation. All rights reserved. The photos and diagrams contained in this brochure are only provided for consultation and information purposes.

MANITOU BF SA - Limited company with board of directors - Share capital: 39,668,399 euros - 857 802 508 RCS Nantes