Technical sheet:

# **MRT 2145 115**

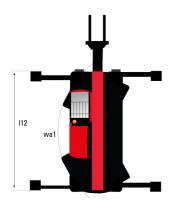
#### **VISION**

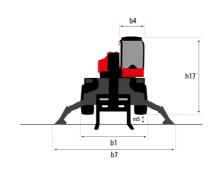


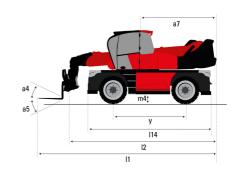


	MRT 2145 115 Created on April 28, 2024 at 5:18:41 AM
Capacities	Metric
Max. capacity	4500 kg
Max. lifting height	20.60 m
Max. outreach	18 m
Veight and dimensions	
verall length (with forks)	l1 7.93 m
ength to face of forks	l2 6.73 m
verall width	b1 2.48 m
verall height	h17 3.04 m
Iverall cab width	b4 0.96 m
round clearance	m4 0.37 m
/heelbase	y 2.73 m
ilt-up angle	a4 10 °
ilt-down angle	a5 107 °
urret rotation / rotation (Max.)	400 ° or 360 °
	14900 kg
Iverall weight	
orks length / width / section	l / e / s 1200 mm x 125 mm x 50 mm
/heels	
tandard tires	18-19,5
rive wheels (front / rear)	2/2
teering mode	2 wheel steer, 4 wheel steer, Crab mode
tabilisers	
tabs Type	Spider Type
ontrols with stabs	Stabs Commands Individual or Simultaneous
ngine	
ngine brand	Deutz
ngine norm	Stage V / Tier 4
ngine model	TCD 3.6 L4
C. Engine power rating / Power / Engine rotation	116 Hp / 85 kW @ 2200 rpm
flax. torque / Engine rotation (min)	460 Nm @ 1600 rpm
lumber of cylinders - Capacity of cylinders	4 - 3620 cm <sup>3</sup>
ingine cooling system	Water cooled
lectric circuit	Trace observed
lumber of batteries / Battery voltage	2 x 12 V
2V Battery capacity	120 Ah
attery starting current	(EN)850 A
ransmission	(LN)030 A
ransmission type	Hydrostatic
• •	2/2
umber of gears (forward / reverse)	
lax. travel speed	40 km/h
rawbar pull	9700 daN
arking brake	Automatic negative parking brake
ervice brake	Oil-immersed multi-discs braking on front & re axles
erformances	dyle2
enomances iradeability (laden / unladen)	40 70 % / 40 00 %
	48.70 % / 49.80 %
ydraulics	
ydraulic pump type	Variable displacement pump
ydraulic flow	116 l/min
ydraulic Pressure	275 bar
ank capacities	
ngine oil	111
ydraulic oil	150 I
uel tank	133
iesel Exhaust fluid (AdBlue® type)	111
oise and vibration	
oise at driving position (LpA)	68 dB
oise to environment (LwA)	106 dB
ibration to whole hand/arm	< 2.50 m/s <sup>2</sup>
liscellaneous	· 2.00 m/3
teering wheels (front / rear)	2/2
ontrols	2 Joysticks
afety cab homologation	ROPS - FOPS level 2 cab

## MRT 2145 115 - Dimensional drawing





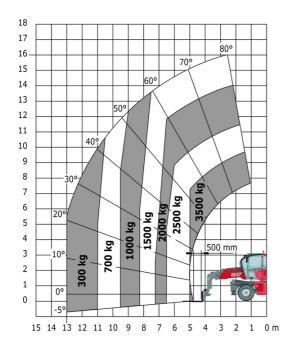


Other data
ength of frame
Vheelbase
Ground clearance
Counterweight offset (turret at 90°)
Tilt-up angle
ïlt-down angle
Overall length at stabilisers
ixternal turning radius (over tyres)
Overall width with stabilisers extended
Overall height
Ground clearance under front tires on stabilizers

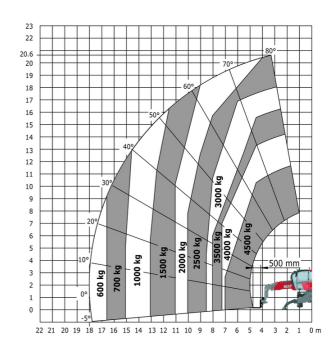
	Metric
l14	4.97 m
у	2.73 m
m4	0.37 m
a7	2.50 m
a4	10 °
a5	107 °
l12	4.71 m
Wa1	4.16 m
b7	4.98 m
h17	3.04 m
m5	0.18 m

#### MRT 2145 115 - Load chart

### Machine on tyres with forks Metric

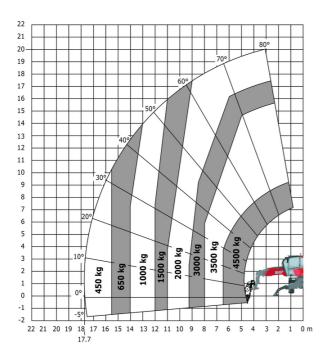


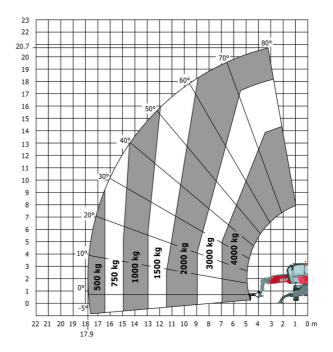
### Machine on lowered stabilisers with forks Metric



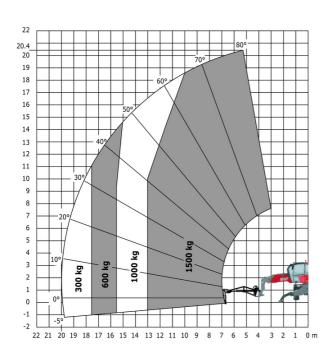
Machine on lowered stabilisers with winch 5000 kg Metric

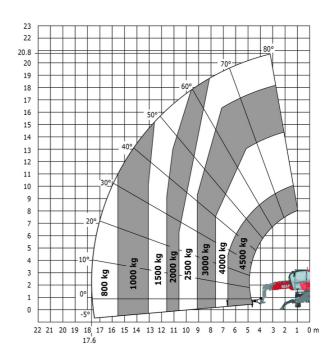
Machine on lowered stabilisers with 4000 kg jib (Metric)



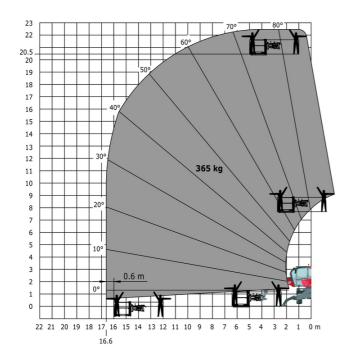


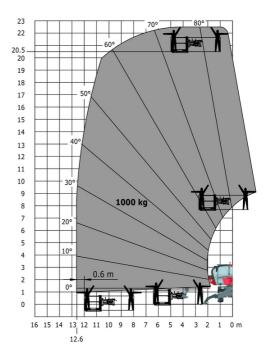
Machine on lowered stabilisers with 1500 kg jib with winch Machine on lowered stabilisers with hook 5000 kg (Metric) (Metric)





# Machine on lowered stabilisers with 365 kg platform Metric Machine on lowered stabilisers with 1000 kg platform Metric Metric









#### **Head Office**

B.P. 249 - 430 rue de l'Aubinière 44150 Ancenis Cedex - France Tel: +33 (0)2 40 09 10 11 - Fax: +33 (0)2 40 09 10 97 www.manitou.com



This publication provides a description of the configuration versions and options for Manitou products, which may differ for equipment. The equipment presented in this brochure may be part of a series, as an option, or it may not be available, depending on the versions. Manitou reserves the right, at any time and without notice, to amend the specifications described and represented. The specifications provided do not bind the manufacturer. For more details, please contact your Manitou agent. This is not a contractually binding document. The presentation of the products is not contractually binding. List of specifications non-exhaustive. The logos as well as the visual identity of the company are owned by Manitou and cannot be used without authorisation. All rights reserved. The photos and diagrams contained in this brochure are only provided for consultation and information purposes.

MANITOU BF SA - Limited company with board of directors - Share capital: 39,668,399 euros - 857 802 508 RCS Nantes