Technical sheet :

MRT 2145 115

VISION

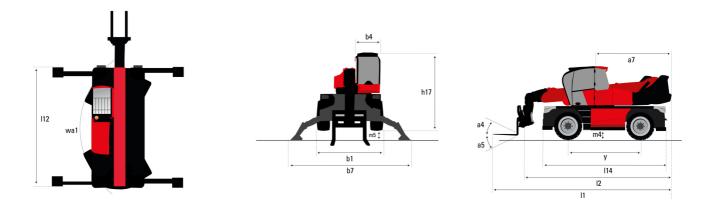




ART 2145 115	Created on	July 3.	2025 at	10:43	PM UTC

MRT 2145 115 Created on July 3,			
Capacities	Metric		
Max. capacity	4500 kg		
Max. lifting height	20.60 m		
Maximum outreach	18 m		
Weight and dimensions			
Overall length (with forks)	l1 7.93 m		
Length to face of forks	l2 6.73 m		
Overall width	b1 2.48 m		
Overall height	h17 3.04 m		
Overall cab width	b4 0.96 m		
Ground clearance	m4 0.37 m		
Wheelbase	y 2.73 m		
Tilt-up angle	a4 10 °		
Tilt-down angle	a5 107 °		
Turret rotation / rotation (Max.)	360 ° or 400 °		
Overall weight	14900 kg		
Forks length / width / section	l/e/s 1200 mm x 50 mm		
Wheels			
Standard tires	18-19,5		
Drive wheels (front / rear)	2/2		
Steering mode	2 wheel steer, 4 wheel steer, Crab mode		
Stabilisers	2 wheel steel, 4 wheel steel, clab mode		
Stabilizers Type	Spider Type		
Controls with stabs	Spider Type Stabs Commands Individual or Simultaneous		
Engine			
	Deutz		
Engine brand Engine norm			
-	Stage V, Tier 4		
Engine model	TCD 3.6 L4		
I.C. Engine power rating / Power / Engine rotation	116 Hp / 85 kW @ 2200 pm		
Max. torque / Engine rotation (min)	460 Nm @ 1600 pm		
Number of cylinders - Capacity of cylinders	4 - 3620 cm ³		
Engine cooling system	Water cooled		
Electric circuit			
Number of batteries / Battery voltage	2 x 12 V		
12V Battery capacity	120 Ah		
Battery starting current	(EN)850 A		
Transmission			
Transmission type	Hydrostatic		
Number of gears (forward / reverse)	2/2		
Max. travel speed	40 km/h		
Drawbar pull	9700 daN		
Parking brake	Automatic negative parking brake		
Service brake	Oil-immersed multi-discs braking on front & rear axles		
Performances			
Gradeability (laden / unladen)	48.70 % / 49.80 %		
Hydraulics			
Hydraulic pump type	Variable displacement pump		
Hydraulic flow	116 l/min		
Hydraulic Pressure	275 bar		
Tank capacities	273 bai		
Engine oil	111		
Fuel tank	133		
Diesel Exhaust fluid (AdBlue® type)	111		
Noise and vibration			
Noise at driving position (LpA)	68 dB		
Noise to environment (LwA)	106 dB		
Vibration on hands/arms	< 2.50 m/s ²		
Miscellaneous			
Steering wheels (front / rear)	2/2		
ontrols	2 Joysticks		
Cab certification	Cabin ROPS - FOPS level 2		
Attachment recognition system (E-Reco)	Standard		

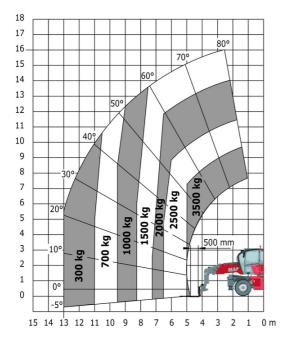
MRT 2145 115 - Dimensional drawing



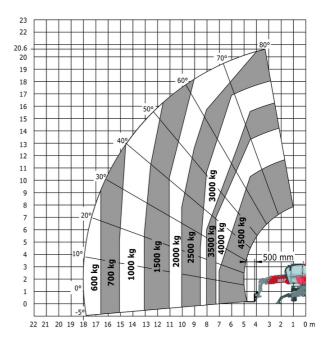
Other data		Metric
Length of frame	114	4.97 m
Wheelbase	у	2.73 m
Ground clearance	m4	0.37 m
Counterweight offset (turret at 90Ű)	а7	2.50 m
Tilt-up angle	a4	10 °
Tilt-down angle	a5	107 °
Overall length at stabilisers	112	4.71 m
External turning radius (over tyres)	Wa1	4.16 m
Overall width with stabilisers extended	b7	4.98 m
Overall height	h17	3.04 m
Ground clearance under front tires on stabilizers	m5	0.18 m

MRT 2145 115 - Load chart

Machine on tires with forks Metric

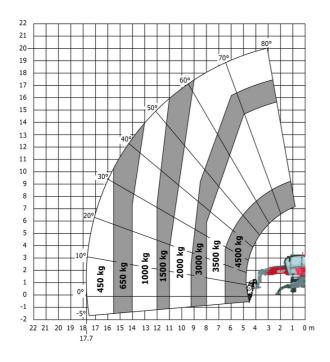


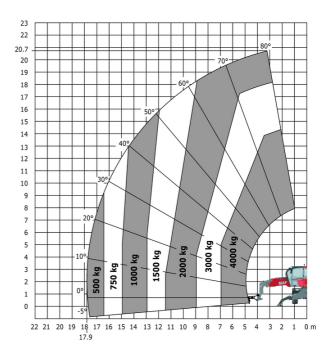
Machine on lowered stabilisers with forks Metric



Machine on lowered stabilisers with winch 5000 kg Metric

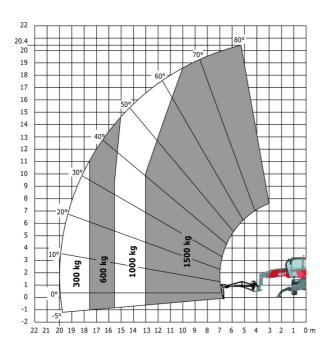
Machine on lowered stabilisers with 4000 kg jib (Metric)

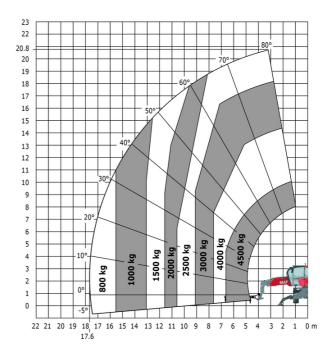




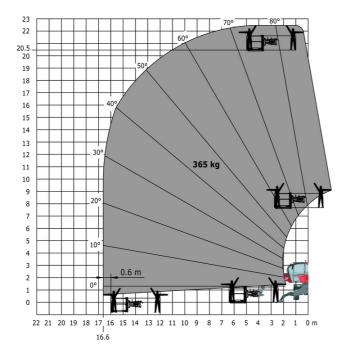
Machine on lowered stabilisers with 1500 kg jib with winch (Metric)

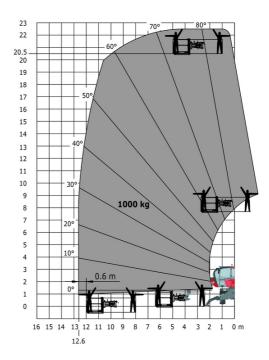
Machine on lowered stabilisers with 1500 kg jib with winch Machine on lowered stabilisers with hook 5000 kg (Metric)





Machine on lowered stabilisers with 365 kg platform Metric Machine on lowered stabilisers with 1000 kg platform Metric







Head Office B.P. 249 - 430 rue de l'Aubinière 44150 Ancenis Cedex - France Tel: +33 (0)2 40 09 10 11 - Fax: +33 (0)2 40 09 10 97 www.manitou.com



This publication provides a description of the configuration versions and options for Manitou products, which may differ for equipment. The equipment presented in this brochure may be part of a series, as an option, or it may not be available, depending on the versions. Manitou reserves the right, at any time and without notice, to amend the specifications described and represented. The specifications provided do not bind the manufacturer. For more details, please contact your Manitou agent. This is not a contractually binding document. The presentation of the products is not contractually binding. List of specifications non-exhaustive. The logos as well as the visual identity of the company are owned by Manitou and cannot be used without authorisation. All rights reserved. The photos and diagrams contained in this brochure are only provided for consultation and information purposes.

MANITOU BF SA - Limited company with board of directors - Share capital: 39,668,399 euros - 857 802 508 RCS Nantes