Technical sheet:

MRT 2145 115

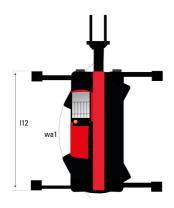
VISION

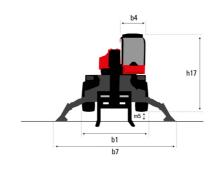


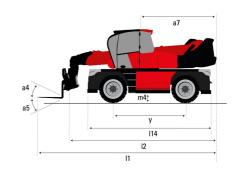


	MRT 2145 115 CIE	MRT 2145 115 Created on April 28, 2024 at 11:53:11 PM U		
Capacities		Metric		
Max. capacity		4500 kg		
Max. lifting height		20.60 m		
Max. outreach		18 m		
Weight and dimensions				
Overall length (with forks)	l1	7.93 m		
Length to face of forks	12	6.73 m		
Overall width	b1	2.48 m		
Overall height	h17	3.04 m		
Overall cab width	b4	0.96 m		
Ground clearance	m4	0.37 m		
Wheelbase	y	2.73 m		
Tilt-up angle	a4	10 °		
Tilt-down angle	a5	107 °		
Turret rotation / rotation (Max.)	uo	400 ° or 360 °		
Overall weight		14900 kg		
Forks length / width / section	I / e / s	1200 mm x 125 mm x 50 mm		
Wheels	17678	1200 11111 X 123 11111 X 30 111111		
		10 10 5		
Standard tires		18-19,5 2 / 2		
Drive wheels (front / rear)				
Steering mode Stabilisers		2 wheel steer, 4 wheel steer, Crab mode		
		Onidea Tone		
Stabs Type		Spider Type		
Controls with stabs		Stabs Commands Individual or Simultaneous		
Engine				
Engine brand		Deutz		
Engine norm		Stage V / Tier 4		
Engine model		TCD 3.6 L4		
.C. Engine power rating / Power / Engine rotation		116 Hp / 85 kW @ 2200 rpm		
Max. torque / Engine rotation (min)		460 Nm @ 1600 rpm		
Number of cylinders - Capacity of cylinders		4 - 3620 cm³		
Engine cooling system		Water cooled		
Electric circuit				
Number of batteries / Battery voltage		2 x 12 V		
12V Battery capacity		120 Ah		
Battery starting current		(EN)850 A		
Transmission				
Transmission type		Hydrostatic		
Number of gears (forward / reverse)		2 / 2		
Max. travel speed		40 km/h		
Drawbar pull		9700 daN		
Parking brake		Automatic negative parking brake		
Canina hunta		Oil-immersed multi-discs braking on front & rea		
Service brake		axles		
Performances				
Gradeability (laden / unladen)		48.70 % / 49.80 %		
Hydraulics				
Hydraulic pump type		Variable displacement pump		
Hydraulic flow		116 l/min		
Hydraulic Pressure		275 bar		
Tank capacities				
Engine oil		11		
Hydraulic oil		150 l		
Fuel tank		133 l		
Diesel Exhaust fluid (AdBlue® type)		11		
Noise and vibration				
Noise at driving position (LpA)		68 dB		
Noise to environment (LwA)		106 dB		
Vibration to whole hand/arm		< 2.50 m/s ²		
Miscellaneous				
Steering wheels (front / rear)		2 / 2		
Controls		2 Joysticks		
2011010		2 Juyoutro		
Safety cab homologation		ROPS - FOPS level 2 cab		

MRT 2145 115 - Dimensional drawing





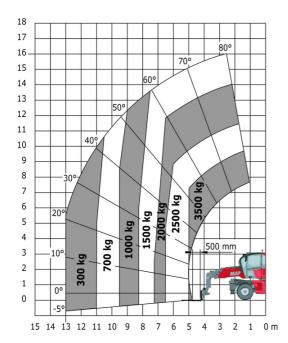


Other data	
Length of frame	
Wheelbase	
Ground clearance	
Counterweight offset (turret at 90°)	
Tilt-up angle	
Tilt-down angle	
Overall length at stabilisers	
External tuming radius (over tyres)	
Overall width with stabilisers extended	
Overall height	
Ground clearance under front tires on stabilizers	

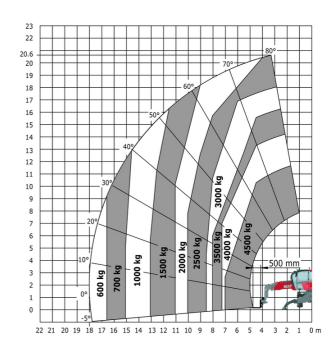
	Metric
l14	4.97 m
у	2.73 m
m4	0.37 m
a7	2.50 m
a4	10 °
a5	107 °
l12	4.71 m
Wa1	4.16 m
b7	4.98 m
h17	3.04 m
m5	0.18 m

MRT 2145 115 - Load chart

Machine on tyres with forks Metric

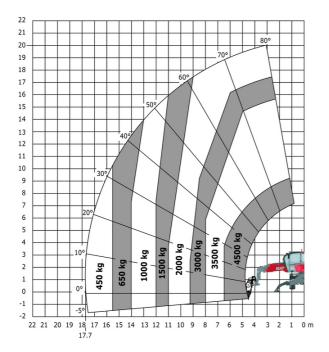


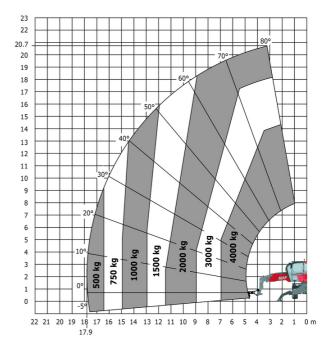
Machine on lowered stabilisers with forks Metric



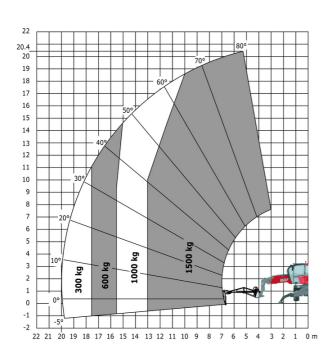
Machine on lowered stabilisers with winch 5000 kg Metric

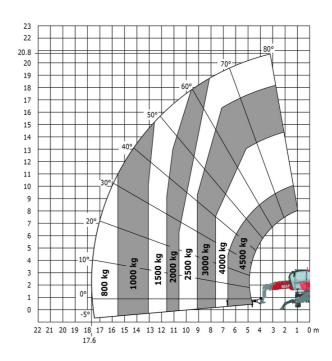
Machine on lowered stabilisers with 4000 kg jib (Metric)



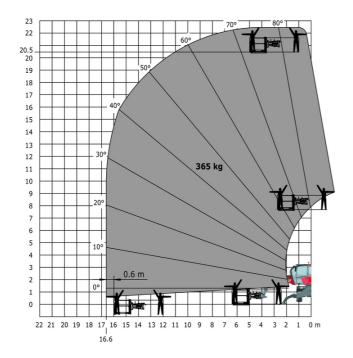


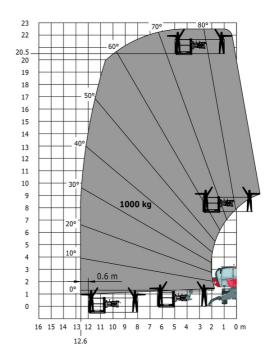
Machine on lowered stabilisers with 1500 kg jib with winch Machine on lowered stabilisers with hook 5000 kg (Metric) (Metric)





Machine on lowered stabilisers with 365 kg platform Metric Machine on lowered stabilisers with 1000 kg platform Metric Metric









Head Office

B.P. 249 - 430 rue de l'Aubinière 44150 Ancenis Cedex - France Tel: +33 (0)2 40 09 10 11 - Fax: +33 (0)2 40 09 10 97 www.manitou.com



This publication provides a description of the configuration versions and options for Manitou products, which may differ for equipment. The equipment presented in this brochure may be part of a series, as an option, or it may not be available, depending on the versions. Manitou reserves the right, at any time and without notice, to amend the specifications described and represented. The specifications provided do not bind the manufacturer. For more details, please contact your Manitou agent. This is not a contractually binding document. The presentation of the products is not contractually binding. List of specifications non-exhaustive. The logos as well as the visual identity of the company are owned by Manitou and cannot be used without authorisation. All rights reserved. The photos and diagrams contained in this brochure are only provided for consultation and information purposes.

MANITOU BF SA - Limited company with board of directors - Share capital: 39,668,399 euros - 857 802 508 RCS Nantes