Technical sheet:

MRT 2260

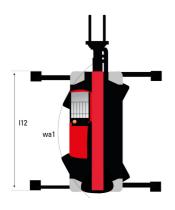
VISION +

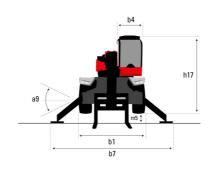


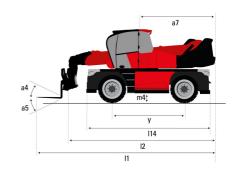


	MRT 2260 Created on September 13, 2025 at 9:1	- / uvi
Capacities	Metric	
Max. capacity	6000 kg	
lax. lifting height	21.80 m	
aximum outreach	18.20 m	
eight and dimensions		
verall length (with forks)	l1 8.17 m	
ength to face of forks	12 6.97 m	
verall width	b1 2.50 m	
verall height	h17 3.10 m	
verall cab width	b4 0.96 m	
round clearance	m4 0.38 m	
heelbase	y 3.05 m	
It-up angle	a4 12°	
It-down angle	a5 110 °	
urret rotation	360 °	
verall weight	18000 kg	
•		
orks length / width / section	I / e / s 1200 mm x 100 mm x 60 mm	ı
heels	ALEKE DOOF	
andard tires	445/65 R22,5	
ive wheels (front / rear)	2/2	
eering mode	2 wheel steer, 4 wheel steer, Crab	mode
abilisers		
abilizers Type	Telescopic Duplex	
ontrols with stabs	Stabs Commands Individual or Simul	taneous
ngine		
gine brand	Yanmar	
gine norm	Stage V, Tier 4	
gine model	4TN107FHT-6SMU1	
. Engine power rating / Power	156 Hp / 115 kW	
ax. torque / Engine rotation (min)	602 Nm @ 1500 rpm	
imber of cylinders - Capacity of cylinders	4 - 4567 cm ³	
ngine cooling system	Water cooled	
ectric circuit		
umber of batteries / Battery voltage	2 x 12 V	
2V Battery capacity	120 Ah	
ittery starting current	(EN)850 A	
ansmission		
ansmission type	Hydrostatic	
arbox / Number of gears (forward) / Number of gears (reverse)	Speedshift / 2 / 2	
ax. travel speed	40 km/h	
awbar pull	8600 daN	
rking brake	Automatic negative parking bra	ke
rvice brake	Oil-immersed multi-discs braking on f	ront & re
	axles	
erformances		
radeability (laden / unladen)	40.40 % / 45.50 %	
draulics		
draulic pump type	Variable displacement pump	
draulic flow	172 l/min	
draulic Pressure	350 bar	
nk capacities		
gine oil	13	
el tank	270	
esel Exhaust fluid (AdBlue® type)	241	
ise and vibration		
ise at driving position (LpA)	68 dB	
ise to environment (LwA)	108 dB	
• * *		
oration on hands/arms	< 2.50 m/s²	
iscellaneous		
eering wheels (front / rear)	2/2	
ontrols	2 Joysticks	
ab certification	Cabin ROPS - FOPS level 2	

MRT 2260 - Dimensional drawing








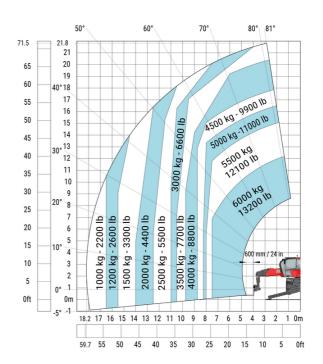
Other data		Metric
Length of frame	l14	5.69 m
Wheelbase	у	3.05 m
Ground clearance	m4	0.38 m
Counterweight offset (turret at 90Ű)	a7	2.97 m
Tilt-up angle	a4	12 °
Tilt-down angle	a5	110 °
Overall length at stabilisers	l12	5.30 m
External turning radius (over tyres)	Wa1	4.46 m
Overall width with stabilisers extended	b7	5.79 m
Overall height	h17	3.10 m
Frame leveling corrector	a9	+/- 7 °
Ground clearance under front tires on stabilizers	m5	0.38 m

MRT 2260 - Load chart

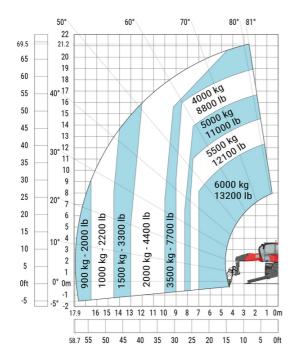
Machine on tires with forks Metric

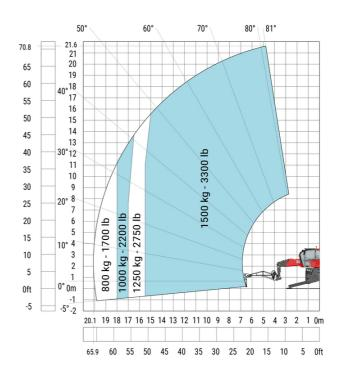


Machine on lowered stabilisers with forks (CAF) Metric



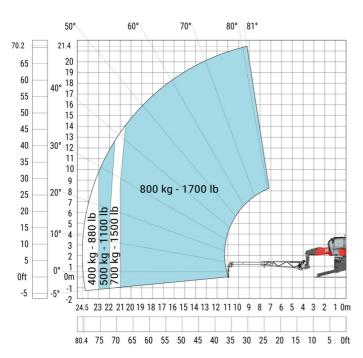
Machine on lowered stabilisers with winch 6000 kg (Metric) Machine on lowered stabilisers with 1500 kg jib with winch (Metric)

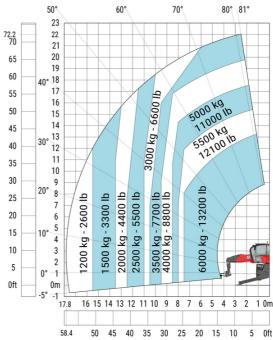




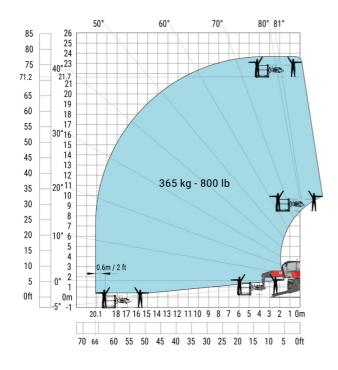
Machine on lowered stabilisers with extensible jib with winch (Metric)

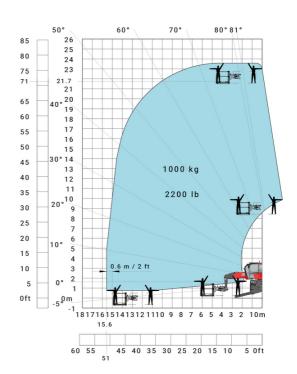
Machine on lowered stabilisers with hook 6000 kg (Metric)





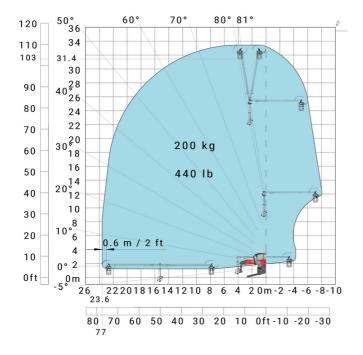
Machine on lowered stabilisers with 365 kg platform Metric Machine on lowered stabilisers with 1000 kg platform Metric

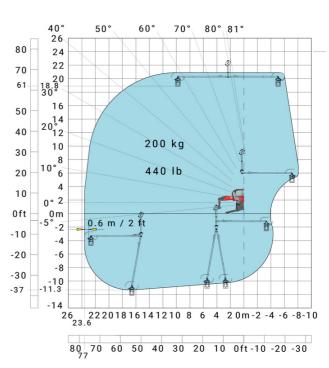




Machine on lowered stabilisers with 3D positive Metric

Machine on lowered stabilisers with 3D positive / negative Metric









Head Office

B.P. 249 - 430 rue de l'Aubinière 44150 Ancenis Cedex - France Tel: +33 (0)2 40 09 10 11 - Fax: +33 (0)2 40 09 10 97 www.manitou.com



This publication provides a description of the configuration versions and options for Manitou products, which may differ for equipment. The equipment presented in this brochure may be part of a series, as an option, or it may not be available, depending on the versions. Manitou reserves the right, at any time and without notice, to amend the specifications described and represented. The specifications provided do not bind the manufacturer. For more details, please contact your Manitou agent. This is not a contractually binding document. The presentation of the products is not contractually binding. List of specifications non-exhaustive. The logos as well as the visual identity of the company are owned by Manitou and cannot be used without authorisation. All rights reserved. The photos and diagrams contained in this brochure are only provided for consultation and information purposes.

MANITOU BF SA - Limited company with board of directors - Share capital: 39,668,399 euros - 857 802 508 RCS Nantes