Technical sheet:

MRT 2545 115

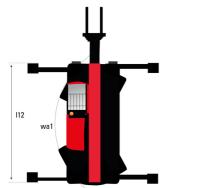
VISION

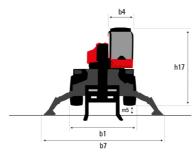




	MRT 2545 115 Created on December 21, 2024 at 2:13
Capacities	Metric
Max. capacity	4500 kg
Max. lifting height	24.60 m
Max. outreach	19.50 m
Veight and dimensions	
verall length (with forks)	l1 8.92 m
ength to face of forks	l2 7.72 m
verall width	b1 2.48 m
verall height	h17 3.04 m
Iverall cab width	b4 0.96 m
round clearance	m4 0.37 m
/heelbase	y 2.73 m
ilt-up angle	a4 10 °
	a5 107 °
ilt-down angle	
urret rotation / rotation (Max.)	400 ° or 360 °
lverall weight	15910 kg
orks length / width / section	I / e / s 1200 mm x 125 mm x 50 mm
/heels	
tandard tires	18-19,5
rive wheels (front / rear)	2/2
teering mode	2 wheel steer, 4 wheel steer, Crab mo
tabilisers	
tabilizers Type	Spider Type
Controls with stabs	Stabs Commands Individual or Simultan
ingine	
ngine brand	Deutz
ngine norm	Stage V / Tier 4
ngine model	TCD 3.6 L4
C. Engine power rating / Power	116 Hp / 85 kW
Aax. torque / Engine rotation (min)	460 Nm @ 1600 rpm
	4 · 3620 cm³
lumber of cylinders - Capacity of cylinders	
ngine cooling system	Water cooled
Electric circuit	
Number of batteries / Battery voltage	2 x 12 V
Battery starting current	(EN)850 A
ransmission	
ransmission type	Hydrostatic
lumber of gears (forward / reverse)	2/2
fax. travel speed	40 km/h
rawbar pull	9700 daN
arking brake	Automatic negative parking brake
hades hades	Oil-immersed multi-discs braking on from
ervice brake	axles
erformances	
radeability (laden / unladen)	48.70 % / 49.80 %
lydraulics	
lydraulic pump type	Variable displacement pump
lydraulic flow	116 l/min
lydraulic Pressure	275 bar
ank capacities	27.0.00
ngine oil	11
uel tank	130 I
iesel Exhaust fluid (AdBlue® type)	
The state of the s	111
loise and vibration	
oise at driving position (LpA)	68 dB
loise to environment (LwA)	106 dB
ibration on hands/arms	< 2.50 m/s²
fiscellaneous	
teering wheels (front / rear)	2/2
ontrols	2 Joysticks
Safety cab homologation	Cabin ROPS - FOPS level 2
Attachment recognition system (E-Reco)	Standard

MRT 2545 115 - Dimensional drawing







Other data	
Length of frame	
Wheelbase	
Ground clearance	
Counterweight offset (turret at 90°)	
Tilt-up angle	
Tilt-down angle	
Overall length at stabilisers	
External turning radius (over tyres)	
Overall width with stabilisers extended	
Overall height	
Ground clearance under front tires on stabilizers	

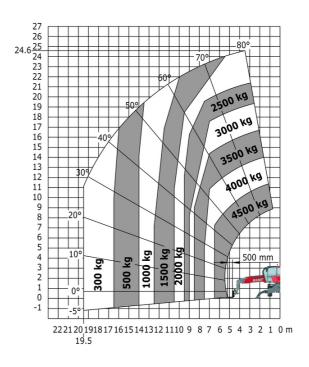
l14
у
m4
a7
a4
a5
l12
Wa1
b7
h17
m5

MRT 2545 115 - Load chart

Machine on tires with forks Metric

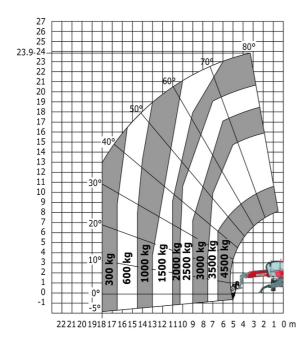
18 17 16.3 16 15 60° 14 13 509 12 40° 10 9 8 -30 7 6 20° 5 4 500 mm 1000 kg 2000 kg 2500 kg 1500 kg 3 800 kg 15 14 13 12 11 10 9 13.1 5 3 2 1 0 m 8 7 6 4

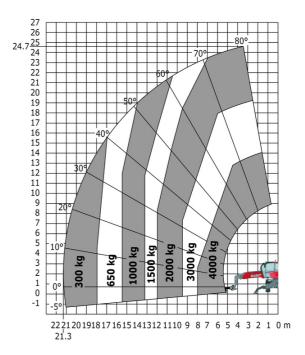
Machine on lowered stabilisers with forks Metric



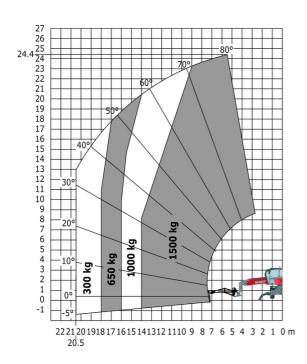
Machine on lowered stabilisers with winch 5000 kg Metric

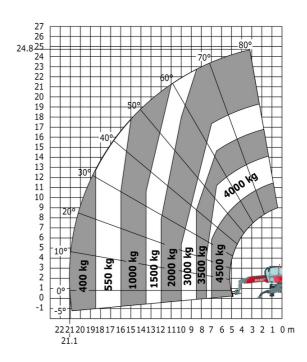
Machine on lowered stabilisers with 4000 kg jib (Metric)



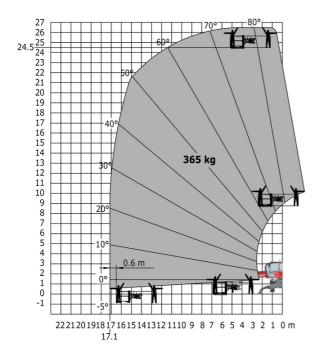


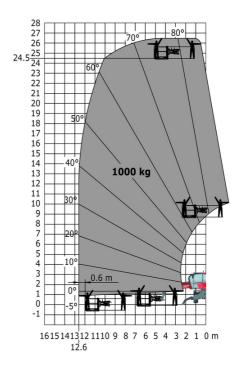
Machine on lowered stabilisers with 1500 kg jib with winch Machine on lowered stabilisers with hook 5000 kg (Metric) (Metric)





Machine on lowered stabilisers with 365 kg platform Metric Machine on lowered stabilisers with 1000 kg platform Metric









Head Office

B.P. 249 - 430 rue de l'Aubinière 44150 Ancenis Cedex - France Tel: +33 (0)2 40 09 10 11 - Fax: +33 (0)2 40 09 10 97 www.manitou.com



This publication provides a description of the configuration versions and options for Manitou products, which may differ for equipment. The equipment presented in this brochure may be part of a series, as an option, or it may not be available, depending on the versions. Manitou reserves the right, at any time and without notice, to amend the specifications described and represented. The specifications provided do not bind the manufacturer. For more details, please contact your Manitou agent. This is not a contractually binding document. The presentation of the products is not contractually binding. List of specifications non-exhaustive. The logos as well as the visual identity of the company are owned by Manitou and cannot be used without authorisation. All rights reserved. The photos and diagrams contained in this brochure are only provided for consultation and information purposes.

MANITOU BF SA - Limited company with board of directors - Share capital: 39,668,399 euros - 857 802 508 RCS Nantes