Technical sheet:

# **MRT 2545 115**

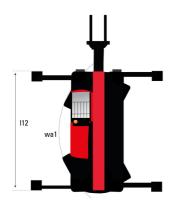
### **VISION**

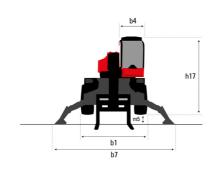


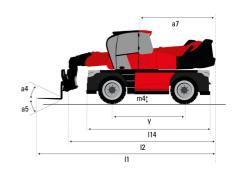


	MRT 2545 115 Created on June 1, 2025 at 11:27 AM L
Capacities	Imperial
Max. capacity	9921 lb
Max. lifting height	80 ft 9 in
laximum outreach	64 ft
eight and dimensions	
verall length (with forks)	l1 29 ft 3 in
ength to face of forks	l2 25 ft 4 in
verall width	b1 8 ft 2 in
verall height	h17 10 ft
verall cab width	b4 3 ft 2 in
round clearance	m4 1 ft 3 in
heelbase	
	y 8 ft 11 in a4 10 °
ilt-up angle	
It-down angle	a5 107°
urret rotation / rotation (Max.)	400 ° or 360 °
verall weight	35076 lb
orks length / width / section	1 / e / s 47 in x 5 in x 2 in
heels	
landard tires	18-19,5
rive wheels (front / rear)	2/2
teering mode	2 wheel steer, 4 wheel steer, Crab mode
tabilisers	
tabilizers Type	Spider Type
ontrols with stabs	Stabs Commands Individual or Simultaneous
ngine	
ngine brand	Deutz
ngine norm	Stage V, Tier 4
ngine model	TCD 3.6 L4
C. Engine power rating / Power	116 Hp / 85 kW
fax. torque / Engine rotation (min)	339 ft/lbs @ 1600 rpm
lumber of cylinders - Capacity of cylinders	4 - 221 in³
ngine cooling system	Water cooled
lectric circuit	
lumber of batteries / Battery voltage	2 x 12 V
attery starting current	(EN)850 A
ransmission	(EN)000 A
ransmission type	Hydrostatic
umber of gears (forward / reverse)	2/2
lax. travel speed	25 mph
rawbar pull	9700 daN
arking brake	Automatic negative parking brake
ervice brake	Oil-immersed multi-discs braking on front & rea axles
erformances	and and an analysis of the second
radeability (laden / unladen)	48.70 % / 49.80 %
ydraulics	70.70 %
ydraulic pump type	Variable displacement pump
ydraulic flow	
•	31 US gpm 3989 PSI
ydraulic Pressure	3484 621
ank capacities	
ngine oil	3 US gal
uel tank	34 US gal
iesel Exhaust fluid (AdBlue® type)	3 US gal
oise and vibration	
oise at driving position (LpA)	68 dB
oise to environment (LwA)	106 dB
bration on hands/arms	< 2.50 m/s <sup>2</sup>
fiscellaneous	
teering wheels (front / rear)	2/2
ontrols	2 Joysticks
ab certification	Cabin ROPS - FOPS level 2
Attachment recognition system (E-Reco)	Standard

# MRT 2545 115 - Dimensional drawing







Other data	
Length of frame	
Wheelbase	
Ground clearance	
Counterweight offset (turret at 90°)	
Tilt-up angle	
Tilt-down angle	
Overall length at stabilisers	
External turning radius (over tyres)	
Overall width with stabilisers extended	
Overall height	
Ground clearance under front tires on stabilizers	

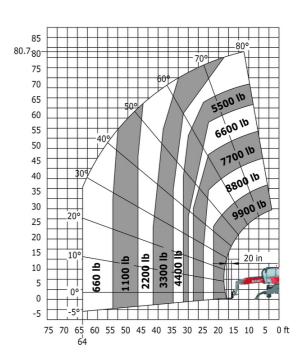
	terror dell'
	Imperial
l14	16 ft 4 in
у	8 ft 11 in
m4	1 ft 3 in
a7	9 ft 11 in
a4	10 °
a5	107 °
l12	15 ft 5 in
Wa1	13 ft 8 in
b7	16 ft 4 in
h17	10 ft
m5	7 in

## MRT 2545 115 - Load chart

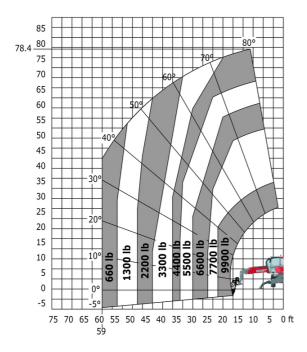
## Machine on tires with forks Imperial

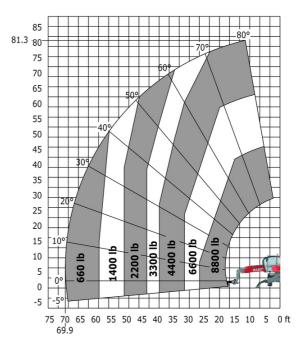
#### 50 60° 40 35 30 309 20 20° 15 20 in 2200 lb 3300 lb 10 4400 lb 1700/lb 5500 lb q1 099 45 | 43 30 25 20 15 10 5 0 ft 40

# Machine on lowered stabilisers with forks Imperial



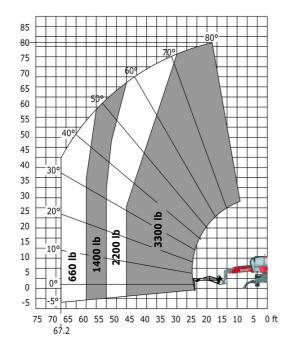
Machine on lowered stabilisers with winch 5000 kg Imperial Machine on lowered stabilisers with 4000 kg jib (Imperial)

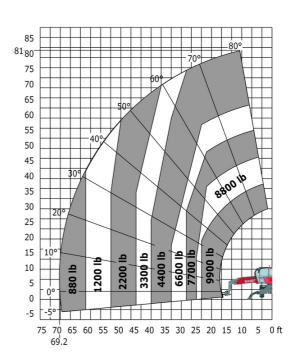




Machine on lowered stabilisers with 1500 kg jib with winch Machine on lowered stabilisers with hook 5000 kg (Imperial)

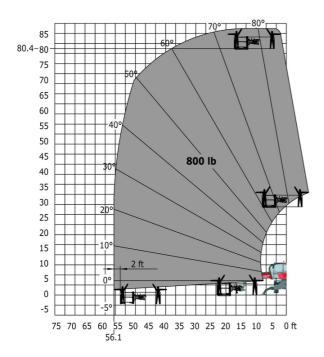
(Imperial)

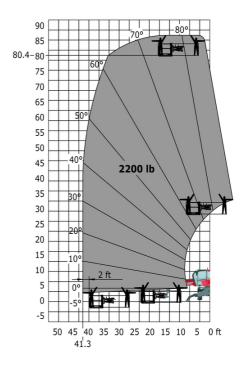




Machine on lowered stabilisers with 365 kg platform Imperial

Machine on lowered stabilisers with 1000 kg platform Imperial









#### **Head Office**

B.P. 249 - 430 rue de l'Aubinière 44150 Ancenis Cedex - France Tel: +33 (0)2 40 09 10 11 - Fax: +33 (0)2 40 09 10 97 www.manitou.com



This publication provides a description of the configuration versions and options for Manitou products, which may differ for equipment. The equipment presented in this brochure may be part of a series, as an option, or it may not be available, depending on the versions. Manitou reserves the right, at any time and without notice, to amend the specifications described and represented. The specifications provided do not bind the manufacturer. For more details, please contact your Manitou agent. This is not a contractually binding document. The presentation of the products is not contractually binding. List of specifications non-exhaustive. The logos as well as the visual identity of the company are owned by Manitou and cannot be used without authorisation. All rights reserved. The photos and diagrams contained in this brochure are only provided for consultation and information purposes.

MANITOU BF SA - Limited company with board of directors - Share capital: 39,668,399 euros - 857 802 508 RCS Nantes