Technical sheet :

# MRT 2545 115

VISION

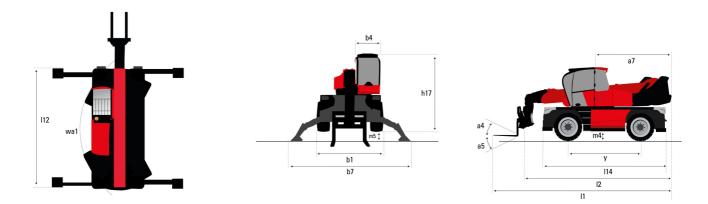




RT 2545 115	Created on M	av 2.	2024 at	2:00:41	PM UTC

	MRT 2545 115	Created on May 2, 2024 at 2:00:41 PM UT
Capacities		Metric
Max. capacity		4500 kg
Max. lifting height		24.60 m
Max. outreach		19.50 m
Weight and dimensions		
Overall length (with forks)	11	8.92 m
Length to face of forks	12	7.72 m
Overall width	b1	2.48 m
Overall height	h17	3.04 m
Overall cab width	b4	0.96 m
Ground clearance	m4	0.37 m
Wheelbase	у	2.73 m
Tilt-up angle	a4	10 °
Tilt-down angle	a5	107 °
Turret rotation / rotation (Max.)	45	400 ° or 360 °
Overall weight		15910 kg
Forks length / width / section	l / e / s	1200 mm x 125 mm x 50 mm
Wheels	17 67 5	
Standard tires		18-19,5
Drive wheels (front / rear)		2 / 2 2 wheel steer, 4 wheel steer, Crab mode
Steering mode Stabilisers		2 wheel steer, 4 wheel steer, crab mode
		Caider Tree
Stabs Type		Spider Type
Controls with stabs		Stabs Commands Individual or Simultaneous
Engine		Deute
Engine brand		Deutz
Engine norm		Stage V / Tier 4
Engine model		TCD 3.6 L4
I.C. Engine power rating / Power		116 Hp / 85 kW
Max. torque / Engine rotation (min)		460 Nm @ 1600 rpm
Number of cylinders - Capacity of cylinders		4 - 3620 cm <sup>3</sup>
Engine cooling system		Water cooled
Electric circuit		010.1/
Number of batteries / Battery voltage		2 x 12 V
Battery starting current		(EN)850 A
Transmission		
Transmission type		Hydrostatic
Number of gears (forward / reverse)		2/2
Max. travel speed		40 km/h
Drawbar pull		9700 daN
Parking brake		Automatic negative parking brake
Service brake		Oil-immersed multi-discs braking on front & rear axles
Performances		
Gradeability (laden / unladen)		48.70 % / 49.80 %
Hydraulics		
Hydraulic pump type		Variable displacement pump
Hydraulic flow		116 l/min
Hydraulic Pressure		275 bar
Tank capacities		275 bai
Engine oil		111
		144
		144 1
Hydraulic oil Fuel took		
Fuel tank		130 l
Fuel tank Diesel Exhaust fluid (AdBlue® type)		
Fuel tank Diesel Exhaust fluid (AdBlue® type) Noise and vibration		130 I 11 I
Fuel tank Diesel Exhaust fluid (AdBlue® type) Noise and vibration Noise at driving position (LpA)	_	130   11   68 dB
Fuel tank Diesel Exhaust fluid (AdBlue® type) Noise and vibration Noise at driving position (LpA) Noise to environment (LwA)		130   11   68 dB 106 dB
Fuel tank Diesel Exhaust fluid (AdBlue® type) Noise and vibration Noise at driving position (LpA) Noise to environment (LwA) Vibration to whole hand/arm		130 I 11 I 68 dB
Fuel tank Diesel Exhaust fluid (AdBlue® type) Noise and vibration Noise at driving position (LpA) Noise to environment (LwA) Vibration to whole hand/arm Miscellaneous		130 l 11 l 68 dB 106 dB < 2.50 m/s²
Fuel tank Diesel Exhaust fluid (AdBlue® type) Noise and vibration Noise at driving position (LpA) Noise to environment (LwA) Vibration to whole hand/arm Miscellaneous Steering wheels (front / rear)		130   11   68 dB 106 dB < 2.50 m/s <sup>2</sup> 2 / 2
Fuel tank Diesel Exhaust fluid (AdBlue® type) Nolse and vibration Noise at driving position (LpA) Noise to environment (LwA) Vibration to whole hand/arm Miscellaneous		130 l 11 l 68 dB 106 dB < 2.50 m/s²

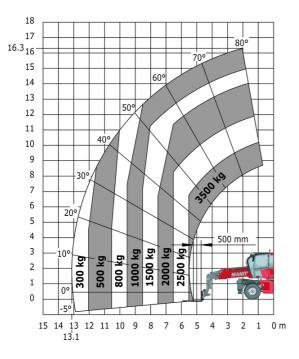
# MRT 2545 115 - Dimensional drawing



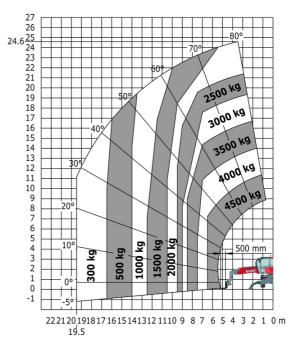
Other data		Metric
Length of frame	114	4.97 m
Wheelbase	у	2.73 m
Ground clearance	m4	0.37 m
Counterweight offset (turret at 90°)	а7	3.02 m
Tilt-up angle	a4	10 °
Tilt-down angle	a5	107 °
Overall length at stabilisers	112	4.71 m
External turning radius (over tyres)	Wa1	4.16 m
Overall width with stabilisers extended	b7	4.98 m
Overall height	h17	3.04 m
Ground clearance under front tires on stabilizers	m5	0.18 m

## MRT 2545 115 - Load chart

#### Machine on tyres with forks Metric

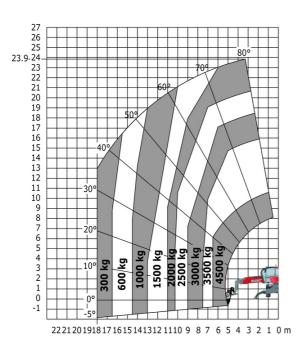


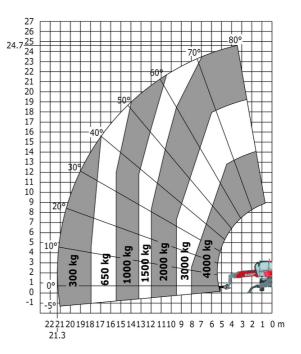
# Machine on lowered stabilisers with forks Metric



### Machine on lowered stabilisers with winch 5000 kg Metric

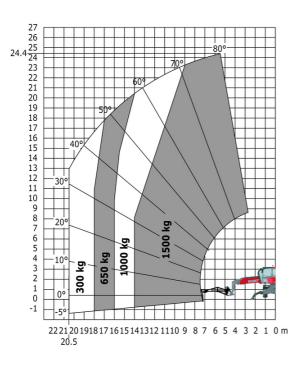
Machine on lowered stabilisers with 4000 kg jib (Metric)

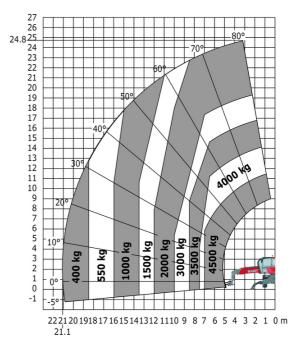




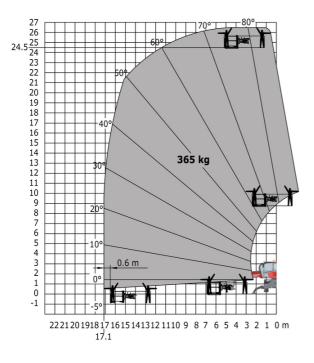
Machine on lowered stabilisers with 1500 kg jib with winch (Metric)

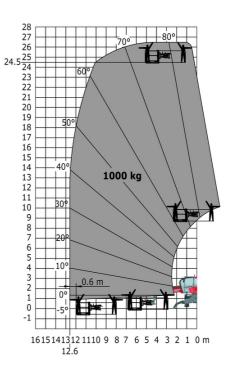
Machine on lowered stabilisers with 1500 kg jib with winch Machine on lowered stabilisers with hook 5000 kg (Metric)





Machine on lowered stabilisers with 365 kg platform Metric Machine on lowered stabilisers with 1000 kg platform Metric







Head Office B.P. 249 - 430 rue de l'Aubinière 44150 Ancenis Cedex - France Tel: +33 (0)2 40 09 10 11 - Fax: +33 (0)2 40 09 10 97 www.manitou.com



This publication provides a description of the configuration versions and options for Manitou products, which may differ for equipment. The equipment presented in this brochure may be part of a series, as an option, or it may not be available, depending on the versions. Manitou reserves the right, at any time and without notice, to amend the specifications described and represented. The specifications provided do not bind the manufacturer. For more details, please contact your Manitou agent. This is not a contractually binding document. The presentation of the products is not contractually binding. List of specifications non-exhaustive. The logos as well as the visual identity of the company are owned by Manitou and cannot be used without authorisation. All rights reserved. The photos and diagrams contained in this brochure are only provided for consultation and information purposes.

MANITOU BF SA - Limited company with board of directors - Share capital: 39,668,399 euros - 857 802 508 RCS Nantes