Technical sheet:

# **MRT 2570**

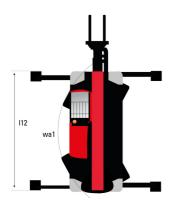
#### **VISION +**

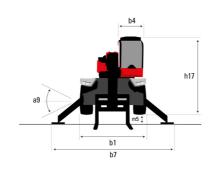


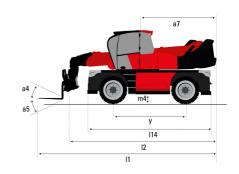


	MRT 2370 Credited	on January 31, 2025 at 10:55 AM
Capacities		Metric
flax, capacity		7000 kg
ax. lifting height		24.80 m
ax. outreach		20.50 m
eight and dimensions		
verall length (with forks)	l1	8.87 m
ength to face of forks	12	7.67 m
verall width	b1	2.50 m
verall height	h17	3.10 m
verall cab width	b4	0.96 m
round clearance	m4	0.38 m
heelbase	у	3.25 m
It-up angle	a4	12 °
It-down angle	a5	110 °
•	dS	360 °
urret rotation		
verall weight		21300 kg
orks length / width / section	l/e/s	1200 mm x 125 mm x 60 mm
heels		
andard tires		445/65 R22,5
rive wheels (front / rear)		2/2
teering mode		2 wheel steer, 4 wheel steer, Crab mode
abilisers		
tabilizers Type		Telescopic Duplex
ontrols with stabs		Stabs Commands Individual or Simultaneous
ngine		
ngine brand		Yanmar
ngine norm		Stage V / Tier 4
ngine model		4TN107FTT-6SMU1
C. Engine power rating / Power		173 Hp / 127 kW
ax. torque / Engine rotation (min)		805 Nm @ 1500 rpm
umber of cylinders - Capacity of cylinders		4 - 4567 cm³
ngine cooling system		Water cooled
lectric circuit		water cooled
		2 x 12 V
umber of batteries / Battery voltage		
2V Battery capacity		120 Ah
attery starting current		(EN)850 A
ransmission		
ransmission type		Hydrostatic
earbox / Number of gears (forward) / Number of gears (reverse)		Speedshift / 2 / 2
ax. travel speed		40 km/h
rawbar pull		9200 daN
arking brake		Automatic negative parking brake
ervice brake		Oil-immersed multi-discs braking on front & re
		axles
erformances		
radeability (laden / unladen)		32.40 % / 41.40 %
ydraulics		
ydraulic pump type		Variable displacement pump
ydraulic flow		172 l/min
ydraulic Pressure		350 bar
nk capacities		
igine oil		13 l
iel tank		320 I
esel Exhaust fluid (AdBlue® type)		24 I
pise and vibration		
pise at driving position (LpA)		67 dB
		108 dB
pise to environment (LwA)		
bration on hands/arms		< 2.50 m/s <sup>2</sup>
liscellaneous		
teering wheels (front / rear)		2/2
ontrols		2 Joysticks
afety cab homologation		Cabin ROPS - FOPS level 2

# MRT 2570 - Dimensional drawing





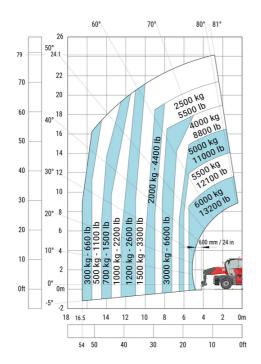


Other data	
Length of frame	
Wheelbase	
Ground clearance	
Counterweight offset (turret at 90°)	
Tilt-up angle	
Tilt-down angle	
Overall length at stabilisers	
External turning radius (over tyres)	
Overall width with stabilisers extended	
Overall height	
Frame leveling corrector	
Ground clearance under front tires on stabilizers	

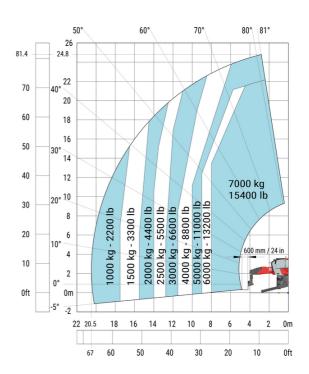
	Metric
l14	5.92 m
у	3.25 m
m4	0.38 m
a7	3.45 m
a4	12 °
a5	110°
l12	5.62 m
Wa1	4.63 m
b7	6.04 m
h17	3.10 m
a9	+/- 7 °
m5	0.40 m

## MRT 2570 - Load chart


## Machine on tires with forks Metric

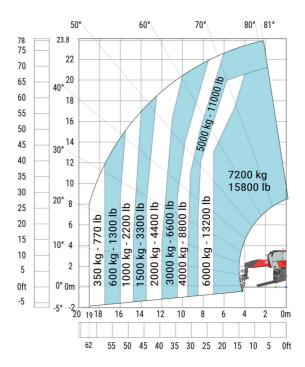


## Machine on lowered stabilisers with forks Metric



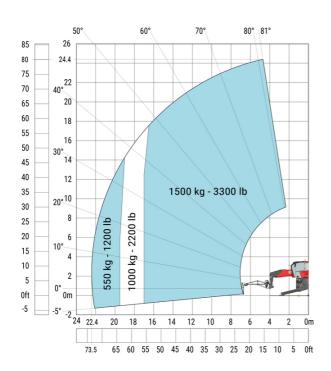
Machine on lowered stabilisers with winch 6000 kg (Metric) Machine on lowered stabilisers with winch 7200 kg (metric)

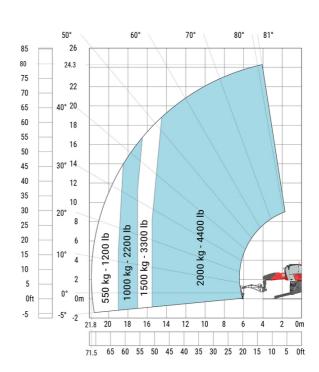




## Machine on lowered stabilisers with 1500 kg jib Metric

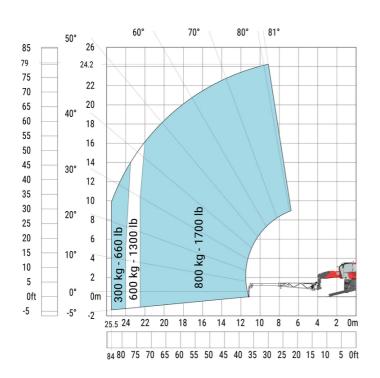
# Machine on lowered stabilisers with 2000 kg jib (Metric)

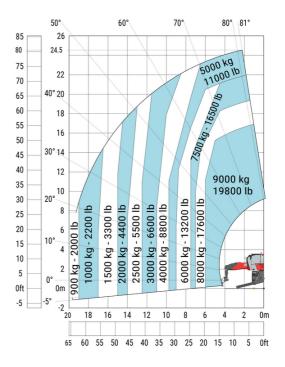




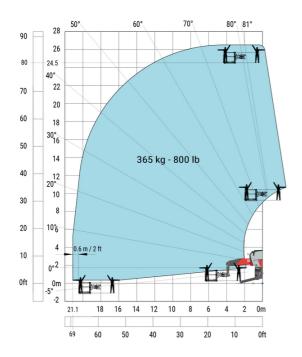
Machine on lowered stabilisers with extensible jib with winch (Metric)

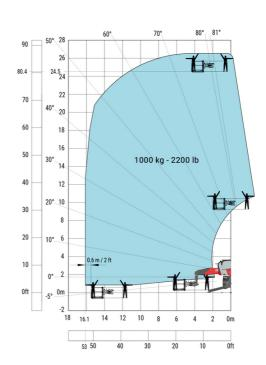
Machine on lowered stabilisers with hook 9000 kg (Metric)





Machine on lowered stabilisers with 365 kg platform Metric Machine on lowered stabilisers with 1000 kg platform Metric









#### **Head Office**

B.P. 249 - 430 rue de l'Aubinière 44150 Ancenis Cedex - France Tel: +33 (0)2 40 09 10 11 - Fax: +33 (0)2 40 09 10 97 www.manitou.com



This publication provides a description of the configuration versions and options for Manitou products, which may differ for equipment. The equipment presented in this brochure may be part of a series, as an option, or it may not be available, depending on the versions. Manitou reserves the right, at any time and without notice, to amend the specifications described and represented. The specifications provided do not bind the manufacturer. For more details, please contact your Manitou agent. This is not a contractually binding document. The presentation of the products is not contractually binding. List of specifications non-exhaustive. The logos as well as the visual identity of the company are owned by Manitou and cannot be used without authorisation. All rights reserved. The photos and diagrams contained in this brochure are only provided for consultation and information purposes.

MANITOU BF SA - Limited company with board of directors - Share capital: 39,668,399 euros - 857 802 508 RCS Nantes