Technical sheet:

MRT 2570

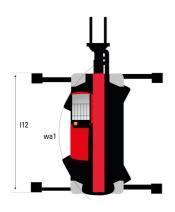
VISION +

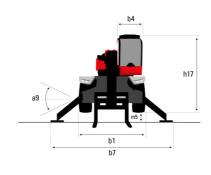


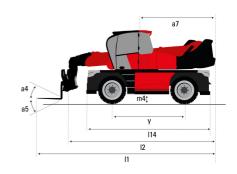


	MRT 2570 Created on 1 May 2024 at 03.3	
Capacities	Metric	
Max. capacity	7000 kg	
fax. lifting height	24.80 m	
ax. outreach	20.50 m	
eight and dimensions		
verall length (with forks)	l1 8.87 m	
ength to face of forks	12 7.67 m	
verall width	b1 2.50 m	
verall height	h17 3.10 m	
verall cab width	b4 0.96 m	
round clearance		
heelbase	y 3.25 m	
ilt-up angle	a4 12 °	
ilt-down angle	a5 110°	
urret rotation	360 °	
verall weight	21300 kg	
orks length / width / section	I / e / s 1200 mm x 125 mm x 60 mm	
/heels		
tandard tires	445/65 R22,5	
rive wheels (front / rear)	2/2	
teering mode	2 wheel steer, 4 wheel steer, Crab m	nodo
	Z Wileel Steel, 4 Wileel Steer, Crab II	ioue
tabilisers		
tabs Type	Telescopic Duplex	
ontrols with stabs	Stabs Commands Individual or Simulta	ineous
ngine		
ngine brand	Yanmar	
ngine norm	Stage V / Tier 4	
ngine model	4TN107FTT-6SMU1	
C. Engine power rating / Power	173 Hp / 127 kW	
lax. torque / Engine rotation (min)	805 Nm @ 1500 rpm	
lumber of cylinders - Capacity of cylinders	4 - 4567 cm ³	
ingine cooling system	Water cooled	
Electric circuit	Water cooled	
	2 v 10 V	
lumber of batteries / Battery voltage	2 x 12 V	
2V Battery capacity	120 Ah	
attery starting current	(EN)850 A	
ransmission		
ransmission type	Hydrostatic	
earbox / Number of gears (forward) / Number of gears (reverse)	Speedshift / 2 / 2	
lax. travel speed	40 km/h	
rawbar pull	9200 daN	
arking brake	Automatic negative parking brak	۵
diking blake		
ervice brake	Oil-immersed multi-discs braking on fro axles	III a le
erformances		
radeability (laden / unladen)	32.40 % / 41.40 %	
	32.40 % / 41.40 %	
ydraulics	W - 11 - P - 1	
ydraulic pump type	Variable displacement pump	
ydraulic flow	185 l/min	
ydraulic Pressure	350 bar	
ank capacities		
ngine oil	13	
ydraulic oil	300 I	
uel tank	320 I	
iesel Exhaust fluid (AdBlue® type)	241	
oise and vibration	£71	
	67 JD	
oise at driving position (LpA)	67 dB	
oise to environment (LwA)	108 dB	
ibration to whole hand/arm	< 2.50 m/s ²	
liscellaneous		
teering wheels (front / rear)	2/2	
	2 Joysticks	
Controls Safety cab homologation	2 Joysticks ROPS - FOPS level 2 cab	

MRT 2570 - Dimensional drawing





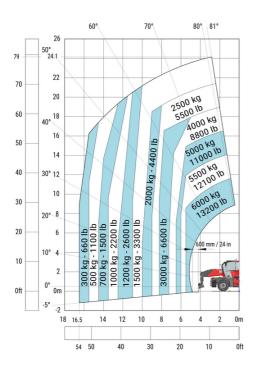


Other data	
Length of frame	
Wheelbase	
Ground clearance	
Counterweight offset (turret at 90°)	
Tilt-up angle	
Tilt-down angle	
Overall length at stabilisers	
External turning radius (over tyres)	
Overall width with stabilisers extended	
Overall height	
Frame leveling corrector	
Ground clearance under front tires on stabilizers	

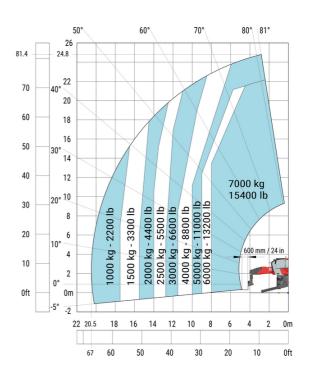
	Metric
l14	5.92 m
у	3.25 m
m4	0.38 m
a7	3.45 m
a4	12 °
a5	110°
l12	5.62 m
Wa1	4.63 m
b7	6.04 m
h17	3.10 m
a9	+/- 7 °
m5	0.45 m

MRT 2570 - Load chart

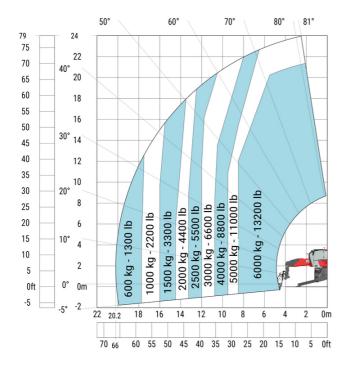
Machine on tyres with forks Metric




Machine on lowered stabilisers with forks Metric



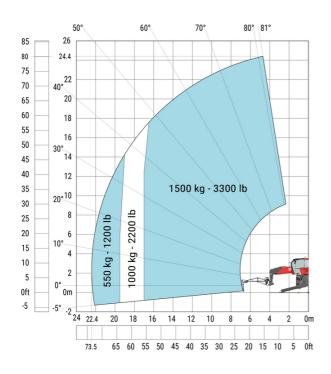
Machine on lowered stabilisers with winch 6000 kg (Metric) Machine on lowered stabilisers with winch 7200 kg (metric)

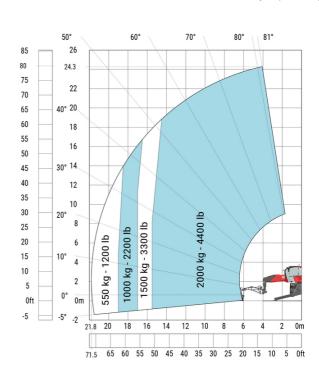




Machine on lowered stabilisers with 1500 kg jib Metric

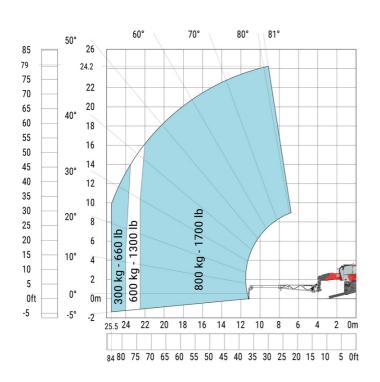
Machine on lowered stabilisers with 2000 kg jib (Metric)

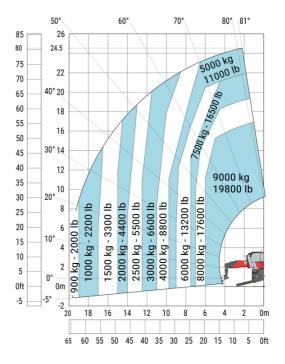




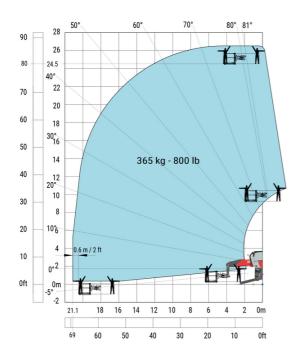
Machine on lowered stabilisers with extensible jib with winch (Metric)

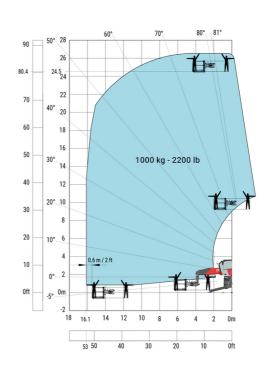
Machine on lowered stabilisers with hook 9000 kg (Metric)





Machine on lowered stabilisers with 365 kg platform Metric Machine on lowered stabilisers with 1000 kg platform Metric









Head Office

B.P. 249 - 430 rue de l'Aubinière 44150 Ancenis Cedex - France Tel: +33 (0)2 40 09 10 11 - Fax: +33 (0)2 40 09 10 97 www.manitou.com



This publication provides a description of the configuration versions and options for Manitou products, which may differ for equipment. The equipment presented in this brochure may be part of a series, as an option, or it may not be available, depending on the versions. Manitou reserves the right, at any time and without notice, to amend the specifications described and represented. The specifications provided do not bind the manufacturer. For more details, please contact your Manitou agent. This is not a contractually binding document. The presentation of the products is not contractually binding. List of specifications non-exhaustive. The logos as well as the visual identity of the company are owned by Manitou and cannot be used without authorisation. All rights reserved. The photos and diagrams contained in this brochure are only provided for consultation and information purposes.

MANITOU BF SA - Limited company with board of directors - Share capital: 39,668,399 euros - 857 802 508 RCS Nantes