Technical sheet :

MRT 2570

VISION +





	MRT 2370 Oleated on o May 2024 a	
Capacities	Metric	
Max. capacity	7000 kg	
Max. lifting height	24.80 m	
Max. outreach	20.50 m	
Weight and dimensions		
Overall length (with forks)	l1 8.87 m	
Length to face of forks	l2 7.67 m	
Overall width	b1 2.50 m	
Overall height	h17 3.10 m	
Overall cab width	b4 0.96 m	
Ground clearance	m4 0.38 m	
Wheelbase	y 3.25 m	
Tilt-up angle	a4 12 °	
Tilt-down angle	a5 110 °	
Turret rotation	360 °	
Overall weight	21300 kg	
Forks length / width / section	l / e / s 1200 mm x 125 mm x 60	m
Wheels		
Standard tires	445/65 R22,5	
Drive wheels (front / rear)	2/2	
Steering mode	2 wheel steer, 4 wheel steer, 6	Cra
Stabilisers		
Stabs Type	Telescopic Duplex	
Controls with stabs	Stabs Commands Individual or S	im
Engine		
Engine brand	Yanmar	
Engine norm	Stage V / Tier 4	
Engine model	4TN107FTT-6SMU1	
I.C. Engine power rating / Power	173 Hp / 127 kW	
Max. torque / Engine rotation (min)	805 Nm @ 1500 pm	1
Number of cylinders - Capacity of cylinders	4 - 4567 cm ³	
Engine cooling system	Water cooled	
Electric circuit		
Number of batteries / Battery voltage	2 x 12 V	
12V Battery capacity	120 Ah	
Battery starting current	(EN)850 A	
Transmission		
Transmission type	Hydrostatic	
Gearbox / Number of gears (forward) / Number of gears (reverse)	Speedshift / 2 / 2	
Max. travel speed	40 km/h	
Drawbar pull	9200 daN	
Parking brake	Automatic negative parking	
Service brake	Oil-immersed multi-discs braking	on
	axles	
Performances	22.40 % / 41.40 %	
Gradeability (laden / unladen) Hydraulics	32.40 % / 41.40 %	
	Veriable displacement n	
Hydraulic pump type	Variable displacement p 185 l/min	um
Hydraulic flow Hydraulic Pressure		
	350 bar	
Tank capacities Engine oil	131	
-	3001	
Hydraulic oil	3201	
Fuel tank		
Diesel Exhaust fluid (AdBlue® type)	241	
Noise and vibration		
Noise at driving position (LpA)	67 dB	
Noise to environment (LwA)	108 dB	
Vibration to whole hand/arm	< 2.50 m/s²	
Miscellaneous		
Steering wheels (front / rear)	2/2	
Controls	2 Joysticks	. I.
Safety cab homologation	ROPS - FOPS level 2 c	JD
Attachment recognition system (F-Reco)	Standard	

Metr 7000 kg 24.80 m 20.50 m 8.87 m 7.67 m 2.50 m 3.10 m 0.96 m 0.38 m 3.25 m 12 ° 110° 360° 21300 kg mm x 125 mm x 60 mm 445/65 R22,5 2/2 eer, 4 wheel steer, Crab mode Telescopic Duplex ands Individual or Simultaneous Yanmar Stage V / Tier 4 4TN107FTT-6SMU1 173 Hp / 127 kW

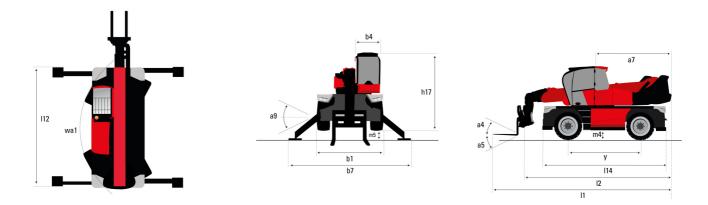
40 km/h 9200 daN tic negative parking brake nulti-discs braking on front & rear axles 32.40 % / 41.40 % ble displacement pump 185 l/min 350 bar 13 I 300 I 320 I 24 I 67 dB 108 dB < 2.50 m/s² 2/2 2 Joysticks PS - FOPS level 2 cab

Standard

Attachment recognition system (E-Reco)

MRT 2570 Created on 6 May 2024 at 0.03.47 UTC

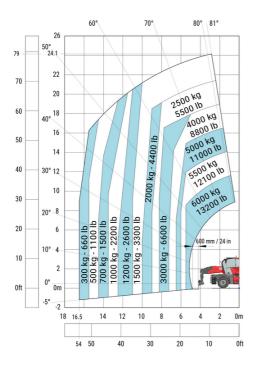
MRT 2570 - Dimensional drawing



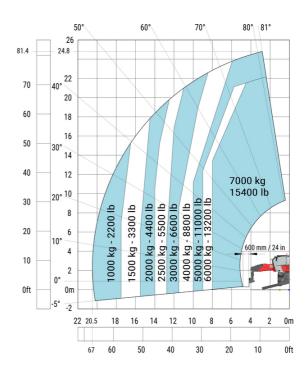
Other data		Metric
Length of frame	114	5.92 m
Wheelbase	у	3.25 m
Ground clearance	m4	0.38 m
Counterweight offset (turret at 90°)	а7	3.45 m
Tilt-up angle	a4	12 °
Tilt-down angle	а5	110 °
Overall length at stabilisers	112	5.62 m
External turning radius (over tyres)	Wa1	4.63 m
Overall width with stabilisers extended	b7	6.04 m
Overall height	h17	3.10 m
Frame leveling corrector	a9	+/- 7 °
Ground clearance under front tires on stabilizers	m5	0.45 m

MRT 2570 - Load chart

Machine on tyres with forks Metric



Machine on lowered stabilisers with forks Metric



80° 81°

7200 kg 15800 lb

0ft

70°

5000 kg - 11000 lb

6000 kg - 13200 lb

8 6 4 2 0m

55 50 45 40 35 30 25 20 15 10 5

3000 kg - 6600 lb 4000 kg - 8800 lb

Machine on lowered stabilisers with winch 6000 kg (Metric) Machine on lowered stabilisers with winch 7200 kg (metric)

78 75

70

65

60

55

50

45

40

35

30

25

20

15

10

5

0ft

-5

50°

23.8

40°

18

16

12

10

6

2

-2 20 1918

62

0° 0m

-5°

20° 8

10° 4

14 30°

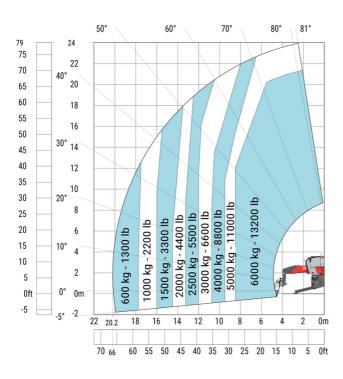
22

60°

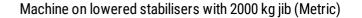
600 kg - 1300 lb 1000 kg - 2200 lb 1500 kg - 3300 lb 2000 kg - 4400 lb

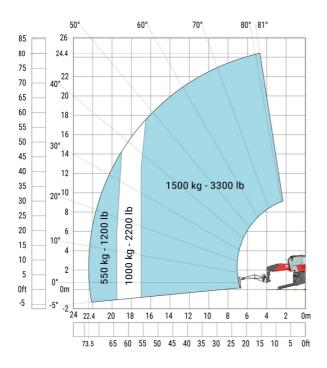
16 14 12 10


350 kg - 770 lb



Machine on lowered stabilisers with 1500 kg jib Metric

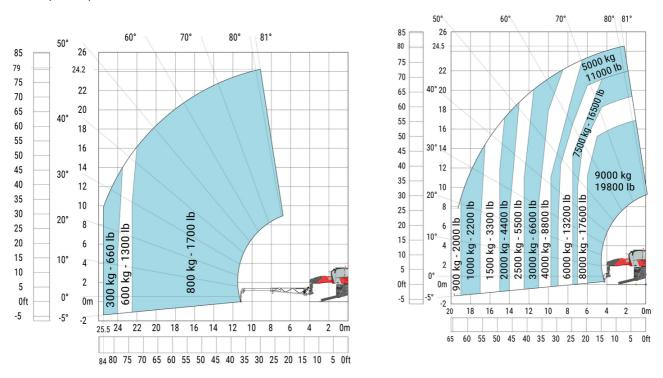




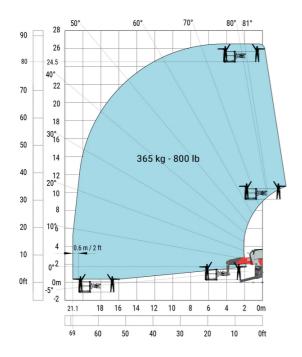


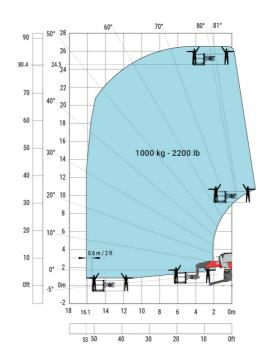
Machine on lowered stabilisers with extensible jib with winch (Metric)

Machine on lowered stabilisers with hook 9000 kg (Metric)



Machine on lowered stabilisers with 365 kg platform Metric Machine on lowered stabilisers with 1000 kg platform Metric







Head Office B.P. 249 - 430 rue de l'Aubinière 44150 Ancenis Cedex - France Tel: +33 (0)2 40 09 10 11 - Fax: +33 (0)2 40 09 10 97 www.manitou.com



This publication provides a description of the configuration versions and options for Manitou products, which may differ for equipment. The equipment presented in this brochure may be part of a series, as an option, or it may not be available, depending on the versions. Manitou reserves the right, at any time and without notice, to amend the specifications described and represented. The specifications provided do not bind the manufacturer. For more details, please contact your Manitou agent. This is not a contractually binding document. The presentation of the products is not contractually binding. List of specifications non-exhaustive. The logos as well as the visual identity of the company are owned by Manitou and cannot be used without authorisation. All rights reserved. The photos and diagrams contained in this brochure are only provided for consultation and information purposes.

MANITOU BF SA - Limited company with board of directors - Share capital: 39,668,399 euros - 857 802 508 RCS Nantes