Technical sheet:

# **MRT 2570**

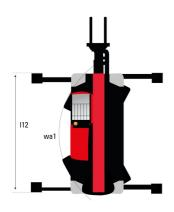
#### **VISION** +

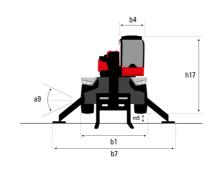


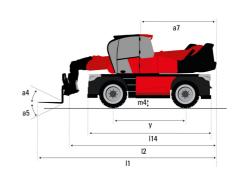


	MRT 2570 Created on May 1, 2024 at 11:36:43	MRT 2570 Created on May 1, 2024 at 11:36:43 PM UTC	
Capacities	Metric		
Max. capacity	7000 kg		
Max. lifting height	24.80 m		
Max. outreach	20.50 m		
Weight and dimensions			
Overall length (with forks)	I1 8.87 m		
Length to face of forks	l2 7.67 m		
Overall width	b1 2.50 m		
Overall height	h17 3.10 m		
Overall cab width	b4 0.96 m		
Ground clearance	m4 0.38 m		
Wheelbase	y 3.25 m		
Tilt-up angle	a4 12 °		
Tilt-down angle			
Turret rotation	360 °		
Overall weight	21300 kg		
Forks length / width / section	I / e / s 1200 mm x 125 mm x 60 mm		
Wheels			
Standard tires	445/65 R22,5		
Drive wheels (front / rear)	2/2		
Steering mode	2 wheel steer, 4 wheel steer, Crab m	node	
Stabilisers			
Stabs Type	Telescopic Duplex		
Controls with stabs	Stabs Commands Individual or Simulta	aneous	
Engine			
Engine brand	Yanmar		
Engine norm	Stage V / Tier 4		
Engine model	4TN107FTT-6SMU1		
I.C. Engine power rating / Power	173 Hp / 127 kW		
Max. torque / Engine rotation (min)	805 Nm @ 1500 rpm		
Number of cylinders - Capacity of cylinders	4 - 4567 cm <sup>3</sup>		
Engine cooling system	Water cooled		
Electric circuit			
Number of batteries / Battery voltage	2 x 12 V		
12V Battery capacity	120 Ah		
Battery starting current	(EN)850 A		
Transmission	(EN)000 /I		
Transmission type	Hydrostatic		
Gearbox / Number of gears (forward) / Number of gears (reverse)	Speedshift / 2 / 2		
Max. travel speed	40 km/h		
	9200 daN		
Drawbar pull			
Parking brake	Automatic negative parking brake		
Service brake	Oil-immersed multi-discs braking on fro axles	ınt & rear	
Performances	unico		
Gradeability (laden / unladen)	32.40 % / 41.40 %		
Hydraulics	32.40 /0 / 41.40 /0		
•	Variable displacement nump		
Hydraulic pump type	Variable displacement pump		
Hydraulic flow	185 l/min		
Hydraulic Pressure	350 bar		
Tank capacities			
Engine oil	131		
Hydraulic oil	300		
Fuel tank	320		
Diesel Exhaust fluid (AdBlue® type)	24		
Noise and vibration			
Noise at driving position (LpA)	67 dB		
Noise to environment (LwA)	108 dB		
Vibration to whole hand/arm	< 2.50 m/s <sup>2</sup>		
Miscellaneous			
Steering wheels (front / rear)	2/2		
Controls	2 Joysticks		
Controls Safety cab homologation	2 Joysticks ROPS - FOPS level 2 cab		

## MRT 2570 - Dimensional drawing





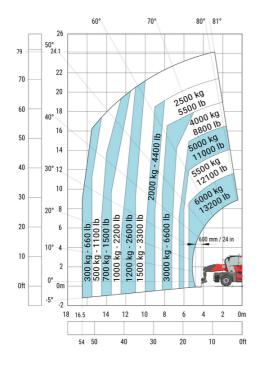


Other data	
Length of frame	
Wheelbase	
Ground clearance	
Counterweight offset (turret at 90°)	
Tilt-up angle	
Tilt-down angle	
Overall length at stabilisers	
External turning radius (over tyres)	
Overall width with stabilisers extended	
Overall height	
Frame leveling corrector	
Ground clearance under front tires on stabilizers	


	Metric
l14	5.92 m
у	3.25 m
m4	0.38 m
a7	3.45 m
a4	12 °
a5	110 °
l12	5.62 m
Wa1	4.63 m
b7	6.04 m
h17	3.10 m
a9	+/- 7 °
m5	0.45 m

MRT 2570 - Load chart

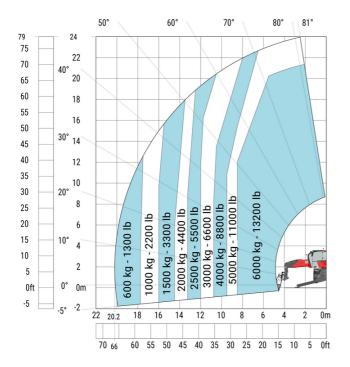
## Machine on tyres with forks Metric

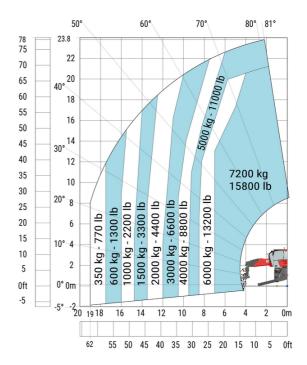


#### Machine on lowered stabilisers with forks Metric



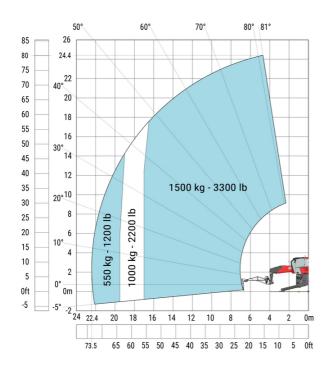
Machine on lowered stabilisers with winch 6000 kg (Metric) Machine on lowered stabilisers with winch 7200 kg (metric)

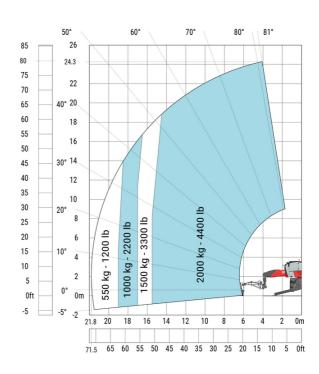




## Machine on lowered stabilisers with 1500 kg jib Metric

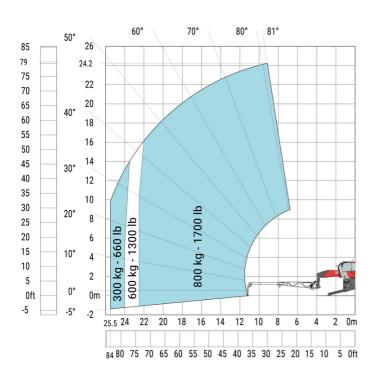
#### Machine on lowered stabilisers with 2000 kg jib (Metric)

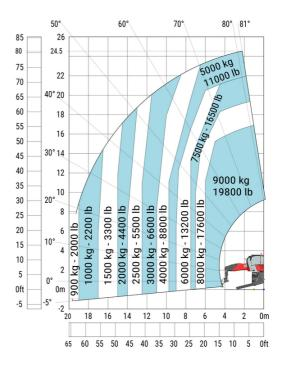




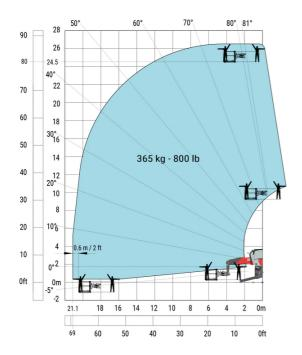
Machine on lowered stabilisers with extensible jib with winch (Metric)

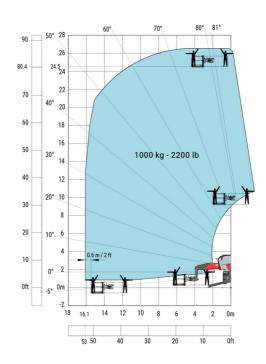
Machine on lowered stabilisers with hook 9000 kg (Metric)





Machine on lowered stabilisers with 365 kg platform Metric Machine on lowered stabilisers with 1000 kg platform Metric









#### **Head Office**

B.P. 249 - 430 rue de l'Aubinière 44150 Ancenis Cedex - France Tel: +33 (0)2 40 09 10 11 - Fax: +33 (0)2 40 09 10 97 www.manitou.com



This publication provides a description of the configuration versions and options for Manitou products, which may differ for equipment. The equipment presented in this brochure may be part of a series, as an option, or it may not be available, depending on the versions. Manitou reserves the right, at any time and without notice, to amend the specifications described and represented. The specifications provided do not bind the manufacturer. For more details, please contact your Manitou agent. This is not a contractually binding document. The presentation of the products is not contractually binding. List of specifications non-exhaustive. The logos as well as the visual identity of the company are owned by Manitou and cannot be used without authorisation. All rights reserved. The photos and diagrams contained in this brochure are only provided for consultation and information purposes.

MANITOU BF SA - Limited company with board of directors - Share capital: 39,668,399 euros - 857 802 508 RCS Nantes