Technical sheet :

MRT 3060

VISION +



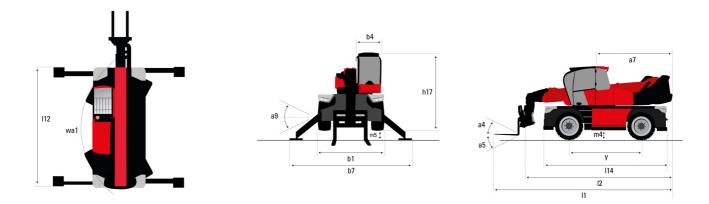


	MRT 3060	Cleated OII August 1, 2025 at 0.21 PM UT
Capacities		Metric
Max. capacity		6000 kg
Max. lifting height		29.90 m
Maximum outreach		25.90 m
Weight and dimensions		
Overall length (with forks)	1	9.14 m
Length to face of forks	12	7.94 m
Overall width	b1	2.50 m
Overall height	h17	3.10 m
Overall cab width	b4	0.96 m
Ground clearance	m4	0.38 m
Wheelbase	у	3.25 m
Tilt-up angle	a4	12 °
Tilt-down angle	a5	110 °
Turret rotation (Max.)		360 °
Overall weight		21800 kg
Forks length / width / section	l / e / s	1200 mm x 100 mm x 60 mm
Wheels		
Standard tires		445/65 R22,5
Drive wheels (front / rear)		2/2
Steering mode		2 wheel steer, 4 wheel steer, Crab mode
Stabilisers		
Stabilizers Type		Telescopic Duplex
Controls with stabs		Stabs Commands Individual or Simultaneous
Engine		
Engine brand		Yanmar
Engine norm		Stage V, Tier 4
Engine model		4TN107FTT-6SMU1
I.C. Engine power rating / Power		173 Hp / 127 kW
Max. torque / Engine rotation (min)		805 Nm @ 1500 rpm
Number of cylinders - Capacity of cylinders		4 - 4567 cm³
Electric circuit		
Number of batteries / Battery voltage		2 x 12 V
12V Battery capacity		120 Ah
Battery starting current		(EN)850 A
Transmission		
Transmission type		Hydrostatic
Gearbox / Number of gears (forward) / Number of gears (reverse)		Speedshift / 2 / 2
Max. travel speed		40 km/h
Drawbar pull		9200 daN
Parking brake		Automatic negative parking brake
Service brake		Oil-immersed multi-discs braking on front & rear axles
Performances		axies
Gradeability (laden / unladen)		32.40 % / 41.40 %
Hydraulics		52.40 /07 41.40 /0
Hydraulic pump type		Variable displacement pump
Hydraulic flow		172 l/min
Hydraulic Pressure		350 bar
Tank capacities		
Engine oil		13
Fuel tank		320 1
Diesel Exhaust fluid (AdBlue® type)		24
Noise and vibration		
Noise at driving position (LpA)		67 dB
Noise to environment (LwA)		108 dB
Vibration on hands/arms		< 2.50 m/s ²
Miscellaneous		
Steering wheels (front / rear)		2/2
Controls		2 Joysticks
Cab certification		Cabin ROPS - FOPS level 2
Attachment magnition system (E.Deco)		Oten derd

Attachment recognition system (E-Reco)

2 Joysticks bin ROPS - FOPS level 2 Standard


MRT 3060 - Dimensional drawing



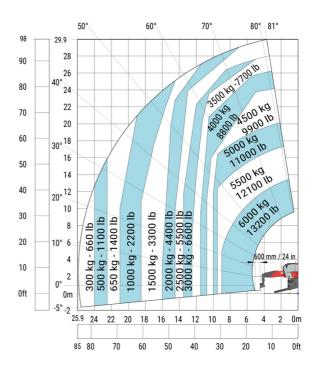
Other data		Metric
Length of frame	114	5.92 m
Wheelbase	У	3.25 m
Ground clearance	m4	0.38 m
Counterweight offset (turret at 90°)	a7	3.45 m
Tilt-up angle	a4	12 °
Tilt-down angle	a5	110 °
Overall length at stabilisers	112	5.62 m
External turning radius (over tyres)	Wa1	4.63 m
Overall width with stabilisers extended	b7	6.04 m
Overall height	h17	3.10 m
Frame leveling corrector	a9	+/- 7 °
Ground clearance under front tires on stabilizers	m5	0.40 m

MRT 3060 - Load chart

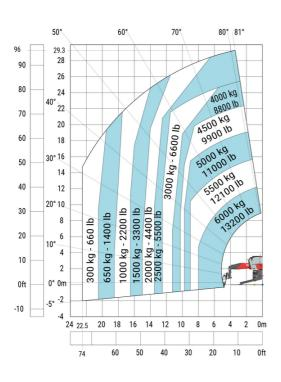
Machine on tires with forks Metric

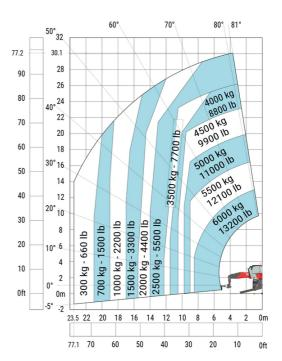


Machine on lowered stabilisers with forks (CAF) Metric



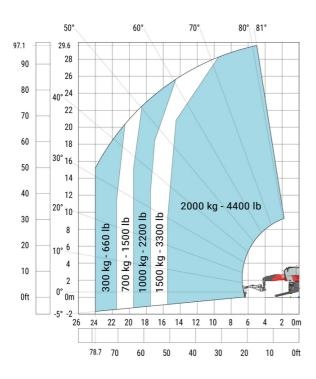
Machine on lowered stabilisers with winch 6000 kg (Metric) Machine on lowered stabilisers with 6000 kg jib (Metric)

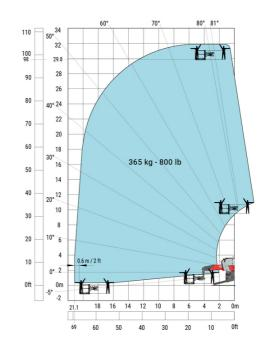




Machine on lowered stabilisers with 2000 kg jib with winch (Metric)

Machine on lowered stabilisers with 2000 kg jib with winch Machine on lowered stabilisers with 365 kg platform Metric





,81°

10 Oft -10 -20 -30

80°

Machine on lowered stabilisers with 1000 kg platform Metric

Machine on lowered stabilisers with 3D positive Metric

200 kg - 440 lb

70°

60'

44

42

50°³⁸

36

34

32

30

40°28 26 90

24

22

18

16

10

6

4

0° 2

0m -5°

26 23.6 20 18 16 14 12 10 8 6 4 2 0m -2 -4 -6 -8 -10

0.6 m / 2 ft

77 70 60 50 40 30 20

30°²⁰

140

130 39.6

120

110

100

80

70

60

50 20°¹⁴ 12

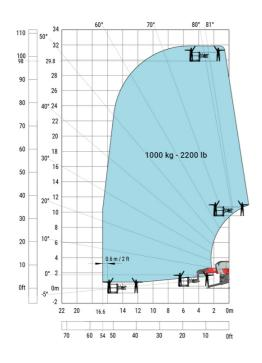
40

30 10° 8

20

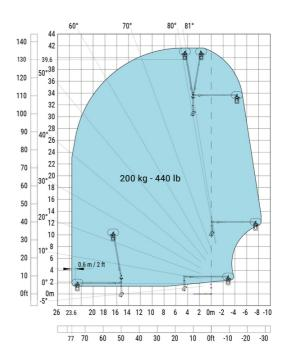
10

0ft



34 50 70 80° 81 110 32 100 30 40°²⁷ 88 80 24 22 70 20 60 30₁₈ 50 16 14 40 20₁₂ 200 kg - 440 lb 10 30 10° 8 20 4 0.6 m / 2ft 10 0° 2 0ft 0m -5°-2 -10 -4 -20 -6 -8 -30 -10 -40 -12 -14 -50 26 23.6 20 18 16 14 12 10 8 6 4 2 0m -2 -4 -6 -8 -10 77 60 50 40 10 Oft -10 -20 -30 70 30 20

Machine on lowered stabilisers with 3D negative Metric Machine on lowered stabilisers with 3D positive / negative Metric





Head Office B.P. 249 - 430 rue de l'Aubinière 44150 Ancenis Cedex - France Tel: +33 (0)2 40 09 10 11 - Fax: +33 (0)2 40 09 10 97 www.manitou.com



This publication provides a description of the configuration versions and options for Manitou products, which may differ for equipment. The equipment presented in this brochure may be part of a series, as an option, or it may not be available, depending on the versions. Manitou reserves the right, at any time and without notice, to amend the specifications described and represented. The specifications provided do not bind the manufacturer. For more details, please contact your Manitou agent. This is not a contractually binding document. The presentation of the products is not contractually binding. List of specifications non-exhaustive. The logos as well as the visual identity of the company are owned by Manitou and cannot be used without authorisation. All rights reserved. The photos and diagrams contained in this brochure are only provided for consultation and information purposes.

MANITOU BF SA - Limited company with board of directors - Share capital: 39,668,399 euros - 857 802 508 RCS Nantes