Technical sheet:

MRT-X 1645

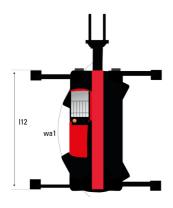
VISION

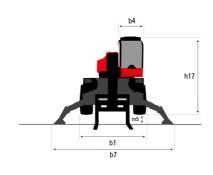


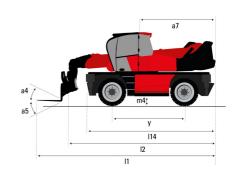


	MRT-X 1645 Created on Augu	st 21, 2025 at 11:01 AM UT	
Capacities		Metric	
Max. capacity		4500 kg	
Max. lifting height		15.80 m	
Maximum outreach		13.50 m	
Weight and dimensions			
Overall length (with forks)	l1	7.58 m	
Length to face of forks	12	6.38 m	
Overall width	b1	2.42 m	
Overall height	h17	3.04 m	
Overall cab width	b4	0.96 m	
Ground clearance	m4	0.37 m	
Wheelbase	у	2.43 m	
Tilt-up angle	a4	12 °	
Filt-down angle	a5	105 °	
Turret rotation	ao	400 °	
Overall weight		13305 kg	
	I/e/s 1200	mm x 125 mm x 50 mm	
Forks length / width / section Wheels	17 6 7 \$ 1200	IIIII X 123 IIIII X 30 IIIII	
		405 (70.00	
Standard tires		405/70-20	
Drive wheels (front / rear)	2	2 / 2	
Steering mode	2 wheel st	eer, 4 wheel steer, Crab mode	
Stabilisers —			
Stabilizers Type		Wing Type	
Controls with stabs	Stabs Comm	ands Individual or Simultaneous	
Engine			
Engine brand		Deutz	
Engine norm		Stage IIIA	
Engine model		TCD 3.6 L4	
I.C. Engine power rating / Power		116 Hp / 85 kW	
Max. torque / Engine rotation (min)	4	60 Nm @ 1600 rpm	
Number of cylinders - Capacity of cylinders		4 - 3620 cm ³	
Engine cooling system		Water cooled	
Electric circuit			
Number of batteries / Battery voltage		2 x 12 V	
12V Battery capacity		120 Ah	
Battery starting current		(EN)850 A	
Transmission			
Transmission type		Hydrostatic	
Number of gears (forward / reverse)		2 / 2	
Max. travel speed		40 km/h	
Drawbar pull		9700 daN	
Parking brake	Automa	tic negative parking brake	
Service brake	Oil-immersed i	nulti-discs braking on front & rear axles	
Performances		axieo	
Gradeability (laden / unladen)		46.60 % / 50.90 %	
Hydraulics			
Hydraulic pump type	Varia	ble displacement pump	
Hydraulic flow	valia	116 l/min	
Hydraulic Pressure		275 bar	
Tank capacities		273 bai	
Engine oil		11	
Fuel tank		130	
ruer tank Noise and vibration		1301	
Noise and violation Noise at driving position (LpA)		(0.40	
		68 dB	
Noise to environment (LwA)		106 dB	
Vibration on hands/arms		< 2.50 m/s ²	
Miscellaneous			
Steering wheels (front / rear)		2/2	
Controls Cab certification		2 Joysticks in ROPS - FOPS level 2	

MRT-X 1645 - Dimensional drawing







ther data
ength of frame
/heelbase
round clearance
ounterweight offset (turret at 90°)
ilt-up angle
ilt-down angle
verall length at stabilisers
xternal turning radius (over tyres)
verall width with stabilisers extended
verall height
round clearance under front tires on stabilizers

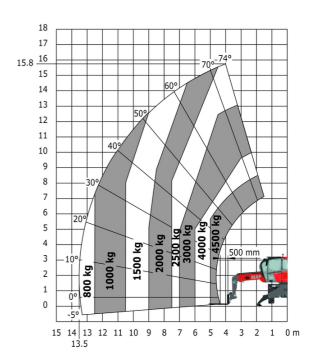
	Metric
l14	4.67 m
у	2.43 m
m4	0.37 m
a7	2.50 m
a4	12 °
a5	105 °
l12	4.41 m
Wa1	3.92 m
b7	4.01 m
h17	3.04 m
m5	0.18 m

MRT-X 1645 - Load chart

Machine on tires with forks Metric

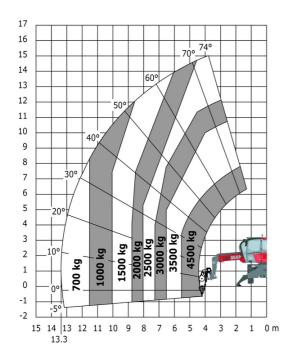
18 17 16 15.6 15 14 13 12 40 10 8 2000 kg 1500 kg 6 1000 kg 5 650 kg 400 kg 300 kg 3 10° 15 14 13 12 11 10 9 8 7 6 5 4 3 2 1 0 m

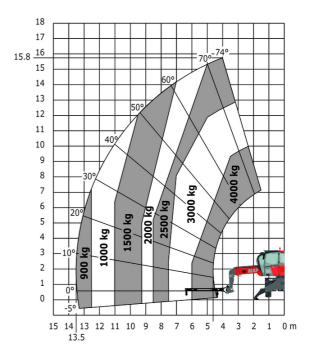
Machine on lowered stabilisers with forks Metric



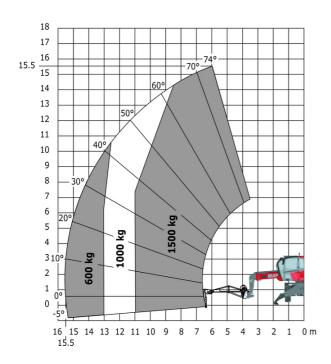
Machine on lowered stabilisers with winch 5000 kg Metric

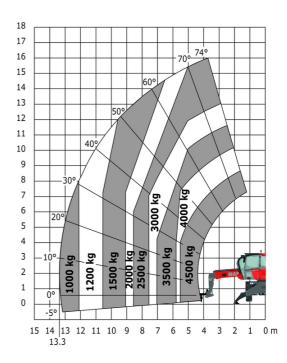
Machine on lowered stabilisers with 4000 kg jib (Metric)



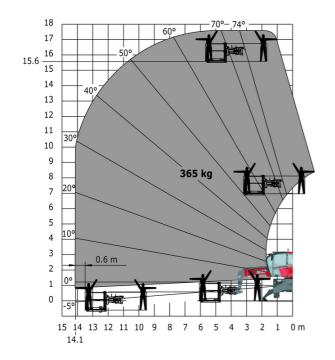


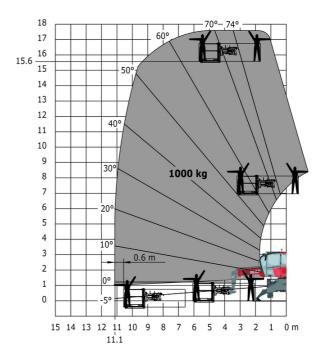
Machine on lowered stabilisers with 1500 kg jib with winch Machine on lowered stabilisers with hook 5000 kg (Metric) (Metric)





Machine on lowered stabilisers with 365 kg platform Metric Machine on lowered stabilisers with 1000 kg platform Metric Metric









Head Office

B.P. 249 - 430 rue de l'Aubinière 44150 Ancenis Cedex - France Tel: +33 (0)2 40 09 10 11 - Fax: +33 (0)2 40 09 10 97 www.manitou.com



This publication provides a description of the configuration versions and options for Manitou products, which may differ for equipment. The equipment presented in this brochure may be part of a series, as an option, or it may not be available, depending on the versions. Manitou reserves the right, at any time and without notice, to amend the specifications described and represented. The specifications provided do not bind the manufacturer. For more details, please contact your Manitou agent. This is not a contractually binding document. The presentation of the products is not contractually binding. List of specifications non-exhaustive. The logos as well as the visual identity of the company are owned by Manitou and cannot be used without authorisation. All rights reserved. The photos and diagrams contained in this brochure are only provided for consultation and information purposes.

MANITOU BF SA - Limited company with board of directors - Share capital: 39,668,399 euros - 857 802 508 RCS Nantes