Technical sheet:

# **MRT-X 1645**

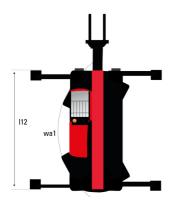
### **VISION**

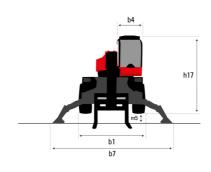


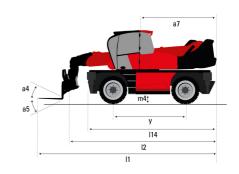


	MRT-X 1645 Created on August 2, 2025 at 1:32 AM
Capacities	Metric
Max. capacity	4500 kg
Max. lifting height	15.80 m
faximum outreach	13.50 m
eight and dimensions	
verall length (with forks)	l1 7.58 m
ength to face of forks	l2 6.38 m
verall width	b1 2.42 m
verall height	h17 3.04 m
verall cab width	b4 0.96 m
round clearance	m4 0.37 m
heelbase	y 2.43 m
It-up angle	a4 12 °
It-down angle	a5 105°
urret rotation	400 °
verall weight	13305 kg
orks length / width / section	1/e/s 1200 mm x 125 mm x 50 mm
heels	17 C 7 3 1200 Hill X 123 Hill X 30 Hill
tandard tires	405/70-20
rive wheels (front / rear)	2 / 2 2 wheel steer, 4 wheel steer, Crab mode
teering mode	Z wheel steer, 4 wheel steer, Crab mode
tabilisers	Was Torr
tabilizers Type	Wing Type
ontrols with stabs	Stabs Commands Individual or Simultaneous
ngine	
ngine brand	Deutz
ngine norm	Stage IIIA
ngine model	TCD 3.6 L4
C. Engine power rating / Power	116 Hp / 85 kW
lax. torque / Engine rotation (min)	460 Nm @ 1600 rpm
umber of cylinders - Capacity of cylinders	4 - 3620 cm <sup>3</sup>
ngine cooling system	Water cooled
lectric circuit	
umber of batteries / Battery voltage	2 x 12 V
2V Battery capacity	120 Ah
attery starting current	(EN)850 A
ransmission	
ransmission type	Hydrostatic
umber of gears (forward / reverse)	2/2
ax. travel speed	40 km/h
rawbar pull	9700 daN
arking brake	Automatic negative parking brake
ervice brake	Oil-immersed multi-discs braking on front & rea
ervice blake	axles
erformances	
radeability (laden / unladen)	46.60 % / 50.90 %
ydraulics	
ydraulic pump type	Variable displacement pump
ydraulic flow	116 l/min
ydraulic Pressure	275 bar
nk capacities	
ngine oil	111
uel tank	130
oise and vibration	
oise at driving position (LpA)	68 dB
oise to environment (LwA)	106 dB
ibration on hands/arms	< 2.50 m/s²
liscellaneous	× 2.00 m/5
teering wheels (front / rear)	2/2
ontrols	2 / Z 2 Joysticks
controls Cab certification	2 Joysucks  Cabin ROPS - FOPS level 2

# MRT-X 1645 - Dimensional drawing







Other data
ength of frame
Wheelbase
Ground clearance
Counterweight offset (turret at 90°)
Tilt-up angle
Tilt-down angle
Overall length at stabilisers
External turning radius (over tyres)
Overall width with stabilisers extended
Overall height
Ground clearance under front tires on stabilizers

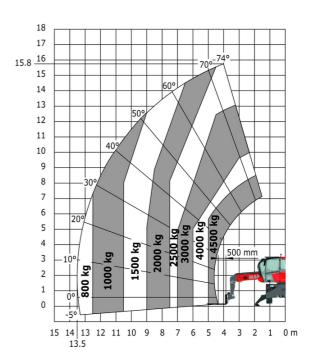
	Metric
114	4.67 m
у	2.43 m
m4	0.37 m
a7	2.50 m
a4	12 °
a5	105 °
l12	4.41 m
Wa1	3.92 m
b7	4.01 m
h17	3.04 m
m5	0.18 m

## MRT-X 1645 - Load chart

## Machine on tires with forks Metric

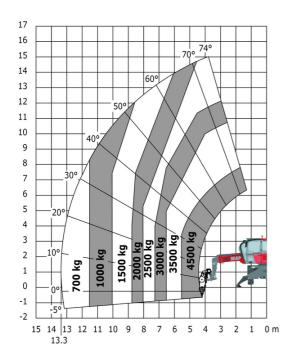
#### 18 17 16 15.6 15 14 13 12 40 10 8 2000 kg 1500 kg 6 1000 kg 5 650 kg 400 kg 300 kg 3 10° 15 14 13 12 11 10 9 8 7 6 5 4 3 2 1 0 m

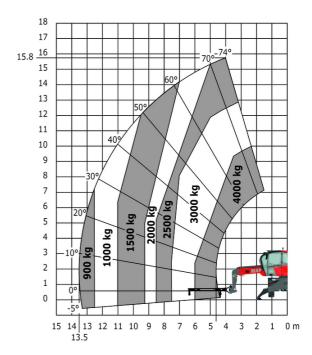
## Machine on lowered stabilisers with forks Metric



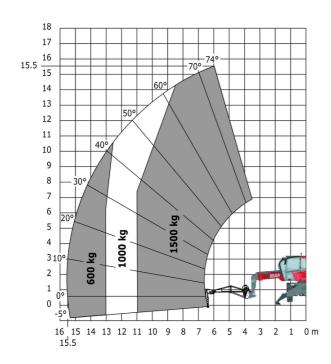
Machine on lowered stabilisers with winch 5000 kg Metric

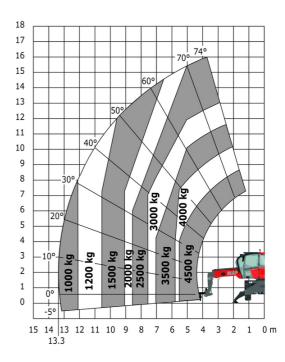
Machine on lowered stabilisers with 4000 kg jib (Metric)



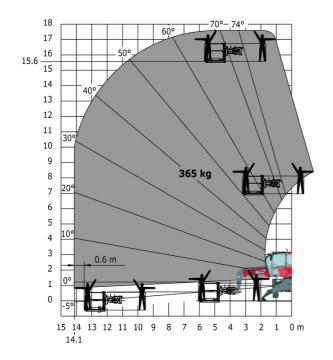


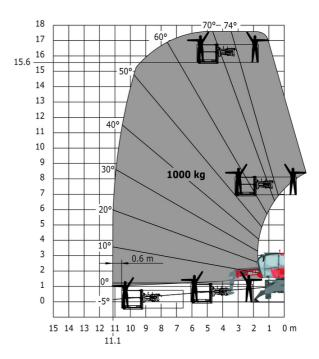
Machine on lowered stabilisers with 1500 kg jib with winch Machine on lowered stabilisers with hook 5000 kg (Metric) (Metric)





# Machine on lowered stabilisers with 365 kg platform Metric Machine on lowered stabilisers with 1000 kg platform Metric









#### **Head Office**

B.P. 249 - 430 rue de l'Aubinière 44150 Ancenis Cedex - France Tel: +33 (0)2 40 09 10 11 - Fax: +33 (0)2 40 09 10 97 www.manitou.com



This publication provides a description of the configuration versions and options for Manitou products, which may differ for equipment. The equipment presented in this brochure may be part of a series, as an option, or it may not be available, depending on the versions. Manitou reserves the right, at any time and without notice, to amend the specifications described and represented. The specifications provided do not bind the manufacturer. For more details, please contact your Manitou agent. This is not a contractually binding document. The presentation of the products is not contractually binding. List of specifications non-exhaustive. The logos as well as the visual identity of the company are owned by Manitou and cannot be used without authorisation. All rights reserved. The photos and diagrams contained in this brochure are only provided for consultation and information purposes.

MANITOU BF SA - Limited company with board of directors - Share capital: 39,668,399 euros - 857 802 508 RCS Nantes