Technical sheet:

MRT-X 1645

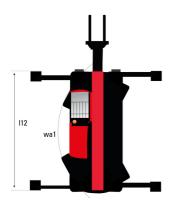
VISION

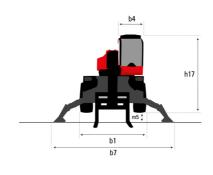


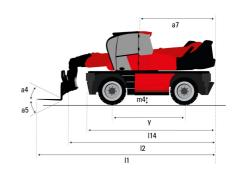


MRT-X 1645	Created on August 13, 2025 at 1:47 AM U
	Metric
	4500 kg
	15.80 m
	13.50 m
l1	7.58 m
	6.38 m
	2.42 m
	3.04 m
	0.96 m
	0.37 m
	2.43 m
	12 °
	105 °
ďΰ	400 °
1/-/-	13305 kg
1/e/s	1200 mm x 125 mm x 50 mm
	405/70.00
	405/70-20
	2/2
	2 wheel steer, 4 wheel steer, Crab mode
	Wing Type
	Stabs Commands Individual or Simultaneous
	Deutz
	Stage IIIA
	TCD 3.6 L4
	116 Hp / 85 kW
	460 Nm @ 1600 rpm
	4 - 3620 cm³
	Water cooled
	2 x 12 V
	120 Ah
	(EN)850 A
	Hydrostatic
	2/2
	40 km/h
	9700 daN
	Automatic negative parking brake
	Oil-immersed multi-discs braking on front & real
	axles
	46.60% / 50.00%
	46.60 % / 50.90 %
	Variable die-1
	Variable displacement pump
	116 l/min
	275 bar
	111
	130 l
	68 dB
	106 dB
	< 2.50 m/s ²
	2/2
	2 / 2 2 Joysticks Cabin ROPS - FOPS level 2
	IT 12 b1 h17 b4 m4 y a4 a5 1/e/s

MRT-X 1645 - Dimensional drawing







Other data	
Length of frame	
Wheelbase	
Ground clearance	
Counterweight offset (turret at 90°)	
Tilt-up angle	
Tilt-down angle	
Overall length at stabilisers	
External turning radius (over tyres)	
Overall width with stabilisers extended	
Overall height	
Ground clearance under front tires on stabilizers	

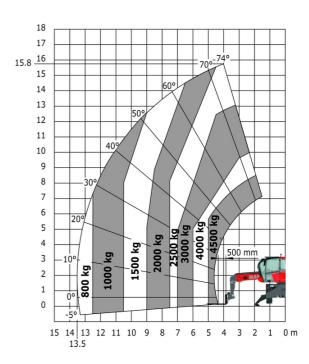
	Manda
	Metric
l14	4.67 m
у	2.43 m
m4	0.37 m
a7	2.50 m
a4	12 °
a5	105 °
l12	4.41 m
Wa1	3.92 m
b7	4.01 m
h17	3.04 m
m5	0.18 m

MRT-X 1645 - Load chart

Machine on tires with forks Metric

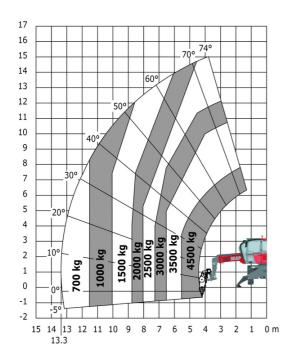
18 17 16 15.6 15 14 13 12 40 10 8 2000 kg 1500 kg 6 1000 kg 5 650 kg 400 kg 300 kg 3 10° 15 14 13 12 11 10 9 8 7 6 5 4 3 2 1 0 m

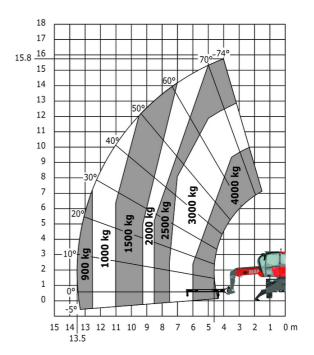
Machine on lowered stabilisers with forks Metric



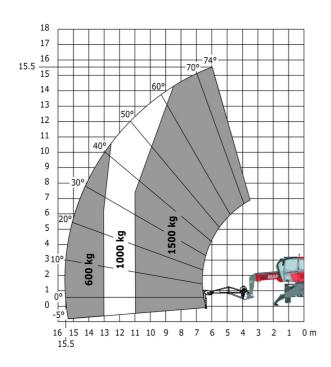
Machine on lowered stabilisers with winch 5000 kg Metric

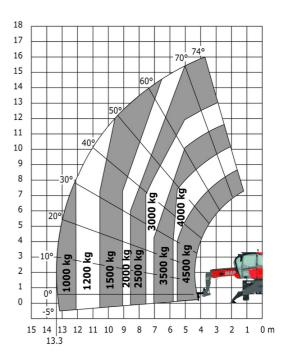
Machine on lowered stabilisers with 4000 kg jib (Metric)



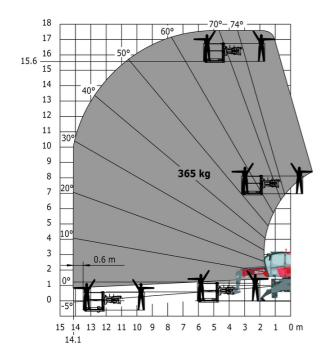


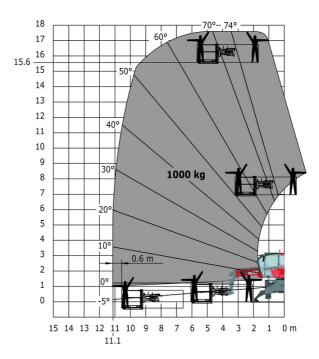
Machine on lowered stabilisers with 1500 kg jib with winch Machine on lowered stabilisers with hook 5000 kg (Metric) (Metric)





Machine on lowered stabilisers with 365 kg platform Metric Machine on lowered stabilisers with 1000 kg platform Metric









Head Office

B.P. 249 - 430 rue de l'Aubinière 44150 Ancenis Cedex - France Tel: +33 (0)2 40 09 10 11 - Fax: +33 (0)2 40 09 10 97 www.manitou.com



This publication provides a description of the configuration versions and options for Manitou products, which may differ for equipment. The equipment presented in this brochure may be part of a series, as an option, or it may not be available, depending on the versions. Manitou reserves the right, at any time and without notice, to amend the specifications described and represented. The specifications provided do not bind the manufacturer. For more details, please contact your Manitou agent. This is not a contractually binding document. The presentation of the products is not contractually binding. List of specifications non-exhaustive. The logos as well as the visual identity of the company are owned by Manitou and cannot be used without authorisation. All rights reserved. The photos and diagrams contained in this brochure are only provided for consultation and information purposes.

MANITOU BF SA - Limited company with board of directors - Share capital: 39,668,399 euros - 857 802 508 RCS Nantes