Technical sheet:

MRT-X 1645

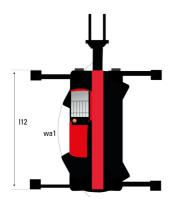
VISION

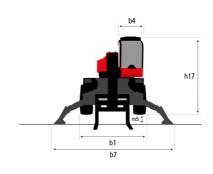


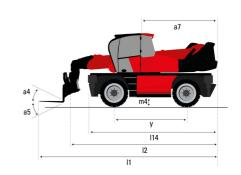


	Created on August 20, 2025 at 2:16 PM UT	
	Metric	
	4500 kg	
	15.80 m	
	13.50 m	
l1	7.58 m	
12	6.38 m	
	2.42 m	
	3.04 m	
	0.96 m	
	0.37 m	
	2.43 m	
	12 °	
	105 °	
uo	400 °	
	13305 kg	
1/e/s	1200 mm x 125 mm x 50 mm	
17 67 3	1200 Hilli X 123 Hilli X 30 Hilli	
	405/70-20	
	2 / 2	
	2 wheel steer, 4 wheel steer, Crab mode	
	Z Wileel Steel, 4 Wileel Steel, Clab Hode	
	Wing Type	
	Wing Type	
	Stabs Commands Individual or Simultaneous	
	Deutz	
	Stage IIIA	
	TCD 3.6 L4	
	116 Hp / 85 kW	
	460 Nm @ 1600 rpm	
	4 - 3620 cm³	
	Water cooled	
	2 x 12 V	
	120 Ah	
	(EN)850 A	
	Hydrostatic	
	2 / 2	
	40 km/h	
	9700 daN	
	Automatic negative parking brake	
	Oil-immersed multi-discs braking on front & rea axles	
	dxics	
	46.60 % / 50.90 %	
	40.00 % / 50.90 %	
	Variable displacement nump	
	Variable displacement pump 116 l/min	
	275 bar	
	44.1	
	11	
	130	
	68 dB	
	106 dB	
	< 2.50 m/s ²	
	2/2	
	2 Joysticks Cabin ROPS - FOPS level 2	
	11 12 b1 h17 b4 m4 y a4 a5	

MRT-X 1645 - Dimensional drawing





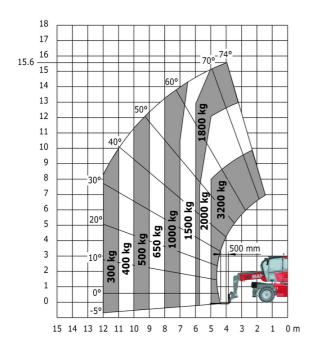


ther data
ength of frame
/heelbase
round clearance
ounterweight offset (turret at 90°)
ilt-up angle
ilt-down angle
verall length at stabilisers
xternal turning radius (over tyres)
verall width with stabilisers extended
verall height
round clearance under front tires on stabilizers

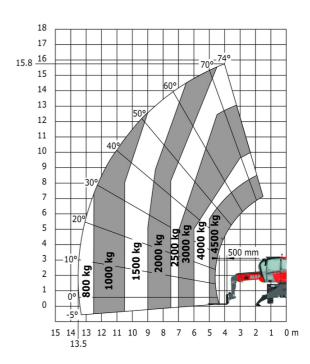
	Metric
l14	4.67 m
у	2.43 m
m4	0.37 m
a7	2.50 m
a4	12 °
a5	105 °
l12	4.41 m
Wa1	3.92 m
b7	4.01 m
h17	3.04 m
m5	0.18 m

MRT-X 1645 - Load chart

Machine on tires with forks Metric

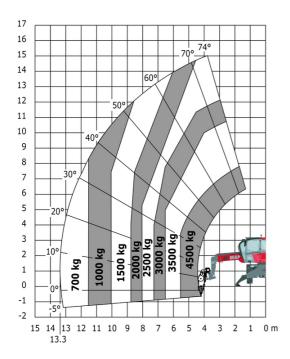


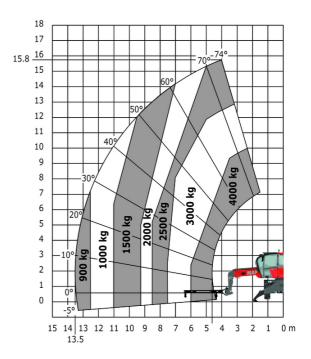
Machine on lowered stabilisers with forks Metric



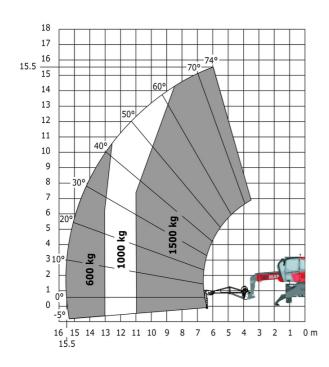
Machine on lowered stabilisers with winch 5000 kg Metric

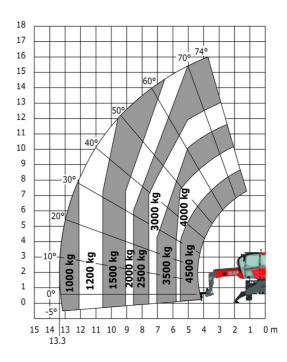
Machine on lowered stabilisers with 4000 kg jib (Metric)



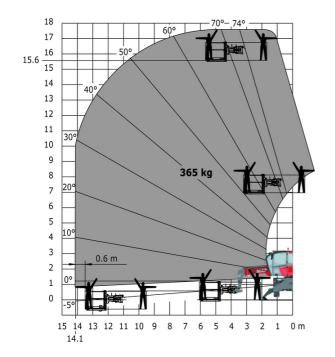


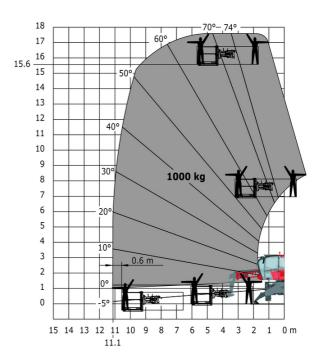
Machine on lowered stabilisers with 1500 kg jib with winch Machine on lowered stabilisers with hook 5000 kg (Metric) (Metric)





Machine on lowered stabilisers with 365 kg platform Metric Machine on lowered stabilisers with 1000 kg platform Metric









Head Office

B.P. 249 - 430 rue de l'Aubinière 44150 Ancenis Cedex - France Tel: +33 (0)2 40 09 10 11 - Fax: +33 (0)2 40 09 10 97 www.manitou.com



This publication provides a description of the configuration versions and options for Manitou products, which may differ for equipment. The equipment presented in this brochure may be part of a series, as an option, or it may not be available, depending on the versions. Manitou reserves the right, at any time and without notice, to amend the specifications described and represented. The specifications provided do not bind the manufacturer. For more details, please contact your Manitou agent. This is not a contractually binding document. The presentation of the products is not contractually binding. List of specifications non-exhaustive. The logos as well as the visual identity of the company are owned by Manitou and cannot be used without authorisation. All rights reserved. The photos and diagrams contained in this brochure are only provided for consultation and information purposes.

MANITOU BF SA - Limited company with board of directors - Share capital: 39,668,399 euros - 857 802 508 RCS Nantes